BOSNIA AND HERZEGOVINA AGENCY FOR STATISTICS OF BOSNIA AND HERZEGOVINA



FIRST RELEASE





You are required to specify a data source when allowed in your product or application.

YEAR XIV SARAJEVO, 29/12/2023 **NUMBER 3**

TRANSPORT

Road transport 3rd quarter 2023

In the road transport of goods in the third quarter of 2023, the number of kilometres covered by vehicles is lower by 0.1%, compared to the third quarter of the previous year. The volume of transported goods are lower by 3.9%, while achieved tonne -kilometres are decreased by 1.8%.

In the road transport of passengers the vehicle kilometres that are covered shows an increase by 1.7%, while the number of transported passengers are higher by 4.6% compared to the third quarter of the previous year. Achieved passenger kilometres are increased by 7.8% compared to the same quarter of the previous year.

In the third quarter of 2023 the number of total kilometres covered in urban-suburban transport are increased by 12.3% compared to the same quarter of the previous year, while the number of passengers transported was higher by 8.3%.

Graph 1: Goods transported in road transport, 000t

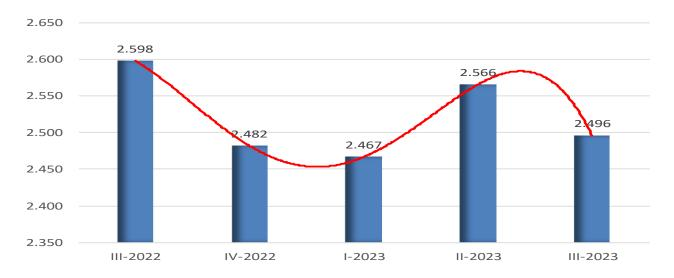


Table 1: Transport of goods

Transport volume indicators	III quarter 2022	I - III quarter 2022	II quarter 2023	III quarter 2023	I - III quarter 2023
Vehicle-kilometres covered,000 Tonnes of goods transported,	157320	467723	157864	157087	469396
000t	2598	7552	2566	2496	7529
Tonne-kilometres, 000	1162794	3428743	1176358	1142435	3434405

Indices by transport indicators	<u>III 2023</u> II 2023	<u>III 2023</u> III 2022	<u>I - III 2023</u> I - III 2022
Vehicle-kilometres covered	99,5	99,9	100,4
Tonnes of goods transported	97,3	96,1	99,7
Tonne- kilometres	97,1	98,2	100,2

Table 2: Transport of passengers

Transport volume indicators	III quarter 2022	I - III quarter 2022	II quarter 2023	III quarter 2023	I - III quarter 2023
Vehicle-kilometres covered,000	18626	52232	17418	18943	52099
Transported passengers, 000	2354	6808	2369	2463	6634
Passenger- kilometres,000	372452	969707	338613	401579	1016404

Indices by transport indicators	<u>III 2023</u> II 2023	<u>III 2023</u> III 2022	<u>I - III 2023</u> I - III 2022
Vehicle-kilometres covered	108,8	101,7	99,7
Transported passengers	104,0	104,6	97,4
Passenger- kilometres	118,6	107,8	104,8

Graph 2: Number of passengers carried in road transport, 000

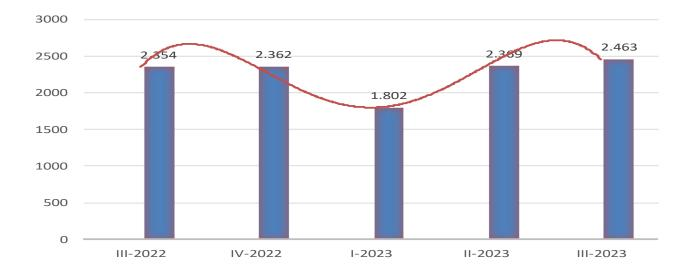
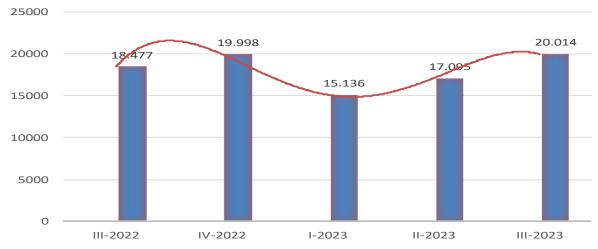


Table 3: Urban-suburban transport¹

Transport volume indicators	III quarter 2022	I - III quarter 2022	II quarter 2023	III quarter 2023	I - III quarter 2023
Vehicle-kilometres covered,000	14684	44132	16980	16487	50320
Transported passengers, 000	18477	61677	17095	20014	52245

Indices by transport indicators	<u>III 2023</u> II 2023	<u>III 2023</u> III 2022	<u>I - III 2023</u> I - III 2022
Vehicle-kilometres covered	97,1	112,3	114,0
Transported passengers	117,1	108,3	84,7

Graph 3: Number of passengers carried in urban-suburban transport, 000



¹ The Canton of Sarajevo applies a new methodology for recording transported passengers in trolleybus transport, which is the reason that the number of transported passengers in urban-suburban transport has decreased.

NOTES OF METHODOLOGY

Data on road transport were obtained by processing monthly and quarterly statistical data from surveys conducted by the Statistical Offices at the level of entities. The reporting units for these surveys are enterprises and other business subjects engaged in domestic and international transport of passengers and goods.

DEFINITIONS

Considered as transport is movement of passengers or cargo from one place (loading place) to another place (unloading place) and representing the operation of transport enterprises.

Domestic transport implies transport of passenger between places of loading and unloading within the borders of the country.

International transport implies transport of passengers between the place of loading in our country and the place of unloading abroad, or the other way round.

Transport of passengers include transported passengers into domestic and international transport.

Passenger kilometre is a unit of measure which refers to transport of one passenger at the distance of one kilometre.

Goods are any goods transported by road transport means.

Goods transport is given in tons and ton kilometres, and it is the sum of all kilometres realized in domestic and international transport.

Tonne kilometre is a unit of measure which refers to transport of one tone of goods at the distance of one kilometre.

Urban transport of passengers refers to the work of economic entities engaged in transport of passengers in urban and suburban settlements. Data on urban/suburban transport is represented by the indicators of kilometres covered and passenger transported.

STATISTICAL SIGNS

- No occurrence of event
- ... Data not available
- Corrected data

ABBREVIATIONS USED

km kilometer

pkm passenger kilometer

t tonne

tkm tonne-kilometre

Published by the Agency for Statistics of the Bosnia and Herzegovina, 71000 Sarajevo, Zelenih beretki 26

Phone: +387 (33) 911 911 | Telefax: +387 (33) 220 622 E-mail: bhas@bhas.gov.ba | Web site: www.bhas.gov.ba

Responsible persons:

Alen Bajramović, Head of Department for Services Statistics Vesna Ćužić, Director

Prepared by: Emina Mehanović



