02854

# INDUSTRIAL PRODUCTION Bosnia and Herzegovina PRODCOM results 2020

Bosnia and Herzegovina



Sarajevo, 2021



## INDUSTRIAL PRODUCTION IN BOSNIA AND HERZEGOVINA PRODCOM results 2020



Bosnia and Herzegovina



Sarajevo, 2021

Publishes:	Agency for Statistic of Bosnia and Herzegovina Zelenih beretki 26, 71000 Sarajevo Bosnia and Herzegovina Phone: +387 33 91 19 11; Fax: +387 33 22 06 22 E-mail: bhas@bhas.gov.ba Web URL: www.bhas.gov.ba
Personaly responsible:	Vesna Ćužić, Director
Data prepared by:	Fahir Kanlić, Belma Mesihović, Radomir Mutabdžija and Tanja Miovčić
Proofreading:	International Cooperation and European Integration Department
Cover design:	Lejla Rakić Bekić
DTP, pre-press:	Larisa Hasanbegović

#### CONTENT

FOREWORD	5
INTRODUCTION	7
ABBREVIATIONS AND SIGNS	8
MEASUREMENT UNITS	9
METHODOLOGICAL EXPLANATIONS	11
ORGANIZATION OF THE SURVEY	11
CONCEPTS AND DEFINITIONS	11
Industry	11
Statistical units	12
Products	12
Production	13
Data	14
DATA COLLECTION – REPORTING	
DATA PUBLISHING	15
IMPORTANT NOTES	16
Classifications and nomenclatures	16
Survey coverage	16
TABLE PRESENTATION OF RESULTS	17
Table 1. Industrial production and sale/delivery of industrial products in Bosnia and Herzegovina in 2020	19
Table 2. Value of industrial production sold/delivered in BiH in 2020 according to production type, activity and entities	
(in thousands of KM)	159
GRAPHICAL PRESENTATION OF RESULTS	161
Graph 1. Value of industrial products sold/delivered in 2020, by production type and sections of activities	163
Graph 2. Structure of value of sale/delivery of industrial products in 2020, by production type and activity	163
Graph 3. Value of sale/delivery of industrial products in 2020, by production type and entities	164
Graph 4. Structure of value of sale/delivery of industrial products in 2020, by production type and entities	164

#### FOREWORD

Bulletin on industrial production is a publication of the Agency for Statistics of Bosnia and Herzegovina that contains a comprehensive overview of official statistical data on industrial production by products in Bosnia and Herzegovina.

According to the Statistical Law of Bosnia and Herzegovina (Official Gazette of Bosnia and Herzegovina, No. 26/04 and 42/04) Agency for Statistics of Bosnia and Herzegovina is in charge of the production and publishing of aggregated official statistics for Bosnia and Herzegovina, in accordance with the internationally accepted methodology, using data submitted by the entity statistical institutes and by the Branch Office of the Agency for Statistics of Bosnia and Herzegovina in Brčko District.

Data on regular annual industrial production in Bosnia and Herzegovina were collected uniformly for the first time for the year 2003, and the results were published in the beginning of 2005. From that point onward annual results on industrial production are collected, processed and published on regular basis.

Regular annual collection and processing of data on industrial production in Bosnia and Herzegovina are based on use of unique Nomenclature of Industrial Products in Bosnia and Herzegovina, which is regularly updated with relevant regulations and nomenclatures of European Union, and also on unique methodological approach. Up to 2009, data on industrial production in Bosnia and Herzegovina were collected by using Nomenclature of Industrial Products of BiH (based on relevant EU standards: Classification of Economic Activities NACE Rev1.1 and PRODCOM list from 2005).

Within the common international and European operation on revision of the economic classifications of activities and products, a quite significant revision of EU classifications and nomenclatures was done. Since 2008, all EU Member States are obliged to implement the Classification of Activities NACE Rev 2<sup>1</sup>, Classification of Products by Activity CPA ver 2.1 and relevant PRODCOM list in SBS, PRODCOM and STS statistics. EU PRODCOM list 2008<sup>2</sup> is the first revised list of industrial products based on the revised system of economic classifications. Updated CPA ver. 2.1 2015 or KPPD BiH 2016 has been implemented in Bosnia and Herzegovina in 2016.

In line with the changes in EU classifications and nomenclatures, Bosnia and Herzegovina introduced the corresponding revised classifications and nomenclatures: Classification of Activities of Bosnia and Herzegovina 2010 - KD BiH 2010 (Official Gazette of BiH No. 47/10) Classification of products by activities of Bosnia and Herzegovina 2016 – KPPD BiH 2016<sup>3</sup> and Nomenclature of Industrial Products – NIP BiH 2010 (Official Gazette of BiH No. 12/11 and 41/11), which is fully compliant with PRODCOM list 2010<sup>4</sup>. As the EU PRODCOM list is the subject of regular annual adjusting, this publication is prepared by using NIP BiH/PRODCOM 2019 nomenclature (NIP BiH 2010 updated by EU PRODCOM list for 2019) and annex on the list of product related to protective face masks and disinfection liquids due to COVID-19 pandemic).

Since 2011, Agency for Statistics of BiH regularly delivers the data on industrial production by products at the state level to EUROSTAT.

We hereby express our gratitude to the Institute for Statistics of the Federation of Bosnia and Herzegovina and the Institute for Statistics of Republika Srpska and Branch Office Brcko of the Agency for Statistics of Bosnia and Herzegovina who timely provided complete and quality data for the preparation of this publication.

#### Vesna Ćužić, Director

<sup>1</sup> NACE is an acronym derived from the French title for EU classification of economic activities: "Nomenclature statistique des Activités économiques dans la Communauté Européenne". NACE Rev. 2 is a valid vision of EU classification of economic activities, it was established by Regulation EC No. 1893/2006, on December 20<sup>th</sup>, 2006, and it has been applied in the EU since January 1<sup>st</sup>, 2008

<sup>2</sup> Commission Regulation (EC) No 36/2009, since July 11th, 2008.

<sup>3</sup> http://bhas.gov.ba/data/Publikacije/Bilteni/2020/SBR\_00\_2016\_TB\_0\_BS.pdf

<sup>4</sup> Commission Regulation (EU) No 163/2010, since February 9<sup>th</sup>, 2010

#### INTRODUCTION

Data on annual industrial production in Bosnia and Herzegovina were published for the first time in the beginning of 2005, covering the production on own account of the year 2003. From that point onward, the results of the annual survey on industry have been included in the publishing plan of the Agency for Statistics of Bosnia and Herzegovina.

Starting with annual data for 2005, in addition to the data on the regular industrial production (production on own account) the data on production under contract have also been published on the regular basis.

The annual survey on industry in Bosnia and Herzegovina IND - 21 (serving as basis for data presented in this publication) is oriented to the collection and processing of data on industrial production at the level of product, while data collection, processing and publishing related to the structure of production, following the standard EU requirements (SBS Regulation<sup>1</sup>), is conducted separately, annually, as structural survey.

The annual survey on industry, at the product level, is fully harmonized between all official statistical institutions of Bosnia and Herzegovina, and is largely compliant with international, primarily European, standards and regulations. The following main objectives were set upon annual survey on industry:

- data collection, processing and publishing of annual statistics on industrial production in BiH, covering the territories of both entities (and their administrative units), and territory of Brcko District, according to the list of products specified in Nomenclature of Industrial Products of Bosnia and Herzegovina — (NIP BiH), which is based on EU PRODCOM list and which is regularly adjusted to annual amendments to EU PRODCOM list;
- collection and processing of data necessary to establish harmonized system of weights to be used in compilation of monthly volume indices of industrial production in Bosnia and Herzegovina, in entities and in Brčko District, in accordance with European standards and regulations;
- dissemination of data on industrial production to domestic and international users.

PRODCOM survey is oriented to the product and provides data related to the volume of production, volume and value of sales of industrial production, at the level of a single product, as it is specified in Nomenclature of Industrial Products. The subject of the survey is industrial production in the reporting year at the territory of Bosnia and Herzegovina.

This publication presents in a systematic way the data collected through 2020 annual survey on industry and gives an overview on volume of production, volume and value of sales of industrial products (goods and services) in Bosnia and Herzegovina, which are results of regular production of reporting units (0) and production carried out by the reporting units under contract (1).

Data on industrial production in 2020 are collected using the Nomenclature of Industrial Products of Bosnia and Herzegovina — NIP BiH/PRODCOM 2019 (NIP BiH 2010 originally and harmonized with EU PRODCOM list 2019) and annex on the list of product related to protective face masks and disinfection liquids due to COVID-19 pandemic). NIP BiH 2010 is published in Official Gazette of Bosnia and Herzegovina no. 12/11 and 41/11. Since 2010, NIP BiH 2010 is obligatory standard for annual statistical surveys in industry, but starting with 2013, it is implemented as obligatory standard for all statistical surveys in the field of industry and for all statistical surveys that require collection, processing and presentation of results, based on industrial products. Direct comparison of PRODCOM data for 2010-2020 with already published data from previous years cannot be done on the product level without prior work on regrouping the historical data according to the new Nomenclature of Industrial Products. Special correspondence and tables and conversion coefficients for the old and new nomenclature have to be used for the purpose of product data regrouping and comparison between two nomenclatures.

<sup>1</sup> Structural Business Statistics Regulations. i.e. SBS-R (EU Council Regulations No 295/2008, 250/2009, 251/2009 and 275/2010)

#### **ABBREVIATIONS**

BiH	Bosnia and Herzegovina
FBiH	Federation of Bosnia and Herzegovina
RS	Republika Srpska
BD	Brčko District
BHAS	Agency for Statistic of Bosnia and Herzegovina
FZS	Federal Institute of Statistics of Federation of BiH (FIS)
RZSRS	Republika Srpska Institute of Statistics (RSIS)
EBD	Statistical Office of Brčko District (Branch Office of BHAS)
ECSC	European Coal and Steel Community
n.e.c.	not elsewhere classified

#### SIGNS

- = no occurrence of event
- ••• = data not available
- = value not zero, but less than 0,5 of the unit employed
- ø = average

INDUSTRIAL PRODUCTION IN BOSNIA AND HERZEGOVINA PRODCOM results, 2020

#### **MEASUREMENT UNITS**

GT	Gross tonnage
c/k	Carats (1 metric carat = 2.10-4 kg)
ce/el	Number of elements
ct/l	Carrying capacity in tonnes
g	Gram
kg	Kilogram
kg Al₂O₃	Kilogram of aluminium trioxide
kg B₂O₃	Kilogram of boron trioxide
kg BaCO₃	Kilogram of barium carbonate
kg Cl	Kilogram of chlorine
kg F	Kilogram of fluorine
kg HCl	Kilogram of hydrogen chloride
kg H₂O₂	Kilogram of hydrogen peroxide
kg KOH	Kilogram of potassium hydroxide (caustic potash)
kg K₂O	Kilogram of potassium oxide
kg K2CO₄	Kilogram of potassium carbonate
kg N	Kilogram of nitrogen
kg NaOH	Kilogram of sodium hydroxide (caustic soda)
kg Na₂CO₃	Kilogram of sodium carbonate
kg Na₂S₂O₅	Kilogram of sodium pyrosulphate
kg PbO	Kilogram of lead oxide
kg P₂O₅	Kilogram of phosphorus pentoxide (phosphoric anhydride)
kg S	Kilogram of sulphur
kg SO₂	Kilogram of sulphur dioxide
kg SiO₂	Kilogram of silicon dioxide
kg TiO₂	Kilogram of titanium dioxide
kg act. subst.	Kilogram of substance activated
kg 90% sdt	Kilogram of substance 90% dry
kg HF	Kilogram of hydrogen fluoride
km	Kilometre
kW	Kilowatt
MWh	Megawatt hours
I	Litre
l alc 100%	Litre pure (100%) alcohol
m	Metre
m²	Square metre
m³	Cubic metre
ра	Number of pairs
p/st	Number of items
TJ	Terajoule (gross calorific value)
CGT	Compensated Gross Tonne
ef. hrs	Effective hours
t	Tonne
1000 m <sup>3</sup>	Thousands of m <sup>3</sup>

### **METHODOLOGICAL EXPLANATIONS**

#### **ORGANIZATION OF THE SURVEY**

Agency for Statistics of Bosnia and Herzegovina (BHAS), Institute for Statistics of the Federation of BiH (FIS) together with its cantonal offices, Institute for Statistics of Republika Srpska (RSIS) together with its regional offices and Branch Office of the Agency for Statistics of Bosnia and Herzegovina - Brcko District (EBD) participates in the implementation of annual survey on industry.

Since 2011, BHAS, FIS and RSIS harmonized the methodology of annual survey on industry, i.e. jointly agreed upon the contents and the form of questionnaire and prepared instructions for filling it up. They also created correspondence tables between old and new nomenclatures of industrial products and conversion coefficients for use in historical data regrouping (based on information and contacts with observation units and based on expert's estimates).

As a standard practice, BHAS, FIS, RSIS and EBD are in charge of maintenance and updating the Statistical business register, which serves as basis in defining the coverage of statistical units for PRODCOM survey.

FIS, RSIS and EBD determined the scope of statistical units for the survey, organized the whole field work i.e. they printed and distributed questionnaires and all accompanying documents necessary for survey to be carried out and data collected, processed and published. All major ambiguities and difficulties which occurred in the methodology were resolved in direct contact with reporting units.

IT applications for data entry, control and processing were developed in both entity statistical institutes, reflecting the objectives of the annual survey on industry and structure and contents of the defined questionnaire. BHAS made the agreement with FIS and RSIS on the deadlines, contents, type and form of data to be transmitted for further processing, and developed IT application for taking over, aggregation and compilation of PRODCOM results for the level of Bosnia and Herzegovina. FIS, RSIS and EBD collected the completed questionnaires and performed all activities related to data entry, analysis and control. After appropriate checks and controls, the collected data were submitted to BHAS in the required form. BHAS aggregated and conducted analysis of data collected by FIS, RSIS and EBD and prepared and published PRODCOM results for Bosnia and Herzegovina.

## CONCEPTS AND DEFINITIONS INDUSTRY

The term industry, as it is used in annual survey on industry IND-21, refers to the three sections of the classification of activities KD BiH 2010 (EU NACE Rev.2), in line with the requirements of the EU PRODCOM Council Regulations:

- B MINING AND QUARRYING
- C MANUFACTURING
- D ELECTRICITY, GAS, STEAM AND CONDITIONING SUPPLY
- E WATER SUPPLY; SEWERAGE, WASTE MANAGEMENT AND REMEDIATION ACTIVITIES is defined additionally for national purposes.

Definition of industry is the same as the definition used by EU statistics. However, certain products that were excluded from EU PRODCOM list (following the changes in EU statistical standards) are still included in NIP BiH 2010, due to their importance for BiH economy and because no other specific survey exists in BiH to enable collecting of such data. Example for that is division 38 in the section E according to KD BiH 2010. In such a way, it is possible to collect necessary data and adequately follow changes in production and structure of total industrial production in Bosnia and Herzegovina.

Concepts and definitions of all basic terms used in annual PRODCOM survey on industry (such as principal, secondary and supporting activity, statistical units, product, goods, services, regular production i.e. production on own account, production under contract i.e. outsourcing, etc.) are taken from the introduction to NACE Rev 2, from EU Regulation on the statistical units for the observation and analysis of the production system in EU<sup>1</sup>, from introduction to ISIC Rev. 4<sup>2</sup> and from introduction to PRODCOM list 2010.

<sup>1</sup> Council Regulation (EEC) No 696/93 on the statistical units for observation and analysing within European Community

<sup>2</sup> ISIC Rev. 4 - International Standard Industrial Classification

Those definitions and concepts are harmonized with methodological frame of SNA 93/SNA 2008 and ESA 95/ESA 2010<sup>1</sup>.

#### STATISTICAL UNITS

Statistical units in business statistics are autonomous institutions and parts thereof that are contributing in performing an economic activity. They are undertaking economic transactions of goods and services by utilizing their own labour force (manpower) for producing goods and services that could be sold, given to other parties without any compensation, or use for further processing and production. The important attribute of statistical unit is its autonomy in making financial obligations and its right to be owner of tangible and intangible assets.

**Observation units** are those statistical units that statistics is compiled for, with the aim of monitoring their features. The basic limitation set upon statistical observation unit is its autonomy in regard to financing and production process.

This results in two types of observation units:

1. Units that are completely autonomous in regard to financing and production process (enterprise) and

2. Units which are autonomous only in regard to production process (enterprise units).

Autonomy in decision-making means that such enterprise units are keeping administrative records on all basic characteristics of the process.

**Reporting units** are those statistical units that are required to provide data. They could be observation units that are subject of interest, but also they could be completely different units. Reporting units of the annual survey on industry are legal units i.e. enterprises that are, in the Register of business subjects, classified in the sections B, C, D and E (industry in wider sense), as well as enterprises not classified in industry sections, but have their business parts performing industrial activities. Observation units are enterprises and enterprise units that are engaged in industrial activities. Results of the industrial activity are goods and services, i.e. products as they are defined in Nomenclature of Industrial Products.

**Enterprise** is the smallest combination of legal units that makes an organizational unit producing goods or services, and which has a certain degree of autonomy in decision-making, especially for the allocation of its current resources. An enterprise carries out one or more activities at one or more locations.

**Local unit** is an enterprise or part thereof (e. g. a workshop, factory, warehouse, office, mine or depot) situated in a geographically identified place. At or from this place, economic activity is carried out for which — save for certain exceptions — one or more persons work (even if only part time) for one and the same enterprise.

Activity of statistical unit is determined at the class level of Classification of Activities KD BiH 2010 (four-digit code).

#### PRODUCTS

**Product** — is the outcome of some industrial activity, which is defined in the nomenclature of industrial products. It is a generic term for goods and services, i.e. goods which have physical characteristics as well as services.

**Goods** — are physical objects for which a market demand exists, over which ownership rights can be established and whose ownership can be transferred from one legal unit to another by engaging in transactions on markets. They are in demand because they may be used to satisfy the needs or wants of households or the community or to produce other goods or services. The production and exchange of goods are quite separate activities. Some goods may never be exchanged while others can be bought and sold numerous times. The separation of the production of goods from its subsequent sale or resale is an economically significant characteristic of goods that is not shared by services.

<sup>1</sup> UN System of National Accounts 1993 - SNA 93 and SNA 2008 and European System of Accounts 1995 - ESA 95 (EU Council Regulation No 2223/96), harmonized with SNA 93, and proposal ESA 2010 harmonized with SNA 2008

**Commodity** — is a transportable good that may be exchanged. It may be product from production line, a unique item (artwork) or the material medium for providing services (software diskette). This is the concept used for customs classifications.

**Semi-finished products** — are products that have undergone the phase of processing but require further processing before they are ready for use. They may be sold to other manufacturers for further processing, and one of the typical examples includes rough metal castings sold for finishing elsewhere.

**Finished product** — is each product that has undergone some level of processing during production and reached such a degree of transformation or treatment that it is assigned specific code and description listed in the nomenclature of industrial products. Such definition of finished product also covers all finishing works related to the specific products, such as cleaning, packing, quality testing, sorting etc. Damaged products (waste) are not to be considered as finished products.

**Intermediate product** — is a product that reached level of processing that it became specified in nomenclature of industrial product produced by enterprise or one of its parts. Such product is used in the same enterprise or other part of the enterprise for further processing in order to become new product (or to be assembled in such a way to create new product), as defined in nomenclature of industrial products. These products are separately presented in the survey as products consumed for further processing in the same enterprise/local unit. Goods and product purchased from third parties to be resold in the same shape as purchased, as well as products used for investment in fixed assets of the enterprise or parts of the enterprise are not considered as intermediate products.

**Unfinished Product** — is a product that has not reached required phase in processing or treatment as it is specified in NIP BiH 2010, so it is not subject of the survey.

**Services** — are not separate entities i.e. outputs over which ownership rights can be established. They cannot be traded (they can be exchanged) separately from their production. Services are heterogeneous outputs produced by order and typically consist of changes in the conditions of the consuming units realized by the activities of producers at the demand of the consumers. By the time their production is completed they must be provided to the consumers. Providing of services must be restricted to activities that are capable of being carried out in one unit for the benefit of another.

#### PRODUCTION

**Production** is an activity resulting in a product. The term is used with reference to the whole range of economic activities. In the domain of industry, production is the process resulting in industrial products, as defined in Nomenclature of Industrial Products, referring to goods and services.

Production is the procedure that transforms raw materials, semi-finished products and other similar inputs for which it is typical, after the process is over, that they are changed by form and features i.e. they result in a new product. Industrial statistics uses more precise terms in defining production: **regular production, service production** of industrial products (**production under contract**), **total production, industrial services** (treatment, repairs and maintenance etc.), depending on the main characteristics of the activity which is done and depending on ownership of raw materials and other inputs of the process, and also depending on behalf of whom the production or services are performed.

**Regular** - **own production** This production is accomplished by the observation unit (enterprise/local unit) utilizing purchased or its own raw materials. The observation unit is the owner of a finished product and sells its own products in the market and reports all volume and value data on production. It should be emphasized that industrial services included in NIP BiH 2010 as special products (treatment on own account, repairs and maintenance) are defined in the same way as all other industrial products.

#### Production, processing under contract - (Outsourcing)

**Outsourcing** is contractual agreement according to which the Principal requires the Contractor to carry out specific tasks that are in the domain of Principal activity, such as parts of a production process or even the full production process. The principal and the contractor cannot be enterprise and local units within the same

enterprise, i.e. production under contract between different plants belonging to the same enterprises is not possible. Sometimes, the term "production under contract" is used as well.

Contractor, based on contract agreement with Principal, produces or processes specific product.

Outsourcing is a very important concept that should be properly used in determining the scope of industrial statistics and carrying out industrial surveys. It is the most frequent case and represents essentially a boundary between manufacturing and wholesaling.

**Principal** is the unit that enters into a contractual relationship with another unit (Contractor) for that other unit to carry out specific tasks, such as parts of a production process or even the full production process.

**Contractor** is the unit that carries out specific tasks, such as parts of a production process or even the full production process, on a contractual relationship with a Principal. The term sub-contractor is also used.

#### DATA

Annual PRODCOM survey on industrial production (PRODCOM survey) collects data on total production completed, internal consumption (production spent for further processing in the same enterprise), stocks and sales of individual products, as defined in Nomenclature of Industrial Products NIP BiH 2010, updated by the current PRODCOM list 2019 and annex on the list of product related to protective face masks and disinfection liquids due to COVID-19 pandemic). In such a way, for some specific product, data on production are presented as the source side and data on internal consumption, sales and final stocks as expenditure side in the balance of available quantities. Data are collected for two different types of production:

- Own production
- Production under contract (outsourcing).

EU PRODCOM regulation defines four types of PRODCOM results (**T**, **S**, **I** and **V**) that should be produced (in accordance with valid PRODCOM list) in order to enable international comparability:

**Total Production** — **T** is the actual quantity of the certain product, defined by the Nomenclature of Industrial Products, produced during the reference year in the observation unit, irrespective of whether sold to the third parties in the country or abroad (exports), put into stock of finished products (for sale) or used for further processing (intermediate products), or combined. Total production should be reported by volume i.e. as physical quantity expressed in specified measuring unit, whether the products are:

- processed into another product,
- fitted into another product,
- put in stock.

This also includes those products that are incorporated by the enterprise into the manufacture of other product. In addition, production by value and volume should be reported for total production.

**Production Sold** — **S** covers the quantity and total value of products no matter when they were produced and which are sold (invoiced) during the reporting period. Production sold should be reported by value and volume (quantity) expressed in specified measuring unit. Value of Production Sold is calculated on the basis of the exworks selling price and quantity sold during the reporting period. Value of Production Sold always includes packaging costs, even if they are charged separately. However, the following are not included:

- turnover tax and consumer tax charged from consumer,
- separately charged and invoiced costs,
- discounts granted to customers.

**Industrial services** — I cover treatment, repairs and maintenance, and assembly work (mounting, installation and assembling) that is done by observation unit (enterprise/local unit) and invoiced separately. Industrial services (service is "the product") should be reported separately for each specific type of service by the value of the service, i.e. the provision paid for it (in this case, industrial service is the "PRODCOM product" listed in NIP BiH 2010).

**Total production in volume** — **V** refers to physical products (goods) and shows the actual quantity of the single product produced during the reference year in the observation unit, expressed in specified measuring unit. Sold production is not reported.

Data collected though survey in BiH enables compilation of each above-mentioned types of results. The Agency for Statistics of B&H publishes PRODCOM data for BiH at the product level for the following variables: production quantity, sold/delivered quantity and Production value sold / fee paid (in 000 KM) while PRODCOM data for BiH are submitted to Eurostat according to the prescribed types of production (T, S, I and V).

**Production under contract i.e. "outsourcing"** (production of goods and provision of industrial services based on contract) is very important type of industrial production that occurs rather frequently in BiH and this is the reason why it is given special attention in annual survey on industry by presenting it in this publication separately from regular production (production on own account).

Data on production under contract are reported by enterprise/local unit that carries out this type of production (it is the observation unit), in particular the following data: volume of production and provision paid for production service (amount paid by principal for the service). Principal (if resident of BiH) is reporting on volume and value of sold production.

**Unit Value of the Sold Products** — represents an average value of each product, not a real average price of the product. This is not data that is collected directly, but the value obtained by dividing the sold value of the product (sum of data from all production units) by the total volume of the product expressed in KM.

#### **DATA COLLECTION – REPORTING**

According to the requirements of EU PRODCOM Regulation, a reporting unit gives, for the production on own account, all information asked in questionnaire. When production under contract is reported, there are two types of reporting units: Contractor and Principal.

- **Contractor** should report on production (that it is really doing) giving information only on production volume and on the provision received from Principal for production service. Contractor should not report on sales.
- **Principal** (only the one that is resident of Bosnia and Herzegovina) should report only on sales giving information on volume and value of production sold and not on volume of production. Principal that is not resident of Bosnia and Herzegovina is not covered by this survey and consequently no data could be collected from such unit.

#### **DATA PUBLISHING**

For the level of Bosnia and Herzegovina, the results are selected for publishing data on volume of industrial production and its effect on the market (sale by volume and value), each of the results is presented separately i.e. production on own account and production under contract. The production sold comprises also sales of the stocks done during the reporting period. Also, the following sum of data on own production and data on production under contract are selected for publishing:

- Volume of production on own account and volume of production under contract (data given by Contractor),
- **Value of sold** production on own account and value of provision paid for production under contract (data provided by Contractor). This sum is very appropriate variable to compare with available data on total turnover.

#### IMPORTANT NOTES CLASSIFICATIONS AND NOMENCLATURES

For the purpose of presenting the results on annual industrial production in Bosnia and Herzegovina, the activity headings and codes are taken from the Classification of Activities - KD BiH 2010, the subcategory headings and codes are taken from the Classification of Products by Activity - KPPD BiH 2016 (CPA ver. 2.1 from 2015) and the product headings and codes are taken from the Nomenclature of Industrial Products NIP BiH 2010, updated with EU PRODCOM List 2019 (NIP BiH/PRODCOM 2019)

Classification of Activities KD BiH 2010, which is fully harmonized with NACE Rev. 2., (Law on KD BiH 2010, Official Gazette of Bosnia and Herzegovina, No. 100/08 and 32/10, as well as Decision on KD BiH, Official Gazette of Bosnia and Herzegovina, No. 47/10) is in official use in BiH since 01.01.2011.

Nomenclature of Industrial Products — NIP BiH 2010, was officially published in the Official Gazette of BiH, No. 12/11 and 41/11. Since 2010, NIP BiH 2010 has been obligatory standard for annual statistical surveys in industry, with obligation of updating with EU PRODCOM list each year. For the reference year 2019, PRODCOM results are collected and processed by using NIP BiH/PRODCOM 2019 nomenclature and annex on the list of product related to protective face masks and disinfection liquids due to COVID-19 pandemic).

NIP BiH/PRODCOM 2019 comprises some products that belong to the activity classification sections and divisions that are not included in the original EU PRODCOM list 2019, as follows:

- Division 05 "Mining of coal and lignite" and
- Division 06 "Extraction of crude petroleum and natural gas" within the Section B "Mining and quarrying"
- Division 19 "Manufacture of coke and refined petroleum products" within the Section C "Manufacturing" (excluding subcategory 19.10.30)
- Division 35 "Electricity, gas, steam and air conditioning supply" within the Section D "Electricity, gas, steam and air conditioning supply"
- Division 36 "Water collection, treatment and supply" within the Section E "Water supply; sewerage, waste management and remediation activities"
- Division 38 "Waste collection, treatment and disposal activities; materials recovery" within the Section E
   "Water supply; sewerage, waste management and remediation activities"

#### **SURVEY COVERAGE**

It was agreed that for BiH the aforementioned criteria will be implemented through harmonized coverage of enterprises in the entities and BD in such a way that the population of interest will include all the enterprises and their parts having a number of employees  $\geq$  10 and additionally those enterprises and their parts with annual turnover  $\geq$  500.000 KM. Framework for selection of enterprises included in the study was prepared on the basis of data of the Statistical business register.

# TABLE PRESENTATION OF RESULTS

#### Table 1. Industrial production and sold/ delivery of industrial products in Bosnia and Herzegovina in 2020

		1				in 000 KM
Code	Product and activity	Type of production	Measuring unit	Production quantity	Sold/delivered quantity	Production value sold / fee paid
В	MINING AND QUARRYING					
05	Coal and lignite					
05.2	Lignite					
05.20	Lignite					
05.20.1	Lignite					
05.20.10	Lignite					
05.20.10.01	Brown coal	0	t	6 412 762	4 405 773	325 224
05.20.10.02	Lignite coal	0	t	6 952 968	2 179 646	109 279
07	Metal ores					
07.1	Iron ores					
07.10	Iron ores					
07.10.1	Iron ores					
07.10.10	Iron ores					
07.10.10.10	Iron ores and concentrates. Non-agglomerated (excluding roasted iron pyrites)	0	kg	1 427 410 000	1 450 278 000	60 130
07.2	Non-ferrous metal ores					
07.29	Other non-ferrous metal ores	and concent	rates			
07.29.1	Other non-ferrous metal ores	and concent	rates			
07.29.13	Aluminium ores and concentr	ates				
07.29.13.00	Aluminium ores and concentrates	0+1	kg	619 748 000	619 985 000	40 924
07.29.13.00	Aluminium ores and concentrates	0	kg	474 507 000	478 744 000	31 183
07.29.13.00	Aluminium ores and concentrates	1	kg	145 241 000	141 241 000	9 741
07.29.15	Lead, zinc and tin ores and co	ncentrates				
07.29.15.10	Lead ores and concentrates	0	kg	8 157 000	8 325 000	19 092
07.29.15.20	Zinc ores and concentrates	0	kg	13 176 000	24 250 000	23 406
08	Other mining and quarrying p	products				
08.1	Stone, sand and clay					
08.11	Ornamental and building stor	ne, limestone	e, gypsum, cł	nalk and slate		
08.11.1	Ornamental or building stone					
08.11.11	Marble and other calcareous o	ornamental o	or building st	one		

 $^{\rm D}$  Volume sold for regular production | Volume delivered for production under contract  $^{\rm 2}$  Sold value for regular production | Value of provision paid for production under contract

**PRODCOM results, 2020** 

Code	Product and activity	Type of	Measuring	Production	Sold/delivered	Production value
		production	unit	quantity	quantity	sold / fee paid
08.11.11.36	Marble and travertine merely cut into rectangular or square blocks or slabs	0	kg	1 817 000	1 815 100	968
08.11.11.50	Ecaussine and other calcareous monumental or building stone of an apparent specific gravity >= 2,5	0	kg	272 759 000	146 065 000	2 669
08.11.12	Granite, sandstone and other	ornamental	or building s	tone		
08.11.12.33	Granite, crude or roughly trimmed	0	kg	4 554 000	4 569 000	1 085
08.11.12.50	Sandstone	0	kg	30 939 000	30 939 000	308
08.11.2	Limestone and gypsum					
08.11.20	Limestone and gypsum					
08.11.20.30	Gypsum and anhydrite	0	kg	140 994 000	140 994 000	2 100
08.11.20.50	Limestone flux, limestone and other calcareous stone used for the manufacture of lime or cement (excluding crushed limestone aggregate and calcareous dimension stone)	0	kg	2 895 173 690	2 937 729 180	22 555
08.11.3	Chalk and uncalcined dolomit	e				
08.11.30	Chalk and uncalcined dolomit	e				
08.11.30.10	Chalk	0	kg	18 677 500	6 382 900	158
08.11.30.30	Dolomite, crude, roughly trimmed or merely cut into rectangular or square blocks or slabs (excluding calcined or sintered dolomite, agglomerated dolomite and broken or crushed dolomite for concrete aggregates, road metalling or railway or other ballast)	0	kg	25 550 000	9 835 000	60
08.11.4	Slate					
08.11.40	Slate					
08.11.40.00	Slate, crude, roughly trimmed or merely cut into rectangular or square blocks or slabs	0	kg	8 271 800	8 271 800	73
08.12	Gravel, sand, clays and kaolin					
08.12.1	Gravel and sand					
08.12.11	Natural sands					
08.12.11.50	Silica sands (quartz sands or industrial sands)	0	kg	119 197 570	118 011 115	2 461
08.12.11.90	Sands such as clayey sands; kaolinic sands; feldspathic sands (excluding silica sands, metal bearing sands)	0	kg	994 529 273	946 564 463	7 040

 $^{\rm 1)}$  Volume sold for regular production | Volume delivered for production under contract  $^{\rm 2)}$  Sold value for regular production | Value of provision paid for production under contract

Type of production: 0 - Regular production | 1 - Production under contract

**PRODCOM results, 2020** 

ontinued		T	N	Ducdast		in 000 KN
Code	Product and activity	Type of production	Measuring unit	Production quantity	Sold/delivered quantity	Production value sold / fee paid
08.12.12	Granules, chippings and powd	er; pebbles,	, gravel			
08.12.12.10	Gravel and pebbles of a kind used for concrete aggregates, for road metalling or for railway or other ballast; shingle and flint	0+1	kg	1 413 247 611	1 375 968 442	9 861
08.12.12.10	Gravel and pebbles of a kind used for concrete aggregates, for road metalling or for railway or other ballast; shingle and flint	0	kg	1 381 472 611	1 345 834 442	9 705
08.12.12.10	Gravel and pebbles of a kind used for concrete aggregates, for road metalling or for railway or other ballast; shingle and flint	1	kg	31 775 000	30 134 000	156
08.12.12.35	Limestone, dolomite and other calcareous stone, broken or crushed	0	kg	479 498 114	383 472 114	3 768
08.12.12.40	Other broken or crushed stone, of a kind commonly used for concrete aggregates, for road metalling or for railway or other ballast (excluding pebbles, gravel, shingle, flint, limestone, dolomite and other calcareous stone)	0+1	kg	5 490 264 240	5 305 755 770	48 884
08.12.12.40	Other broken or crushed stone, of a kind commonly used for concrete aggregates, for road metalling or for railway or other ballast (excluding pebbles, gravel, shingle, flint, limestone, dolomite and other calcareous stone)	0	kg	5 112 443 240	4 927 934 770	46 933
08.12.12.40	Other broken or crushed stone, of a kind commonly used for concrete aggregates, for road metalling or for railway or other ballast (excluding pebbles, gravel, shingle, flint, limestone, dolomite and other calcareous stone)	1	kg	377 821 000	377 821 000	1 951
08.12.13	Mixtures of slag and similar in shingle and flint for constructi		te products,	whether or not i	incorporating pel	obles, gravel,
08.12.13.00	Mixtures of slag and similar industrial waste products, whether or not incorporating pebbles, gravel, shingle and flint for construction use	0	kg	152 396 000	107 562 600	1 035
08.12.2	Clays and kaolin					
08.12.21	Kaolin and other kaolinic clays	;				
08.12.21.40	Kaolin, not calcined	0+1	kg	108 174 300	101 383 300	400
08.12.21.40	Kaolin, not calcined	0	kg	25 281 000	18 490 000	203

 $^{\rm D}$  Volume sold for regular production | Volume delivered for production under contract  $^{\rm 2}$  Sold value for regular production | Value of provision paid for production under contract

**PRODCOM results, 2020** 

Code	Product and activity	Type of production	Measuring unit	Production quantity	Sold/delivered quantity	Production value sold / fee paid					
08.12.21.40	Kaolin, not calcined	1	kg	82 893 300	82 893 300	197					
08.12.21.60	Kaolinitic clays (ball and plastic clays)	0	kg	8 078 000	7 812 000	186					
08.12.22	Other clays, andalusite, kyanite and sillimanite; mullite; chamotte or dinas earths										
08.12.22.10	Bentonite 0+1 kg 69 183 000 79 647 000 1 04										
08.12.22.10	Bentonite	0	kg	13 036 000	23 500 000	823					
08.12.22.10	Bentonite	1	kg	56 147 000	56 147 000	225					
08.9	Mining and quarrying produc	ts n.e.c.	II								
08.93	Salt and pure sodium chloride	; sea water									
08.93.1	Salt and pure sodium chloride	; sea water									
08.93.10	Salt and pure sodium chloride	; sea water									
08.93.10.00	Salt (including denatured salt but excluding salt suitable for human consumption) and pure sodium chloride, whether or not in aqueous solution or containing added anti-caking or free-flowing agents	0	kg	947 838 000	948 347 650	14 657					
08.99	Other mining and quarrying p	roducts n.e.	с.								
08.99.1	Bitumen and asphalt, natural;	asphaltites	and asphalti	c rock							
08.99.10	Bitumen and asphalt, natural;	asphaltites	and asphalti	c rock							
08.99.10.00	Natural bitumen and natural asphalt; asphaltites and asphaltic rocks	0	kg	51 319 400	51 319 400	4 886					
08.99.2	Precious and semi-precious st pumice stone; emery; natural										
08.99.29	Other minerals										
08.99.29.00	Other minerals	0	kg	652 000	0	0					
c	MANUFACTURED PRODUCTS										
10	Food products										
10.1	Preserved meat and meat pro	ducts									
10.11	Processed and preserved mea	t									
10.11.1	Meat of bovine animals, swine	, sheep, goa	ts, horses an	d other equines	, fresh or chilled						
10.11.11	Meat of bovine animals, fresh	or chilled									
10.11.11.40	Fresh or chilled carcases, half- carcases and quarters with bone in, of beef and veal	0	kg	5 248 811	5 182 018	44 041					
10.11.11.90	Fresh or chilled cuts, of beef and veal	0	kg	16 289 653	14 888 627	119 578					
10.11.12	Meat of swine, fresh or chilled										

 $^{\rm 1)}$  Volume sold for regular production | Volume delivered for production under contract  $^{\rm 2)}$  Sold value for regular production | Value of provision paid for production under contract

**PRODCOM results, 2020** 

Code	Product and activity	Type of	Measuring	Production	Sold/delivered	<b>Production value</b>
Code	Product and activity	production	unit	quantity	quantity	sold / fee paid
10.11.12.30	Fresh or chilled carcases and half-carcases, of pig meat (including fresh meat packed with salt as a temporary preservative)	0+1	kg	3 581 810	3 193 417	28 769
10.11.12.30	Fresh or chilled carcases and half-carcases, of pig meat (including fresh meat packed with salt as a temporary preservative)	0	kg	3 427 930	3 039 537	26 822
10.11.12.30	Fresh or chilled carcases and half-carcases, of pig meat (including fresh meat packed with salt as a temporary preservative)	1	kg	153 880	153 880	1 947
10.11.12.50	Fresh or chilled hams, shoulders and cuts thereof with bone in, of pig meat (including fresh meat packed with salt as a temporary preservative)	0	kg	5 258 076	4 450 467	25 988
10.11.12.90	Fresh or chilled pig meat (including fresh meat packed with salt as a temporary preservative; excluding carcases and half-carcases, hams, shoulders and cuts thereof with bone in)	0	kg	77 181	77 181	656
10.11.13	Meat of sheep, fresh or chilled					
10.11.13.00	Fresh or chilled carcases, half- carcases and cuts, of lamb or sheep	0	kg	727 414	724 303	9 369
10.11.2	Edible offal of bovine animals,	, swine, shee	ep, goats, hor	ses and other ea	quines, fresh or cl	nilled
10.11.20	Edible offal of bovine animals	, swine, shee	p, goats, hor	ses and other ea	quines, fresh or ch	nilled
10.11.20.00	Edible offal of bovine animals, swine, sheep, goats, horses and other equines, fresh or chilled	0	kg	232 906	57 219	308
10.11.4	Pulled wool and raw hides and	l skins of bo	vine or equir	ne animals, shee	p and goats	
10.11.42	Whole raw hides and skins of l	povine or eq	uine animals	5		
10.11.42.00	Raw hides and skins of bovine or equine animals, whole (except those linked to HS 4101 90)	0	p/st	205 053	205 577	13 517
10.11.43	Other raw hides and skins of b	ovine or equ	uine animals			
	Other raw hides and skins of bovine and equine animals	0	kg	263 940	262 242	876
10.11.43.00						
10.11.43.00 10.11.44	Raw hides and skins of sheep	or lambs				
	Raw hides and skins of sheep of Skins of sheep or lambs	or lambs 0	p/st	137 930	137 412	360
10.11.44		0	•	137 930	137 412	360

 $^{\rm D}$  Volume sold for regular production | Volume delivered for production under contract  $^{\rm 2}$  Sold value for regular production | Value of provision paid for production under contract

**PRODCOM results, 2020** 

Code	Product and activity	Type of production	Measuring unit	Production quantity	Sold/delivered quantity	Production value sold / fee paid
	Pig fat free of lean meat;	production	unit	quantity	quantity	sold / lee paid
10.11.50.40	fresh; chilled; frozen; salted; in brine or smoked (excluding rendered)	0	kg	576 190	208 053	1 165
10.11.50.60	Lard and other pig fat; rendered	0	kg	103 069	102 998	242
10.11.50.70	Fats of bovine animals; sheep or goats; raw or rendered	0	kg	58 248	34 627	121
10.11.6	Raw offal, inedible					
10.11.60	Raw offal, inedible					
10.11.60.90	Animal disposal, unfit for human consumption (excluding fish, guts, bladders and stomachs)	0	kg	388 910	388 910	5 553
10.12	Processed and preserved poul	try meat				
10.12.1	Meat of poultry, fresh or chille	d				
10.12.10	Meat of poultry, fresh or chille	d				
10.12.10.10	Fresh or chilled whole chickens	0+1	kg	5 338 290	5 505 621	17 811
10.12.10.10	Fresh or chilled whole chickens	0	kg	4 181 824	4 180 283	15 056
10.12.10.10	Fresh or chilled whole chickens	1	kg	1 156 466	1 325 338	2 755
10.12.10.50	Fresh or chilled cuts of chicken	0	kg	25 107 675	25 663 947	113 533
10.12.10.60	Fresh or chilled cuts of turkey	0	kg	64 666	64 666	632
10.12.2	Meat of poultry, frozen					
10.12.20	Meat of poultry, frozen					
10.12.20.13	Frozen whole chickens	0	kg	204 819	204 819	512
10.12.20.53	Frozen cuts of chicken	0	kg	481 750	459 100	2 241
10.12.4	Edible offal of poultry					
10.12.40	Edible offal of poultry					
10.12.40.00	Edible offal of poultry	0	kg	1 220 133	1 235 566	3 053
10.13	Meat and poultry meat produc	cts				
10.13.1	Preserves and preparations of	meat, meat	offal or bloo	d		
10.13.11	Swine meat, cuts, salted, dried	l or smoked	(bacon and h	iam)		
10.13.11.20	Hams, shoulders and cuts thereof with bone in, of swine, salted, in brine, dried or smoked	0	kg	902 739	938 617	5 715
10.13.11.50	Bellies and cuts thereof of swine, salted, in brine, dried or smoked	0	kg	665 564	647 528	5 370
10.13.11.80	Pig meat salted, in brine, dried or smoked (including bacon, 3/4 sides/middles, fore- ends, loins and cuts thereof; excluding hams, shoulders and cuts thereof with bone in, bellies and cuts thereof)	0	kg	147 061	150 903	1 417

 $^{\rm 1)}$  Volume sold for regular production | Volume delivered for production under contract  $^{\rm 2)}$  Sold value for regular production | Value of provision paid for production under contract

**PRODCOM results, 2020** 

Code	Product and activity	Type of	Measuring	Production	Sold/delivered	Production value			
10 12 12		production	unit	quantity	quantity	sold / fee paid			
10.13.12	Bovine meat, salted, dried or s	токеа							
10.13.12.00	Beef and veal salted, in brine, dried or smoked	0	kg	2 039 948	1 999 227	32 844			
10.13.13	Other meat and edible meat offal, salted, in brine, dried or smoked (excluding swine and bovine meat); edible flours and meals of meat or meat offal								
10.13.13.00	Meat salted, in brine, dried or smoked; edible flours and meals of meat or meat offal (excluding pig meat, beef and veal salted, in brine, dried or smoked)	0	kg	330 742	326 031	1 996			
10.13.14	Sausages and similar products	s of meat, of	fal or blood						
10.13.14.30	Liver sausages and similar products and food preparations based thereon (excluding prepared meals and dishes)	0	kg	6 337 496	6 196 683	33 359			
10.13.14.60	Sausages and similar products of meat, offal or blood and food preparations based thereon (excluding liver sausages and prepared meals and dishes)	0+1	kg	23 895 078	24 015 668	118 667			
10.13.14.60	Sausages and similar products of meat, offal or blood and food preparations based thereon (excluding liver sausages and prepared meals and dishes)	0	kg	22 969 728	23 090 318	117 616			
10.13.14.60	Sausages and similar products of meat, offal or blood and food preparations based thereon (excluding liver sausages and prepared meals and dishes)	1	kg	925 350	925 350	1 051			
10.13.15	Other prepared and preserved	l meat, mea	t offal or bloc	bd					
10.13.15.15	Prepared or preserved liver of other animals (excluding sausages and prepared meals and dishes)	0	kg	180 108	161 237	1 537			
10.13.15.35	Other prepared or preserved poultry meat (excluding sausages, preparations of liver and prepared meals and dishes)	0	kg	11 521 154	11 187 442	91 752			
10.13.15.45	Prepared or preserved meat of swine: hams and cuts thereof (excluding prepared meals and dishes)	1	kg	221 527	221 527	264			
10.13.15.65	Prepared or preserved meat, offal and mixtures of domestic swine, including mixtures, containing < 40 % meat or offal of any kind and fats of any kind (excluding sausages and similar products, homogenised preparations, preparations of liver and prepared meals and dishes)	0	kg	70 210	70 210	491			

 $^{\rm D}$  Volume sold for regular production | Volume delivered for production under contract  $^{\rm 2}$  Sold value for regular production | Value of provision paid for production under contract

**PRODCOM results, 2020** 

Code	Product and activity	Type of production	Measuring unit	Production quantity	Sold/delivered quantity	Production value sold / fee paid
10.13.15.75	Other prepared or preserved meat, offal and mixtures of swine, including mixtures (excluding sausages and similar products, homogenised preparations, preparations of liver and prepared meals and dishes)	0	kg	118 802	124 654	517
10.13.15.85	Prepared or preserved meat or offal of bovine animals (excluding sausages and similar products, homogenised preparations, preparations of liver and prepared meals and dishes)	0	kg	2 882 620	2 842 656	22 392
10.2	Processed and preserved fish,	crustaceans	and mollusc	s		
10.20	Processed and preserved fish,	crustaceans	and mollusc	s		
10.20.1	Fish, fresh, chilled or frozen					
10.20.11	Fish fillets and other fish meat	(whether o	r not minced)	, fresh or chilled	l	
10.20.11.10	Fresh or chilled fish fillets and fish meat (including shark fins), whether or not minced	0	kg	42 842	42 842	571
10.20.13	Fish, frozen					
10.20.13.30	Frozen whole salt water fish	0	kg	176 182	176 182	1 598
10.20.13.60	Frozen whole fresh water fish	0	kg	75 913	75 913	448
10.20.14	Fish fillets, frozen					
10.20.14.00	Frozen fish fillets	0	kg	87 691	87 691	927
10.20.15	Fish meat (whether or not min	ced), frozen	· · · ·			
10.20.15.10	Frozen fish meat, whether or not minced (excluding fillets and surimi)	0	kg	3 355	3 355	37
10.20.2	Fish, otherwise prepared or pr	eserved; cav	viar and cavia	ar substitutes		
10.20.24	Fish, including fillets, smoked					
10.20.24.70	Smoked trout (incl. fillets, excluding heads, tails and maws)	0	kg	5 277	5 277	183
10.20.25	Fish, otherwise prepared or pr	eserved, ex	cept prepare	d fish dishes		
10.20.25.10	Prepared or preserved salmon, whole or in pieces (excluding minced products and prepared meals and dishes)	0	kg	50 884	49 690	811
10.20.25.30	Prepared or preserved sardines, sardinella, brisling and sprats, whole or in pieces (excluding minced products and prepared meals and dishes)	0	kg	456 000	456 000	2 750

 $^{\rm D}$  Volume sold for regular production | Volume delivered for production under contract  $^{\rm 2}$  Sold value for regular production | Value of provision paid for production under contract

Type of production: 0 - Regular production | 1 - Production under contract

PRODCOM results, 2020

	Product and activity	Type of production	Measuring unit	Production quantity	Sold/delivered quantity	Production value sold / fee paid
	Prepared or preserved tuna,	production	unit	quantity	quantity	solu / lee palu
10 20 25 40	skipjack and Atlantic bonito,	0	l. a	576 153	602 170	
10.20.25.40	whole or in pieces (excluding minced products and prepared	0	kg	576 152	602 179	7 774
	meals and dishes)					
	Prepared or preserved					
10.20.25.50	mackerel, whole or in pieces (excluding minced products	0	kg	75 000	64 500	66
	and prepared meals and dishes)					
	Prepared or preserved					
10.20.25.60	anchovies, whole or in pieces	0	kg	109 000	109 000	4 27
	(excluding minced products and prepared meals and dishes)					
10.20.3	Crustaceans, molluscs, seawee		aquatic inve	rtebrates, frozei	n, prepared or pre	eserved
10.20.31	Crustaceans frozen, dried, salt				·· · ·	
	Crustaceans frozen, dried,					
10.20.31.00	salted or in brine	0	kg	62 439	62 439	609
10.20.32	Molluscs, frozen, dried, salted	or in brine				
	Molluscs (scallops, mussels,					
10.20.32.50	cuttle fish, squid and octopus), frozen, dried, salted or in brine	0	kg	77 473	77 473	86
10.20.34			wartabratas		horwigo proporo	
10.20.34	Crustaceans, molluscs and oth	ier aquatic ir	ivertebrates	and seaweed, of	nerwise prepared	a or preserved
	Crustaceans, molluscs and other aquatic invertebrates and					
10.20.34.00	seaweed, otherwise prepared	0	kg	540 415	540 415	8 40
	or preserved					
10.3	Processed and preserved fruit	and vegetal	oles			
10.31	Processed and preserved pota	itoes				
10.31.1	Processed and preserved pota	itoes				
	Potatoes prepared or preserve	ed				
10.31.14						
10.31.14	Potatoes prepared or					
	preserved, including crisps					
	preserved, including crisps (excluding frozen, dried, by	0	kg	1 781 140	1 798 472	25 583
	preserved, including crisps	0	kg	1 781 140	1 798 472	25 583
10.31.14.60	preserved, including crisps (excluding frozen, dried, by vinegar or acetic acid, in the	0	kg	1 781 140	1 798 472	25 583
10.31.14 10.31.14.60 10.32 10.32.1	preserved, including crisps (excluding frozen, dried, by vinegar or acetic acid, in the form of flour, meal or flakes)	0	kg	1 781 140	1 798 472	25 583
10.31.14.60 10.32 10.32.1	preserved, including crisps (excluding frozen, dried, by vinegar or acetic acid, in the form of flour, meal or flakes) Fruit and vegetable juices	0	kg	1 781 140	1 798 472	25 583
10.31.14.60 10.32 10.32.1 10.32.11	preserved, including crisps (excluding frozen, dried, by vinegar or acetic acid, in the form of flour, meal or flakes) Fruit and vegetable juices Fruit and vegetable juices	0	kg	1 781 140	1 798 472	
10.31.14.60 10.32 10.32.1 10.32.11 10.32.11.00	preserved, including crisps (excluding frozen, dried, by vinegar or acetic acid, in the form of flour, meal or flakes) Fruit and vegetable juices Fruit and vegetable juices Tomato juice					
10.31.14.60 10.32 10.32.1 10.32.11 10.32.11.00 10.32.12	preserved, including crisps (excluding frozen, dried, by vinegar or acetic acid, in the form of flour, meal or flakes) Fruit and vegetable juices Fruit and vegetable juices Tomato juice Orange juice	0		312 769	151 359	219
10.31.14.60 10.32 10.32.1 10.32.11 10.32.11.00 10.32.12	preserved, including crisps (excluding frozen, dried, by vinegar or acetic acid, in the form of flour, meal or flakes) Fruit and vegetable juices Fruit and vegetable juices Tomato juice Tomato juice Orange juice Frozen unconcentrated orange juice					219
10.31.14.60 <b>10.32</b>	preserved, including crisps (excluding frozen, dried, by vinegar or acetic acid, in the form of flour, meal or flakes) Fruit and vegetable juices Fruit and vegetable juices Tomato juice Tomato juice Orange juice Frozen unconcentrated orange juice Unconcentrated orange juice	0		312 769	151 359	25 583
10.31.14.60 10.32 10.32.1 10.32.11 10.32.11.00 10.32.12 10.32.12.10	preserved, including crisps (excluding frozen, dried, by vinegar or acetic acid, in the form of flour, meal or flakes) Fruit and vegetable juices Fruit and vegetable juices Tomato juice Tomato juice Orange juice Frozen unconcentrated orange juice	0		312 769	151 359	219

 $^{\rm 0}$  Volume sold for regular production | Volume delivered for production under contract  $^{\rm 2}$  Sold value for regular production | Value of provision paid for production under contract

**Type of production: 0** - Regular production | **1** - Production under contract

**PRODCOM results, 2020** 

Code	Product and activity	Type of production	Measuring unit	Production quantity	Sold/delivered quantity	Production value sold / fee paid		
10.32.14.00	Pineapple juice	0	I	33 328	38 240	269		
10.32.16	Apple juice							
10.32.16.00	Apple juice	0+1	I	329 101	410 008	1 169		
10.32.16.00	Apple juice	0	I	264 831	345 738	1 117		
10.32.16.00	Apple juice	1	I	64 270	64 270	51		
10.32.17	Mixtures of fruit and vegetable juices							
10.32.17.00	Mixtures of fruit and vegetable juices	0	I	29 244 712	29 982 530	27 015		
10.32.19	Other fruit and vegetable juic	es						
10.32.19.20	Unconcentrated juice of any single fruit or vegetable, not fermented and not containing added spirit (excluding orange, grapefruit, pineapple, tomato, grape and apple juices)	0	I	498 314	612 306	1 797		
10.32.19.30	Other fruit and vegetable juices n.e.c.	0+1	I	2 851 693	2 898 559	2 800		
10.32.19.30	Other fruit and vegetable juices n.e.c.	0	I	2 805 940	2 854 948	2 756		
10.32.19.30	Other fruit and vegetable juices n.e.c.	1	I	45 753	43 611	44		
10.39	Other processed and preserve	d fruit and v	egetables					
10.39.1	Processed and preserved vege	etables, exclu	iding potato	es				
10.39.11	Vegetables, frozen							
10.39.11.00	Frozen vegetables and mixtures of vegetables, uncooked or cooked by steaming or boiling in water (excluding potatoes)	0	kg	250 136	172 508	518		
10.39.12	Vegetables provisionally pres	erved						
10.39.12.00	Vegetables provisionally preserved by sulphur dioxide gas, in brine, in sulphur water or in other preservative solutions, but unsuitable in that state for immediate consumption	0	kg	126 739	0	0		
10.39.13	Dried vegetables							
10.39.13.50	Dried mushrooms and truffles, whole, cut, sliced, broken or in powder, but not further prepared	0	kg	238 167	227 155	14 797		
10.39.16	Peas, preserved otherwise tha	n by vinegar	or acetic aci	id, except prepar	ed vegetable disl	hes		
10.39.16.00	Peas, preserved otherwise than by vinegar or acetic acid, except prepared vegetable dishes	0	kg	84 966	5 966	14		
10.39.17	Other vegetables (except potatoes), preserved otherwise than by vinegar or acetic acid, except prepared vegetable dishes							

 $^{\rm 1)}$  Volume sold for regular production | Volume delivered for production under contract  $^{\rm 2)}$  Sold value for regular production | Value of provision paid for production under contract

in 000 KM continued Production Sold/delivered Production value Type of Measuring Code **Product and activity** production unit quantity quantity sold / fee paid Preserved tomatoes, whole or in pieces (excluding prepared 606 10.39.17.10 vegetable dishes and tomatoes 0 242 366 202 000 kg preserved by vinegar or acetic acid) Unconcentrated tomato puree 10.39.17.21 0 0 0 0 kg and paste Concentrated tomato puree 10.39.17.25 0 kg 60 372 27 345 123 and paste Prepared or preserved mushrooms and truffles (excluding prepared vegetable 10.39.17.30 dishes and mushrooms 0 392 029 271 034 2 2 0 9 kg and truffles dried, frozen or preserved by vinegar or acetic acid) Preserved sauerkraut (excluding prepared vegetable 10.39.17.50 dishes and sauerkraut dried, 0 85 070 101 765 157 kg frozen or preserved by vinegar or acetic acid) Vegetables and mixtures of vegetables, n.e.c. (excluding 10.39.17.90 prepared vegetable dishes and 0 1 986 968 3 754 kq 1 893 542 frozen vegetables and mixtures of vegetables) Vegetables (except potatoes), fruit, nuts and other edible parts of plants, prepared or preserved by vinegar 10.39.18 or acetic acid Vegetables (excluding potatoes), fruit, nuts and other 10.39.18.00 edible parts of plants, prepared 0 kg 5 999 382 4888129 11 440 or preserved by vinegar or acetic acid 10.39.2 Processed and preserved fruit and nuts 10.39.21 Fruit and nuts, uncooked or cooked, frozen Frozen fruit and nuts uncooked 10.39.21.00 or cooked by steaming or 0+1 kg 8 626 003 7 853 792 17717 boiling in water Frozen fruit and nuts uncooked 10.39.21.00 or cooked by steaming or 0 8 152 773 7 380 562 kg 17 528 boiling in water Frozen fruit and nuts uncooked 10.39.21.00 473 230 473 230 or cooked by steaming or 1 kg 189 boiling in water 10.39.22 Jams, fruit jellies and fruit or nut puree and pastes Citrus fruit jams, marmalades, jellies, purees or pastes, being 10.39.22.30 409 916 308 948 0 kg 1976 cooked preparations (excluding homogenised preparations) Jams, marmalades, fruit jellies, fruit or nut purees and pastes, 10.39.22.90 being cooked preparations 0 2 506 316 2 842 787 9 163 kq (excluding of citrus fruit, homogenised preparations)

<sup>1)</sup> Volume sold for regular production | Volume delivered for production under contract <sup>2)</sup> Sold value for regular production | Value of provision paid for production under contract Type of production:

0 - Regular production | 1 - Production under contract

#### INDUSTRIAL PRODUCTION IN BOSNIA AND HERZEGOVINA PRODCOM results, 2020

continued in 000 KM Sold/delivered **Production value** Production Type of Measuring Code **Product and activity** production quantity sold / fee paid unit quantity 10.39.23 Nuts, groundnuts, roasted, salted or otherwise prepared Prepared or preserved groundnuts (including peanut 10.39.23.30 butter; excluding by vinegar or 0 kg 561 226 569 091 3 1 3 7 acetic acid, frozen, purees and pastes) Prepared or preserved nuts (other than groundnuts); and other seeds and mixtures 10.39.23.90 0 436 558 431 854 2 2 0 5 kg (excluding by vinegar or acetic acid, frozen, purees and pastes, preserved by sugar) 10.39.29 Other prepared, dried or preserved fruits and nuts Dried fruit (excluding grapes); 10.39.29.30 mixtures of dried nuts and/or 0 215 630 196 231 kg 1 0 0 4 dried fruits Fruit, prepared or preserved, 10.39.29.50 0 202 kg 36 560 147 n.e.c. (excluding Müsli) 10.4 Vegetable and animal oils and fats 10.41 **Oils and fats** 10.41.2 Vegetable oils, crude 10.41.23 Sunflower-seed oil, crude Crude sunflower-seed and safflower oil and their 10.41.23.00 0 kg 86 701 583 22 970 120 33 294 fractions (excluding chemically modified) 10.41.24 Rape, colza and mustard oil, crude Crude rape, colza or mustard oil and their fractions (excluding 0 10.41.24.10 kg 1 750 533 1 088 222 1 661 chemically modified) 10.41.29 Other vegetable oils, crude Other vegetable oils, crude 10.41.29.10 (excluding chemically modified 0 4 872 747 562 871 1 433 kg oils) 10.41.4 Oil-cake and other solid residues, of vegetable fats or oils; flours and meals of oil seeds or oleaginous fruits Oil-cake and other solid residues, of vegetable fats or oils 10.41.41 Oilcake and other solid residues 10.41.41.30 resulting from the extraction of 0 kg 19 987 866 19 700 480 14 249 soya-bean oil Oilcake and other solid residues 10.41.41.50 resulting from the extraction of 0 kg 40 859 191 40 337 137 15 344 sunflower seed fats or oils Oilcake and other solid residues 10.41.41.70 resulting from the extraction of 0 kg 2 432 360 2 457 860 934 rape or colza seed fats or oils 10.41.5 Refined oils, except residues Soya-bean oil and its fractions, refined but not chemically modified 10.41.51

<sup>1)</sup> Volume sold for regular production | Volume delivered for production under contract <sup>2)</sup> Sold value for regular production | Value of provision paid for production under contract

**PRODCOM results, 2020** 

- · ·		Type of	Measuring	Production	Sold/delivered	Production value		
Code	Product and activity	production		quantity	quantity	sold / fee paid		
10.41.51.00	Refined soya-bean oil and its fractions (excluding chemically modified)	0	kg	6 579 417	2 960 257	4 778		
10.41.54	Sunflower-seed oil and its frac	tions, refine	ed but not ch	emically modifie	d			
10.41.54.00	Refined sunflower-seed and safflower oil and their fractions (excluding chemically modified)	0	kg	72 227 793	56 084 254	95 557		
10.41.56	Rape, colza and mustard oil and their fractions, refined but not chemically modified							
10.41.56.00	Refined rape, colza or mustard oil and their fractions (excluding chemically modified)	0	kg	1 027 541	785 486	1 475		
10.41.59	Other oils and their fractions, vegetable oils (except maize o							
10.41.59.00	Other oils and their fractions, refined but not chemically modified; fixed vegetable fats and other vegetable oils (except maize oil) and their fractions n.e.c. refined but not chemically modified	0	kg	17 119	17 683	240		
10.5	Dairy products	1						
10.51	Dairy and cheese products							
10.51.1	Processed liquid milk and crea	m						
10.51.11	Processed liquid milk							
10.51.11.33	Milk and cream of a fat content by weight of <= 1 %, not concentrated nor containing added sugar or other sweetening matter, in immediate packings of a net content <= 2 l	0	kg	928 957	927 217	847		
10.51.11.42	Milk and cream of a fat content by weight of > 1 % but <= 6 %, not concentrated nor containing added sugar or other sweetening matter, in immediate packings of a net content <= 2 l	0+1	kg	165 873 730	163 359 798	159 513		
10.51.11.42	Milk and cream of a fat content by weight of > 1 % but <= 6 %, not concentrated nor containing added sugar or other sweetening matter, in immediate packings of a net content <= 2 l	0	kg	146 545 805	144 404 947	143 745		
10.51.11.42	Milk and cream of a fat content by weight of > 1 % but <= 6 %, not concentrated nor containing added sugar or other sweetening matter, in immediate packings of a net content <= 2 l	1	kg	19 327 925	18 954 851	15 768		

 $^{\rm D}$  Volume sold for regular production | Volume delivered for production under contract  $^{\rm 2}$  Sold value for regular production | Value of provision paid for production under contract

**PRODCOM results, 2020** 

Code	Product and activity	Type of	Measuring	Production	Sold/delivered	Production value
10 51 10		production	unit	quantity	quantity	sold / fee paid
10.51.12	Milk and cream of > 6% fat, no	ot concentra	lea or sweete	enea		
10.51.12.10	Milk and cream of a fat content by weight of > 6 % but <= 21 %, not concentrated nor containing added sugar or other sweetening matter, in immediate packings of <= 2 l	0+1	kg	14 331 980	14 364 947	27 428
10.51.12.10	Milk and cream of a fat content by weight of > 6 % but <= 21 %, not concentrated nor containing added sugar or other sweetening matter, in immediate packings of <= 2 l	0	kg	13 655 696	13 688 999	26 306
10.51.12.10	Milk and cream of a fat content by weight of > 6 % but <= 21 %, not concentrated nor containing added sugar or other sweetening matter, in immediate packings of <= 2 l	1	kg	676 284	675 948	1 122
10.51.12.20	Milk and cream of a fat content by weight of > 6 % but <= 21 %, not concentrated nor containing added sugar or other sweetening matter, in immediate packings of > 2 l	0	kg	0	0	0
10.51.12.30	Milk and cream of a fat content by weight of > 21 %, not concentrated nor containing added sugar or other sweetening matter, in immediate packings of <= 21	0	kg	526 950	526 896	1 603
10.51.12.40	Milk and cream of a fat content by weight of > 21 %, not concentrated nor containing added sugar or other sweetening matter, in immediate packings of > 2 l	0	kg	3 546 526	3 546 526	11 537
10.51.2	Milk and cream in solid forms					
10.51.21	Skimmed milk and cream pow	der				
10.51.21.30	Skimmed milk powder (milk and cream in solid forms, of a fat content by weight of <= 1,5 %), in immediate packings of <= 2,5 kg	0	kg	37 346	37 346	500
10.51.3	Butter and dairy spreads					
10.51.30	Butter and dairy spreads					
10.51.30.30	Butter of a fat content by weight <= 85 %	0	kg	191 974	149 436	1 591
10.51.30.50	Butter of a fat content by weight > 85 % and other fats and oils derived from milk (excluding dairy spreads of a fat content by weight < 80 %)	0	kg	21 460	21 428	197

 $^{\rm 1)}$  Volume sold for regular production | Volume delivered for production under contract  $^{\rm 2)}$  Sold value for regular production | Value of provision paid for production under contract

Type of production: 0 - Regular production | 1 - Production under contract

**PRODCOM results, 2020** 

Code	Product and activity	Type of	Measuring	Production	Sold/delivered	Production value
	Dairy spreads of a fat content	production	unit	quantity	quantity	sold / fee paid
10.51.30.70	by weight < 80 %	0	kg	1 137 114	1 137 465	8 914
10.51.4	Cheese and curd					
10.51.40	Cheese and curd					
10.51.40.30	Unripened or uncured cheese (fresh cheese) (including whey cheese and curd)	0	kg	6 334 135	6 282 696	27 750
10.51.40.50	Grated, powdered, blue-veined and other non-processed cheese (excluding fresh cheese, whey cheese and curd)	0	kg	1 196 604	1 134 047	12 900
10.51.40.70	Processed cheese (excluding grated or powdered)	0+1	kg	282 775	300 078	2 874
10.51.40.70	Processed cheese (excluding grated or powdered)	0	kg	267 773	267 773	2 570
10.51.40.70	Processed cheese (excluding grated or powdered)	1	kg	15 002	32 305	304
10.51.5	Other dairy products					
10.51.52	Yoghurt and other fermented	or acidified	milk or crean	n		
10.51.52.41	Curdled milk, cream, yogurt and other fermented products	0+1	kg	50 207 595	50 200 748	85 255
10.51.52.41	Curdled milk, cream, yogurt and other fermented products	0	kg	48 446 341	48 431 820	83 592
10.51.52.41	Curdled milk, cream, yogurt and other fermented products	1	kg	1 761 254	1 768 928	1 663
10.51.52.45	Flavoured liquid yoghurt or acidified milk (curdled milk; cream; yoghurt and other fermented products flavoured or containing added fruit; nuts or cocoa)	0	kg	3 504 500	3 504 500	4 906
10.51.55	Whey					
10.51.55.30	Whey and modified whey in powder, granules or other solid forms, whether or not concentrated or containing added sweetening matter	0	kg	12 380	12 380	8
10.51.55.60	Whey and modified whey in liquid or paste forms; whether or not concentrated or containing added sweetening matter	0	kg	723 152	723 152	428
10.51.56	Dairy products n.e.c.					
10.51.56.00	Products consisting of natural milk constituents, n.e.c.	0	kg	426 055	427 864	1 155
10.52	lce cream					
10.52.1	Ice cream and other edible ice					
10.52.10	Ice cream and other edible ice					
10.52.10.00	Ice cream and other edible ice (including sherbet, lollipops) (excluding mixes and bases for ice cream)	0	I	465 090	477 183	1 932

 $^{\rm D}$  Volume sold for regular production | Volume delivered for production under contract  $^{\rm 2}$  Sold value for regular production | Value of provision paid for production under contract

#### INDUSTRIAL PRODUCTION IN BOSNIA AND HERZEGOVINA PRODCOM results, 2020

Code	Product and activity	Type of	Measuring	Production	Sold/delivered	Production value		
		production	unit	quantity	quantity	sold / fee paid		
10.6	Grain mill products, starches and starch products							
10.61	Grain mill products							
10.61.2	Cereal and vegetable flour; mixes thereof							
10.61.21	Wheat or maslin flour							
10.61.21.00	Wheat or meslin flour	0+1	kg	251 955 827	245 207 523	145 216		
10.61.21.00	Wheat or meslin flour	0	kg	251 925 767	245 177 463	145 211		
10.61.21.00	Wheat or meslin flour	1	kg	30 060	30 060	5		
10.61.22	Other cereal flour		I					
10.61.22.00	Cereal flours (excluding wheat or meslin)	0	kg	280 128	269 560	224		
10.61.24	Mixes for preparation of bake	rs' wares						
10.61.24.00	Mixes and doughs for the preparation of bread, cakes, pastry, crispbread, biscuits, waffles, wafers, rusks, toasted bread and similar toasted products and other bakers' wares	0	kg	121 727	130 759	607		
10.61.3	Groats, meal and pellets and c	other cereal g	ırain produc	ts				
10.61.31	Groats and meal of wheat							
10.61.31.33	Groats and meal of durum wheat	0	kg	177 200	172 308	112		
10.61.31.35	Groats and meal of common wheat and spelt	0	kg	635 084	623 754	289		
10.61.32	Cereal groats, meal and pellet	s n.e.c.						
10.61.32.30	Groats and meal of oats, maize, rice, rye, barley and other cereals (excluding wheat)	0	kg	2 726 578	2 728 417	1 054		
10.61.33	Breakfast cereals and other ce	real grain pr	oducts					
10.61.33.33	Rolled, flaked, hulled, pearled, sliced or kibbled cereal grains (excluding rice)	0	kg	110 790	82 873	166		
10.61.33.51	Muesli type preparations based on unroasted cereal flakes	0	kg	0	0	0		
10.61.33.53	Other prepared foods obtained by the swelling or roasting of cereals	0	kg	0	0	0		
10.61.4	Bran, sharps and other residue	es from the w	orking of ce	ereals				
10.61.40	Bran, sharps and other residue	es from the w	orking of ce	ereals				
10.61.40.10	Bran, sharps and other residues from the sifting, milling or other working of maize (corn)	0	kg	810 102	820 772	259		
10.61.40.30	Bran, sharps and other residues from the sifting, milling or other working of rice	0	kg	228 163	288 628	87		

 $^{\rm 1)}$  Volume sold for regular production | Volume delivered for production under contract  $^{\rm 2)}$  Sold value for regular production | Value of provision paid for production under contract

in 000 KM continued Production Sold/delivered Production value Measuring Type of Code **Product and activity** production unit quantity quantity sold / fee paid Bran, sharps and other residues 10.61.40.50 from the sifting, milling or 77 059 410 76 884 300 0+1kg 19835 other working of wheat Bran, sharps and other residues 10.61.40.50 from the sifting, milling or 0 77 052 145 76 877 035 19834 kg other working of wheat Bran, sharps and other residues 10.61.40.50 from the sifting, milling or 1 7 265 7 265 1 kg other working of wheat 10.7 **Bakery and farinaceous products** 10.71 Bread; fresh pastry goods and cakes 10.71.1 Bread, fresh pastry goods and cakes 10.71.11 Fresh bread Fresh bread containing by weight in the dry matter state 10.71.11.00 <= 5 % of sugars and <= 5 %0 kg 40 202 967 38 585 646 72 705 of fat (excluding with added honey; eggs; cheese or fruit) 10.71.12 Fresh pastry goods and cakes Cake and pastry products; 10.71.12.00 other bakers' wares with added 0 kg 11 819 983 11 848 852 54 513 sweetening matter 10.72 Rusks and biscuits; preserved pastry goods and cakes 10.72.1 Rusks and biscuits; preserved pastry goods and cakes 10.72.11 Crispbread, rusks, toasted bread and similar toasted products 10.72.11.30 0 21 1 22 20 970 Crispbread 134 kg Rusks, toasted bread and 10.72.11.50 0 360 133 250 253 752 kg similar toasted products 10.72.12 Gingerbread and the like; sweet biscuits; waffles and wafers 664 460 10.72.12.30 Gingerbread and the like 0 kg 673 468 1 778 Sweet biscuits; waffles and wafers completely or partially 10.72.12.53 coated or covered with 0 17 973 588 17 688 199 63 719 kg chocolate or other preparations containing cocoa Sweet biscuits (including sandwich biscuits; excluding those completely or partially 10.72.12.55 0 3 424 458 3 425 201 6 280 kg coated or covered with chocolate or other preparations containing cocoa) Waffles and wafers with a water content > 10 % by weight of the finished product (excluding 179 869 181 434 464 10.72.12.57 0 kq ice cream cornets, sandwiched waffles, other similar products)

<sup>1)</sup> Volume sold for regular production | Volume delivered for production under contract <sup>2)</sup> Sold value for regular production | Value of provision paid for production under contract Type of production:

0 - Regular production | 1 - Production under contract

**PRODCOM results, 2020** 

Code	Product and activity	Type of	Measuring	Production	Sold/delivered	Production value
couc		production	unit	quantity	quantity	sold / fee paid
10 72 12 50	Waffles and wafers (including salted) (excluding those completely or partially coated	0	le.	120 575	167 700	572
10.72.12.59	or covered with chocolate or other preparations containing cocoa)	0	kg	139 575	167 709	573
10.72.19	Other dry or preserved bakers	'wares				
	Communion wafers, empty					
10.72.19.20	cachets of a kind suitable for pharmaceutical use, sealing wafers, rice paper and similar products	0	kg	5 830	5 830	20
10.72.19.40	Biscuits (excluding those completely or partially coated or covered with chocolate or	0	kg	1 298 729	1 356 163	4 834
	other preparations containing cocoa, sweet biscuits, waffles and wafers)					
10.72.19.50	Savoury or salted extruded or expanded products	0	kg	864 113	864 645	5 270
	Bakers' wares, no added sweetening (including crepes, pancakes, quiche,		_			
10.72.19.90	pizza; excluding sandwiches, crispbread, waffles, wafers, rusks, toasted, savoury or salted extruded/expanded products)	0	kg	2 315 934	2 319 307	8 284
10.73	Macaroni, noodles, couscous a	nd similar f	arinaceous p	roducts	I I	
10.73.1	Macaroni, noodles, couscous a	nd similar f	arinaceous p	roducts		
10.73.11	Macaroni, noodles and similar	farinaceou	s products			
10.73.11.30	Uncooked pasta, containing eggs (excluding stuffed or otherwise prepared)	0	kg	2 593 926	2 674 674	6 717
10.73.11.50	Uncooked pasta (excluding containing eggs, stuffed or otherwise prepared)	0	kg	1 063 441	1 053 172	1 768
10.8	Other food products		I I.			
10.81	Sugar					
10.81.1	Raw or refined cane or beet su	gar: molass	25			
10.81.12	Refined cane or beet sugar and colouring matter			e, in solid form, I	not containing ad	ded flavouring or
10.81.12.30	Refined white cane or beet sugar in solid form	0	kg	76 679 774	79 892 164	69 365
10.81.12.90	Refined cane or beet sugar in a solid form (excluding white sugar)	0	kg	542 219	541 124	1 001
10.81.14	Molasses					
10.04.4.5	Molasses obtained from the extraction or refining of sugar	0	kg	2 087 860	2 087 860	563
10.81.14.50	(excluding cane molasses)					

in 000 KM continued Sold/delivered Production value Measuring Production Type of Code **Product and activity** production quantity sold / fee paid unit quantity 10.82.1 Cocoa paste, whether or not defatted, cocoa butter, fat and oil, cocoa powder 10.82.11 Cocoa paste, whether or not defatted Cocoa paste (excluding 10.82.11.00 containing added sugar or 0 kg 32 361 32 361 125 other sweetening matter) 10.82.12 Cocoa butter, fat and oil 161 718 10.82.12.00 0 126 498 1 1 5 9 Cocoa butter, fat and oil kg Cocoa powder, not containing added sugar or other sweetening matter 10.82.13 Cocoa powder, not containing 10.82.13.00 added sugar or other 0 30 336 30 336 94 kg sweetening matter 10.82.2 **Chocolate and sugar confectionery** 10.82.21 Chocolate and food preparations containing cocoa (except sweetened cocoa powder), in bulk forms Chocolate flavour coating containing 18 % or more by 0 0 0 10.82.21.70 60 921 kg weight of cocoa butter and in packings weighing > 2 kg Chocolate and food preparations containing cocoa (except sweetened cocoa powder), other than in bulk 10.82.22 forms Filled chocolate blocks, slabs or bars consisting of a centre 10.82.22.33 0 1 635 778 9 4 2 4 (including of cream, liqueur or kg 1 792 828 fruit paste; excluding chocolate biscuits) Chocolate blocks, slabs or bars (excluding filled, with added 10.82.22.39 0 0 0 0 kg cereal; fruit or nuts, chocolate biscuits) Chocolates (excluding those 10.82.22.45 containing alcohol, in blocks, 0 11 957 107 kg 11 957 slabs or bars) Filled chocolate confectionery (excluding in blocks, slabs 10.82.22.53 0 33 455 kq 32 391 162 or bars, chocolate biscuits, chocolates) Chocolate confectionerv (excluding filled, in blocks, 10.82.22.55 0 82 351 80 707 kg 737 slabs or bars, chocolate biscuits, chocolates) Chocolate spreads 0 3 272 178 3 280 909 10.82.22.70 kg 14 681 Preparations containing cocoa 10.82.22.80 0 kg 39 117 43 260 267 for making beverages Food products with cocoa (excluding cocoa paste, butter, powder, blocks, slabs, bars, 10.82.22.90 liquid, paste, powder, granular, 0 145 585 145 585 590 kg other bulk form in packings > 2 kg, to make beverages, chocolate spreads)

10.82.23 Sugar confectionery (including white chocolate), not containing cocoa

<sup>1)</sup> Volume sold for regular production | Volume delivered for production under contract

<sup>2)</sup> Sold value for regular production | Value of provision paid for production under contract

**PRODCOM results, 2020** 

Code	Product and activity	Type of production	Measuring unit	Production	Sold/delivered	Production value sold / fee paid		
10.82.23.63	Sugar-coated (panned) goods (including sugar almonds)	0	kg	quantity 271 650	quantity 269 318	943		
10.82.23.65	Gums, fruit jellies and fruit pastes in the form of sugar confectionery (excluding chewing gum)	0	kg	108 129	107 722	358		
10.82.23.90	Sugar confectionery, n.e.c.	0	kg	762 200	754 394	3 126		
10.82.24	Fruit, nuts, fruit-peel and othe	er parts of pl	ants, preserv	ed by sugar				
10.82.24.00	Drained, glace or crystallised fruit, nuts, fruit-peel and other parts of plants	0	kg	1 580	1 520	15		
10.83	Processed tea and coffee	Processed tea and coffee						
10.83.1	Processed tea and coffee							
10.83.11	Coffee, decaffeinated or roast	ed						
10.83.11.50	Roasted coffee, not decaffeinated	0+1	kg	11 674 240	11 689 990	114 188		
10.83.11.50	Roasted coffee, not decaffeinated	0	kg	11 615 907	11 632 954	113 846		
10.83.11.50	Roasted coffee, not decaffeinated	1	kg	58 333	57 036	342		
10.83.12	Coffee substitutes; extracts, essences and concentrates of coffee or coffee substitutes; coffee husks and skins							
10.83.12.10	Coffee substitutes containing coffee	0	kg	104 714	104 714	712		
10.83.12.40	Extracts, essences and concentrates, of coffee, and preparations with a basis of these extracts, essences or concentrates or with a basis of coffee	0	kg	30 297	30 381	358		
10.83.13	Green tea (not fermented), bla content <= 3 kg	ack tea (ferm	ented) and p	oartly fermented	tea, in immediate	e packings of a		
10.83.13.00	Tea in immediate packings of a content <= 3 kg	0	kg	155 419	160 880	5 304		
10.83.14	Extracts, essences, concentrat	es and prepa	arations of te	a or maté				
10.83.14.00	Extracts, essences and concentrates of tea or maté, and preparations with a basis of these extracts, essences or concentrates, or with a basis of tea or maté	0	kg	1 939	1 939	54		
10.84	Condiments and seasonings							
10.84.1	Vinegar; sauces; mixed condin	nents; musta	ard flour or m	neal; prepared m	ustard			
10.84.12	Sauces; mixed condiments and	d mixed seas	sonings; mus	tard flour and m	eal and prepared	mustard		
	Tomato ketchup and other	0	kg	11 065 834	11 258 845	15 699		
10.84.12.30	tomato sauces	0	Ng					

Code	Product and activity	Type of	Measuring	Production	Sold/delivered	<b>Production value</b>			
Code		production	unit	quantity	quantity	sold / fee paid			
	Sauces and preparations therefor, mixed condiments								
	and mixed seasonings								
10.84.12.70	(excluding soya sauce, tomato	0	kg	2 759 667	2 752 890	10 304			
	ketchup, other tomato sauces,								
	mustard flour or meal and prepared mustard)								
10.84.3	Food-grade salt								
10.84.30	Food-grade salt								
10.84.30.00	Salt suitable for human	0	kg	127 846 498	128 040 549	27 330			
10.85	consumption Prepared meals and dishes								
10.85.1	Prepared meals and dishes								
10.85.11	Prepared meals and dishes ba	sed on meat	. meat offal c	or blood					
	Prepared meals and dishes		,						
10.85.11.00	based on meat, meat offal or blood	0	kg	26 313	25 409	114			
10.85.13	Prepared meals and dishes ba	Prepared meals and dishes based on vegetables							
10.85.13.00	Prepared meals and dishes based on vegetables	0	kg	2 836	16 947	68			
10.86	Homogenised food preparations and dietetic food								
10.86.1	Homogenised food preparation	ons and diete	etic food						
10.86.10	Homogenised food preparation	ons and diete	etic food						
	Homogenised composite food								
10.86.10.60	preparations for infant food or dietetic purposes p.r.s. in	0	kg	193 772	117 837	6 535			
	containers <= 250 g								
10.89	Other food products n.e.c.	· · · · · · · · · · · · · · · · · · ·							
10.89.1	Soups, eggs, yeasts and other	food produc	ts; extracts :	and juices of mea	at, fish and aquat	ic invertebrates			
10.89.11	Soups and broths and prepara	ations thereo	of						
10.89.11.00	Soups and broths and preparations therefor	0	kg	203 731	168 235	2 173			
10.89.13	Yeasts (active or inactive); oth	er single-cel	l micro-orga	nisms, dead; pre	pared baking po	wders			
10.89.13.70	Prepared baking powders	0	kg	133 968	128 531	694			
10.89.17	Food supplements for human	consumptio	n						
	Dietary supplements (products								
10.89.17.00	for human consumption intended to provide nutrients)	0	kg	136 391	136 391	1 874			
10.89.19	Miscellaneous food products	n.e.c.							
10.89.19.30	Food preparations of flour, meal, starch, etc.	0	kg	2 212 803	2 168 378	7 02			
	Protein concentrates and								
	flavoured or coloured sugar	0	kg	475 150	486 454	2 586			
10.89.19.35	syrups								

 $^{\rm D}$  Volume sold for regular production | Volume delivered for production under contract  $^{\rm 2}$  Sold value for regular production | Value of provision paid for production under contract

#### INDUSTRIAL PRODUCTION IN BOSNIA AND HERZEGOVINA PRODCOM results, 2020

continued in 000 KM Sold/delivered Production value Measuring Production Type of Code **Product and activity** production unit quantity quantity sold / fee paid 10.9 **Prepared animal feeds** 10.91 Prepared feeds for farm animals 10.91.1 Prepared feeds for farm animals, except lucerne meal and pellets 10.91.10 Prepared feeds for farm animals, except lucerne meal and pellets Premixtures for farm animal 10.91.10.10 0 1 984 720 1 704 884 2888 ka feeds Preparations used for farm 10.91.10.33 animal feeding (excluding 0 36 840 626 36 825 096 24 570 kg premixtures): pigs Preparations used for farm animal feeding (excluding 10.91.10.35 0 59 958 976 46 497 385 24 805 kg premixtures): cattle Preparations used for farm 10.91.10.37 animal feeding (excluding 0 196 579 673 184 858 682 109 688 kg premixtures): poultry Preparations used for farm animal feeding (excluding 10.91.10.39 0 kg 21 567 770 20 849 785 11 323 premixtures): n.e.c. 11 Beverages 11.0 Beverages 11.01 **Distilled alcoholic beverages** 11.01.1 **Distilled alcoholic beverages** 11.01.10 **Distilled alcoholic beverages** Spirits obtained from distilled grape wine or grape marc 11.01.10.20 l alc 100% 68 2 30 81 183 0 625 (important: excluding alcohol duty) Rum and other spirits obtained by distilling fermented sugar-11.01.10.40 l alc 100% 2 088 0 2 1 5 2 30 cane products (important: excluding alcohol duty) Gin and geneva (important: 11.01.10.50 0 l alc 100% 297 275 8 excluding alcohol duty) Vodka of an alcoholic strength by volume of  $\leq 45,4\%$ 11.01.10.63 0 l alc 100% 1 1 7 6 1 302 36 (important: excluding alcohol dutv) Spirits distilled from fruit (excluding liqueurs, gin, 11.01.10.65 8 0 0 9 geneva; grape wine or grape 0+1l alc 100% 630 873 689 112 marc (important: excluding alcohol duty)) Spirits distilled from fruit (excluding liqueurs, gin, geneva; grape wine or grape 11.01.10.65 l alc 100% 630 873 0 688 647 7 995 marc (important: excluding alcohol duty)) Spirits distilled from fruit (excluding liqueurs, gin, 11.01.10.65 geneva; grape wine or grape 1 l alc 100% 0 465 14 marc (important: excluding alcohol duty))

<b></b>		Type of	Measuring	Production	Sold/delivered	Production value		
Code	Product and activity	production	unit	quantity	quantity	sold / fee paid		
11.01.10.80	Spirits, liqueurs and other spirituous beverages (excluding spirits distilled from grape wine, grape marc or fruit/whisky, rum, tafia, gin and geneva, Vodka of an alcoholic strength by volume of <= 45.4%, spirits distilled from fruit) (important: excluding alcohol duty)		l alc 100%	35 809	33 848	1 166		
11.02	Wine from grape							
11.02.1	Wine of fresh grapes; grape m	ust						
11.02.11	Sparkling wine of fresh grapes	parkling wine of fresh grapes						
11.02.11.30	Champagne (important: excluding alcohol duty)	0	I	949	999	18		
11.02.12	Nine of fresh grapes, except sparkling wine; grape must							
11.02.12.11	White wine with a protected designation of origin (PDO)	0	I	1 208 526	1 044 734	3 558		
11.02.12.17	Quality wine and grape must with fermentation prevented or arrested by the addition of alcohol, with a protected designation of origin (PDO) produced of an alcoholic strength of <= 15 % (excluding white wine and sparkling wine)	0	I	8 180	23 765	178		
11.02.12.20	Wine and grape must with fermentation prevented or arrested by the addition of alcohol, of an alcoholic strength <= 15 % (excluding sparkling wine and wine (PDO))	0	I	3 546 187	3 350 151	8 711		
11.05	Beer							
11.05.1	Beer, except dregs from brewi	ng						
11.05.10	Beer, except dregs from brewi	ng						
11.05.10.00	Beer made from malt (excluding non-alcoholic beer, beer containing <= 0,5 % by volume of alcohol, alcohol duty)	0	I	78 131 585	77 371 954	102 863		
11.05.10.10	Non-alcoholic beer and beer containing <= 0.5% alcohol	0	I	345 900	345 900	510		
11.07	Soft drinks; mineral waters an	d other bott	led waters					
11.07.1	Mineral waters and soft drinks	5						
11.07.11	Mineral waters and aerated wa	aters, not sw	eetened nor	flavoured				
11.07.11.30	Mineral waters and aerated waters, unsweetened	0+1	I	133 581 858	132 273 409	39 115		
11.07.11.30	Mineral waters and aerated waters, unsweetened	0	I	108 660 858	107 352 409	38 816		
11.07.11.30	Mineral waters and aerated waters, unsweetened	1	I	24 921 000	24 921 000	299		

 $^{\rm D}$  Volume sold for regular production | Volume delivered for production under contract  $^{\rm 2}$  Sold value for regular production | Value of provision paid for production under contract

**PRODCOM results, 2020** 

Code	Product and activity	Type of	Measuring	Production	Sold/delivered	Production value			
		production	unit	quantity	quantity	sold / fee paid			
11.07.11.50	Unsweetened and non- flavoured waters; ice and snow (excluding mineral and aerated waters)	0+1	I	44 806 318	45 333 384	8 589			
11.07.11.50	Unsweetened and non- flavoured waters; ice and snow (excluding mineral and aerated waters)	0	I	18 433 318	18 960 384	8 114			
11.07.11.50	Unsweetened and non- flavoured waters; ice and snow (excluding mineral and aerated waters)	1	I	26 373 000	26 373 000	475			
11.07.19	Other non alcoholic beverages	5							
11.07.19.30	Waters, with added sugar, other sweetening matter or flavoured, i.e. soft drinks (including mineral and aerated)	0	I	98 049 356	95 661 643	54 117			
11.07.19.50	Non-alcoholic beverages not containing milk fat (excluding sweetened or unsweetened mineral, aerated or flavoured waters)	0	1	100 813 567	101 617 223	105 551			
12	Tobacco products								
12.0	Tobacco products								
12.00	Tobacco products	Tobacco products							
12.00.1	Tobacco products, except refu	se							
12.00.11	Cigars, cheroots, cigarillos and	l cigarettes,	of tobacco o	r tobacco substi	tutes				
12.00.11.50	Cigarettes containing tobacco or mixtures of tobacco and tobacco substitutes (excluding tobacco duty)	0	p/st	402 983 000	402 972 025	7 466			
12.00.19	Other manufactured tobacco a essences	and substitu	tes; homoge	nised or reconst	ituted tobacco; to	obacco extracts and			
<b>12.00.19</b> 12.00.19.30	Other manufactured tobacco a	and substitu 0	<b>tes; homoge</b> kg	nised or reconst 15 243	<b>ituted tobacco; to</b> 16 594	obacco extracts and			
	Other manufactured tobacco a essences Smoking tobacco (excluding		_						
12.00.19.30	Other manufactured tobacco a essences Smoking tobacco (excluding tobacco duty) Manufactured tobacco, extracts and essences, other homogenised or reconstituted	0	kg	15 243	16 594	227			
12.00.19.30 12.00.19.90	Other manufactured tobacco a essences Smoking tobacco (excluding tobacco duty) Manufactured tobacco, extracts and essences, other homogenised or reconstituted tobacco, n.e.c. Manufactured tobacco, extracts and essences, other homogenised or reconstituted	0	kg	15 243 473 868	16 594 473 868	227 750			
12.00.19.30 12.00.19.90 12.00.19.90	Other manufactured tobacco a essences Smoking tobacco (excluding tobacco duty) Manufactured tobacco, extracts and essences, other homogenised or reconstituted tobacco, n.e.c. Manufactured tobacco, extracts and essences, other homogenised or reconstituted tobacco, n.e.c. Manufactured tobacco, extracts and essences, other homogenised or reconstituted	0 0+1 0	kg kg kg	15 243 473 868 67 014	16 594 473 868 67 014	227 750 469			
12.00.19.30 12.00.19.90 12.00.19.90 12.00.19.90	Other manufactured tobacco a essences Smoking tobacco (excluding tobacco duty) Manufactured tobacco, extracts and essences, other homogenised or reconstituted tobacco, n.e.c. Manufactured tobacco, extracts and essences, other homogenised or reconstituted tobacco, n.e.c. Manufactured tobacco, extracts and essences, other homogenised or reconstituted tobacco, n.e.c.	0 0+1 0	kg kg kg	15 243 473 868 67 014	16 594 473 868 67 014	227 750 469			

Type of production: 0 - Regular production | 1 - Production under contract

Code	Product and activity	Type of	Measuring	Production	Sold/delivered	Production value		
Coue		production	unit	quantity	quantity	sold / fee paid		
13.10.6	Cotton yarn; cotton sewing the	read						
13.10.61	Cotton yarn (other than sewin	g thread)						
13.10.61.52	Yarn of combed cotton, n.p.r.s., for woven fabrics (excluding for carpets and floor coverings)	1	kg	698 286	709 595	5 132		
13.10.8	Textile yarn and thread of mar	n-made filan	nents or stap	le fibres				
13.10.81	Yarn of man made filaments, n polyamides, polyesters or visc sewing thread) put up for reta	ose rayon),						
13.10.81.50	Man-made filament yarn, p.r.s. (excluding sewing thread)	0+1	kg	1 367 704	1 354 705	10 712		
13.10.81.50	Man-made filament yarn, p.r.s. (excluding sewing thread)	0	kg	287 232	286 326	3 446		
13.10.81.50	Man-made filament yarn, p.r.s. (excluding sewing thread)	1	kg	1 080 472	1 068 379	7 266		
13.10.82	Yarn other than sewing thread	l of syntheti	c staple fibre	s, containing >=	85% by weight o	f such fibres		
13.10.82.50	Yarn (other than sewing thread) containing >= 85 % by weight of synthetic staple fibres, p.r.s.	0	kg	32 306	32 306	694		
13.2	/oven textiles							
13.20	Woven textiles							
13.20.2	Woven fabrics of cotton							
13.20.20	Woven fabrics of cotton							
13.20.20.14	Woven fabrics of cotton, not of yarns of different colours, weighing <= 200 g/m <sup>2</sup> , for clothing	1	m²	369 875	369 875	527		
13.20.20.19	Woven fabrics of cotton, not of yarns of different colours, weighing <= 200 g/m <sup>2</sup> , for technical or industrial uses (excluding gauze, medical gauze)	0	m²	125 032	125 032	269		
13.20.20.20	Woven fabrics of cotton weighing <= 100 g/m <sup>2</sup> , for medical gauzes, bandages and dressings	0	m²	805 991	805 991	375		
13.20.3	Woven fabrics (except special	fabrics), of n	nan-made fila	aments and stap	le fibres			
13.20.31	Woven fabrics of synthetic fila	ment yarn a	nd artificial f	ilament yarn				
13.20.31.30	Woven fabrics of man-made filament yarns obtained from high tenacity yarn, strip or the like (including nylon, other polyamides, polyester, viscose rayon)	0	m²	2 225 950	2 225 950	7 090		
13.20.4	Pile fabrics, terry towelling an	d other spec	ial fabrics					
13.20.43	Other terry towelling and similar woven terry fabrics (other than narrow fabrics)							

**Type of production: 0** - Regular production | **1** - Production under contract

#### INDUSTRIAL PRODUCTION IN BOSNIA AND HERZEGOVINA PRODCOM results, 2020

continued in 000 KM Sold/delivered **Production value** Measuring Production Type of Code **Product and activity** production unit quantity quantity sold / fee paid Terry towelling and similar m² 1 415 000 13.20.43.00 woven terry fabrics (excluding 1 1 415 000 1 4 1 5 of cotton) 13.9 Other textiles 13.91 Knitted and crocheted fabrics 13.91.1 Knitted or crocheted fabrics 13.91.19 Other knitted or crocheted fabrics, including imitation fur by knitting Knitted or crocheted fabrics 13.91.19.10 0 321 619 273 700 9 462 kg (excluding pile fabrics) 13.92 Made-up textile articles, except apparel Made-up textile articles for the household 13.92.1 13.92.11 Blankets and travelling rugs, except electric blankets Blankets and travelling rugs 13.92.11.50 of synthetic fibres (excluding 0 p/st 4 0 0 0 4 0 0 0 12 electric blankets) 13.92.12 **Bed linen** Bed linen of knitted or 13.92.12.30 0 2886 2886 52 kg crocheted textiles Bed linen of cotton (excluding 13.92.12.53 0 kg 76 588 79 360 1 306 knitted or crocheted) Bed linen of woven textiles 1 776 13.92.12.59 (excluding of cotton, of flax or 0 1778 86 kg ramie) Bed linen of non-woven manmade fibres (excluding knitted 0 95 13.92.12.70 kg 2 6 3 5 4 572 or crocheted) 13.92.13 **Table linen** Table linen of cotton (excluding 13.92.13.53 0 kg 3 064 3 5 4 0 82 knitted or crocheted) Table linen of woven manmade fibres and of other 13.92.13.59 0 3 562 3 562 228 kg woven or non-woven textiles (excluding of cotton, of flax) 13.92.15 Curtains (including drapes) and interior blinds; curtain or bed valances Curtains and interior blinds, m² curtain or bed valances, of 40 835 13.92.15.30 0 41 283 5 6 7 6 knitted or crocheted materials Curtains and interior blinds, m² 13.92.15.50 curtain or bed valances, of 0 33 0 33 woven materials Curtains and interior blinds, 13.92.15.70 curtain or bed valances, of non-0 m<sup>2</sup> 7 7 5 2 7752 180 woven materials 13.92.16 Furnishing articles n.e.c.; sets of woven fabric and yarn for making up into rugs, tapestries and the like Bedspreads (excluding 13.92.16.40 29 418 29 864 224 0 + 1p/st eiderdowns) Bedspreads (excluding 13.92.16.40 0 29 418 29 864 224 p/st eiderdowns)

 $^{\rm 0}$  Volume sold for regular production | Volume delivered for production under contract  $^{\rm 2}$  Sold value for regular production | Value of provision paid for production under contract

Type of production:

0 - Regular production | 1 - Production under contract

Code	Product and activity	Type of production	Measuring	Production	Sold/delivered	Production value
13.92.16.40	Bedspreads (excluding eiderdowns)	production 1	unit p/st	quantity 0	quantity 0	sold / fee paid 0
13.92.16.60	Furnishing articles including furniture and cushion covers as well as cushion covers, etc. for car seats (excluding blankets, travelling rugs, bed linen, table linen, toilet linen, kitchen linen, curtains, blinds, valances and bedspreads)	0+1	m²	15 688 262	15 684 494	37 017
13.92.16.60	Furnishing articles including furniture and cushion covers as well as cushion covers, etc. for car seats (excluding blankets, travelling rugs, bed linen, table linen, toilet linen, kitchen linen, curtains, blinds, valances and bedspreads)	0	m²	1 362 166	1 360 808	2 647
13.92.16.60	Furnishing articles including furniture and cushion covers as well as cushion covers, etc. for car seats (excluding blankets, travelling rugs, bed linen, table linen, toilet linen, kitchen linen, curtains, blinds, valances and bedspreads)	1	m²	14 326 096	14 323 686	34 369
13.92.16.80	Sets of woven fabrics and yarns for making up into rugs, tapestries, embroidered table cloths, serviettes, or similar textile articles, p.r.s.	1	m²	745 906	745 906	1 801
13.92.2	Other made-up textile articles	5				
13.92.22	Tarpaulins, awnings and sunb (including pneumatic mattres		or boats, sail	boards or landcr	aft; tents and can	nping goods
13.92.22.10	Tarpaulins, awnings and sunblinds (excluding caravan awnings)	0	kg	146 852	132 444	6 133
13.92.22.50	Sails	0	kg	278 966	278 966	266
13.92.24	Quilts, eiderdowns, cushions, internally fitted with any mate				ke, fitted with spr	ings or stuffed or
13.92.24.30	Sleeping bags	0+1	p/st	1 040	1 040	23
13.92.24.30	Sleeping bags	0	p/st	140	140	6
13.92.24.30	Sleeping bags	1	p/st	900	900	17
13.92.24.93	Articles of bedding of feathers or down (including quilts and eiderdowns, cushions, pouffes, pillows) (excluding mattresses, sleeping bags)	0	p/st	29 040	29 386	1 445
13.92.24.99	Articles of bedding filled other than with feathers or down (including quilts and eiderdowns, cushions, pouffes, pillows) (excluding mattresses, sleeping bags)	0	p/st	364 657	409 177	5 784

 $^{\rm 0}$  Volume sold for regular production | Volume delivered for production under contract  $^{\rm 2}$  Sold value for regular production | Value of provision paid for production under contract

#### INDUSTRIAL PRODUCTION IN BOSNIA AND HERZEGOVINA PRODCOM results, 2020

Code	Product and activity	Type of	Measuring	Production	Sold/delivered	Production value		
		production		quantity	quantity	sold / fee paid		
13.92.29	Other made-up textile articles jackets and life-belts)	(including i	ioor cioths, d	aish-cioths, aust	ers and similar cle	eaning cloths, life-		
13.92.29.53	Floor-cloths, dish-cloths, dusters and similar cleaning cloths, of non-woven textiles	0	kg	135 294	139 001	2 775		
13.92.29.98	Floor-cloths, dish-cloths, dusters and similar cleaning cloths, knitted or crocheted; life-jackets, life-belts and other made up articles (excluding protective face masks, sanitary towels and napkins and similar articles)	0	kg	328 234	328 234	884		
13.93	Carpets and rugs							
13.93.1	Carpets and rugs							
13.93.12	Carpets and other textile floor	r coverings, v	woven, not t	ufted or flocked				
13.93.12.00	Woven carpets and other woven textile coverings (excluding tufted or flocked)	0	m²	17 137	12 314	468		
13.94	Cordage, rope, twine and nett	ing	· ·		· ·			
13.94.1	Cordage, rope, twine and netting, except waste							
13.94.11	Twine, cordage, rope and cables, of jute or other textile bast fibres							
13.94.11.30	Twine, cordage, rope or cables, of sisal or other textile fibres of 'agave', of jute or other textile bast fibres and hard leaf fibres (excluding binder or baler twine)	0	kg	118 070	118 070	1 774		
13.94.12	Knotted netting of twine, corc	lage or rope	, made up ne	ts of textile mat	erials; articles of y	/arn, strip n.e.c.		
13.94.12.80	Articles of twine, cordage, rope or cables	0	kg	15	12	1		
13.95	Non-wovens and articles mad	e from non-v	vovens, exce	pt apparel				
13.95.1	Non-wovens and articles mad	e from non-v	vovens, exce	pt apparel				
13.95.10	Non-wovens and articles mad	e from non-v	vovens, exce	pt apparel				
13.95.10.10	Non-wovens of a weight <= 25 g/m <sup>2</sup> (including articles made from non-wovens) (excluding articles of apparel, coated or covered)	0	kg	19 184	19 184	1 921		
13.95.10.70	Non-wovens, coated or covered (including articles made from non-wovens) (excluding articles of apparel)	0	kg	52 205	52 205	42		
13.96	Other technical and industrial	textiles						
13.96.1	Metallised yarn or metallised yarn: rubber thread and cord.							
13.96.16	yarn; rubber thread and cord, textile covered and textile products and articles for technical uses Textile products and articles for technical uses (including wicks, gas mantles, hose piping, transmission or conveyor belts, bolting cloth and straining cloth)							

Code	Product and activity	Type of	Measuring	Production	Sold/delivered	Production value		
couc	Textile hosepiping and similar	production	unit	quantity	quantity	sold / fee paid		
13.96.16.20	textile tubing, whether or not impregnated or coated, with or without lining, armour or	0	kg	56 604	56 604	280		
	accessories of other materials							
13.96.17	Narrow woven fabrics; narrow and the like	fabrics of w	arp without	weft assembled	by adhesive (bold	lucs); trimmings		
13.96.17.30	Narrow woven fabrics other than labels, badges and other similar articles	0	kg	12 561	11 807	260		
13.99	Other textiles n.e.c.							
13.99.1	Tulles, lace and embroidery; g	imped yarn	and strip; che	enille yarn; loop	wale-yarn			
13.99.12	Embroidery in the piece, in str	ips or in mo	tifs					
13.99.12.50	Cotton embroidery in the piece, in strips or in motifs (excluding embroidery without visible ground)	0	kg	913	913	207		
13.99.14	Textile fibres <= 5 mm in lengt	h (flock), tex	ctile dust and	l mill neps				
13.99.14.00	Textile flock and dust and mill neps	0	kg	431 155	429 587	2 472		
13.99.16	Quilted textile products in the piece							
13.99.16.00	Quilted textile products in the piece (excluding embroidery)	0	m²	128 910	129 201	1 764		
14	Wearing apparel							
14.1	Wearing apparel, except fur a	oparel						
14.11	Leather clothes							
14.11.1	Apparel of leather or of compo	osition of lea	ather					
14.11.10	Apparel of leather or of comp	osition of lea	ather					
	Articles of apparel of leather							
14.11.10.00	or of composition leather (including coats and overcoats) (excluding clothing accessories, headgear, footwear)	0+1	p/st	10 242	11 342	1 673		
14.11.10.00	Articles of apparel of leather or of composition leather (including coats and overcoats) (excluding clothing accessories, headgear, footwear)	0	p/st	3 542	4 642	1 411		
14.11.10.00	Articles of apparel of leather or of composition leather (including coats and overcoats) (excluding clothing accessories, headgear, footwear)	1	p/st	6 700	6 700	262		
14.12	Workwear							
14.12.1	Men's workwear							

**Type of production: 0** - Regular production | **1** - Production under contract

#### INDUSTRIAL PRODUCTION IN BOSNIA AND HERZEGOVINA **PRODCOM results, 2020**

Code	Product and activity		Measuring	Production	Sold/delivered	Production value
		production	unit	quantity	quantity	sold / fee paid
14.12.11.20	Men's or boys' ensembles, of cotton or man-made fibres, for industrial and occupational wear	0+1	p/st	770 651	787 133	13 666
14.12.11.20	Men's or boys' ensembles, of cotton or man-made fibres, for industrial and occupational wear	0	p/st	254 634	271 116	11 581
14.12.11.20	Men's or boys' ensembles, of cotton or man-made fibres, for industrial and occupational wear	1	p/st	516 017	516 017	2 085
14.12.11.30	Men's or boys' jackets and blazers, of cotton or man- made fibres, for industrial and occupational wear	0+1	p/st	296 656	296 510	8 569
14.12.11.30	Men's or boys' jackets and blazers, of cotton or man- made fibres, for industrial and occupational wear	0	p/st	49 237	49 091	3 464
14.12.11.30	Men's or boys' jackets and blazers, of cotton or man- made fibres, for industrial and occupational wear	1	p/st	247 419	247 419	5 106
14.12.12	Men's trousers, bib and brace	overalls, bree	ches and sh	orts, industrial a	nd occupational	
14.12.12.40	Men's or boys' trousers and breeches, of cotton or man- made fibres, for industrial or occupational wear	0+1	p/st	1 710 263	1 713 503	13 040
14.12.12.40	Men's or boys' trousers and breeches, of cotton or man- made fibres, for industrial or occupational wear	0	p/st	60 884	64 124	2 337
14.12.12.40	Men's or boys' trousers and breeches, of cotton or man- made fibres, for industrial or occupational wear	1	p/st	1 649 379	1 649 379	10 703
14.12.12.50	Men's or boys' bib and brace overalls, of cotton or man- made fibres, for industrial or occupational wear	0+1	p/st	84 773	84 765	949
14.12.12.50	Men's or boys' bib and brace overalls, of cotton or man- made fibres, for industrial or occupational wear	0	p/st	12 499	12 491	294
14.12.12.50	Men's or boys' bib and brace overalls, of cotton or man- made fibres, for industrial or occupational wear	1	p/st	72 274	72 274	655
14.12.2	Women's workwear					
14.12.21	Women's ensembles, jackets	and blazers, i	ndustrial an	d occupational		
14.12.21.20	Women's or girls' ensembles, of cotton or man-made fibres, for industrial or occupational wear	0+1	p/st	87 577	87 577	763

continued in 000 KM Production Sold/delivered Production value Type of Measuring Code **Product and activity** production unit quantity quantity sold / fee paid Women's or girls' ensembles, of cotton or man-made fibres, for 14.12.21.20 0 p/st 87 458 87 458 761 industrial or occupational wear Women's or girls' ensembles, of 119 14.12.21.20 cotton or man-made fibres, for 1 119 2 p/st industrial or occupational wear Women's or girls' jackets and blazers, of cotton or man-509 987 510 016 14.12.21.30 0+1 p/st 2 1 2 9 made fibres, for industrial or occupational wear Women's or girls' jackets and blazers, of cotton or man-14.12.21.30 0 p/st 3 830 3 859 142 made fibres, for industrial or occupational wear Women's or girls' jackets and blazers, of cotton or man-14.12.21.30 p/st 1 506 157 506 157 1 987 made fibres, for industrial or occupational wear 14.12.22 Women's trousers, bib and brace overalls, breeches and sorts, industrial and occupational Women's or girls' trousers and breeches, of cotton or man-14.12.22.40 47 779 47 959 0+1 536 p/st made fibres, for industrial or occupational wear Women's or girls' trousers and breeches, of cotton or man-14.12.22.40 0 p/st 19 098 19278 323 made fibres, for industrial or occupational wear Women's or girls' trousers and breeches, of cotton or man-14.12.22.40 1 p/st 28 681 28 681 213 made fibres, for industrial or occupational wear Women's or girls' bib and brace overalls, of cotton or man-14.12.22.50 1 23 493 23 493 241 p/st made fibres, for industrial or occupational wear 14.12.3 Other workwear 14.12.30 Other workwear Men's or boys' other garments, of cotton or man-made fibres, 14.12.30.13 0+1 p/st 973 299 974 757 13 348 for industrial or occupational wear Men's or boys' other garments, of cotton or man-made fibres, 14.12.30.13 0 250 319 253 821 5 673 p/st for industrial or occupational wear Men's or boys' other garments, of cotton or man-made fibres, 14.12.30.13 720 936 7 675 1 p/st 722 980 for industrial or occupational wear Women's or girls' other garments, of cotton or man-14.12.30.23 0 + 1p/st 392 470 393 437 4079 made fibres, for industrial or occupational wear

<sup>1)</sup> Volume sold for regular production | Volume delivered for production under contract <sup>2)</sup> Sold value for regular production | Value of provision paid for production under contract Type of production:

0 - Regular production | 1 - Production under contract

#### INDUSTRIAL PRODUCTION IN BOSNIA AND HERZEGOVINA PRODCOM results, 2020

continued in 000 KM Sold/delivered **Production value** Measuring Production Type of Code **Product and activity** sold / fee paid production unit quantity quantity Women's or girls' other garments, of cotton or man-14.12.30.23 0 p/st 90 832 91 799 2 387 made fibres, for industrial or occupational wear Women's or girls' other garments, of cotton or man-14.12.30.23 1 p/st 301 638 301 638 1 693 made fibres, for industrial or occupational wear 14.13 Other outerwear 14.13.1 Outerwear, knitted or crocheted Men's or boys' overcoats, car coats, capes, cloaks, anoraks, windcheaters, wind-jackets and similar articles, 14.13.11 knitted or crocheted Men's or boys' overcoats, carcoats, capes, cloaks and similar articles, of knitted or crocheted 14.13.11.10 3 953 3 953 158 0+1 p/st textiles (excluding jackets and blazers, anoraks, wind-cheaters and wind-jackets) Men's or boys' overcoats, carcoats, capes, cloaks and similar articles, of knitted or crocheted 14.13.11.10 0 p/st 0 0 0 textiles (excluding jackets and blazers, anoraks, wind-cheaters and wind-jackets) Men's or boys' overcoats, carcoats, capes, cloaks and similar articles, of knitted or crocheted 14.13.11.10 1 p/st 3 953 3 9 5 3 158 textiles (excluding jackets and blazers, anoraks, wind-cheaters and wind-jackets) Men's or boys' waistcoats, anoraks, ski-jackets, windcheaters, wind-jackets and 14.13.11.20 0+1 3 2 1 2 3 2 1 2 98 p/st similar articles, of knitted or crocheted textiles (excluding jackets and blazers) Men's or boys' waistcoats, anoraks, ski-jackets, windcheaters, wind-jackets and 14.13.11.20 0 1 001 1 0 0 1 29 p/st similar articles, of knitted or crocheted textiles (excluding jackets and blazers) Men's or boys' waistcoats, anoraks, ski-jackets, windcheaters, wind-jackets and 14.13.11.20 1 p/st 2 2 1 1 2 2 1 1 69 similar articles, of knitted or crocheted textiles (excluding jackets and blazers) Men's or boys' suits, ensembles, jackets, blazers, trousers, bib and brace overalls, breeches and shorts, 14.13.12 knitted or crocheted Men's or boys' jackets and 14.13.12.30 blazers, of knitted or crocheted 1 p/st 5 204 5 204 200 textiles Men's or boys' suits and ensembles, of knitted or 14.13.12.60 0+1 p/st 2 4 5 6 2 4 5 6 344 crocheted textiles

in 000 KM continued Sold/delivered Production value Measuring Production Type of Code **Product and activity** production unit quantity quantity sold / fee paid Men's or boys' suits and 0 14.13.12.60 ensembles, of knitted or 0 p/st 0 0 crocheted textiles Men's or boys' suits and 14.13.12.60 ensembles, of knitted or 1 2 4 5 6 2 4 5 6 344 p/st crocheted textiles Men's or boys' trousers, breeches, shorts, bib and brace 14.13.12.70 0 p/st 5 312 5 3 1 2 48 overalls, of knitted or crocheted textiles Women's or girls' overcoats, car coats, capes, cloaks, anoraks, windcheaters, wind-jackets and similar 14.13.13 articles, knitted or crocheted Women's or girls' overcoats, carcoats, capes, cloaks and similar 14.13.13.10 articles, of knitted or crocheted 0 p/st 607 607 47 textiles (excluding jackets and blazers) Women's or girls' waistcoats, anoraks, ski-jackets, windcheaters, wind-jackets and 14.13.13.20 10 4 9 9 0+110 4 9 9 472 p/st similar articles, of knitted or crocheted textiles (excluding jackets and blazers) Women's or girls' waistcoats, anoraks, ski-jackets, windcheaters, wind-jackets and 14.13.13.20 0 p/st 0 0 0 similar articles, of knitted or crocheted textiles (excluding jackets and blazers) Women's or girls' waistcoats, anoraks, ski-jackets, windcheaters, wind-jackets and 14.13.13.20 p/st 10 499 10 499 472 1 similar articles, of knitted or crocheted textiles (excluding jackets and blazers) Women's or girls' suits, ensembles, jackets, blazers, dresses, skirts, divided skirts, trousers, bib and brace 14.13.14 overalls, breeches and shorts, knitted or crocheted Women's or girls' jackets and 14.13.14.30 blazers, of knitted or crocheted 0+11 0 2 2 1 0 2 2 18 p/st textiles Women's or girls' jackets and 14.13.14.30 blazers, of knitted or crocheted 0 p/st 0 0 0 textiles Women's or girls' jackets and 14.13.14.30 blazers, of knitted or crocheted 1 1 0 2 2 1 0 2 2 18 p/st textiles Women's or girls' dresses, of 14.13.14.70 1 0 0 0 p/st knitted or crocheted textiles Women's or girls' skirts and 14.13.14.80 divided skirts, of knitted or 1 p/st 241 241 2 crocheted textiles Women's or girls' trousers, breeches, shorts, bib and brace 14.13.14.90 1 401 1 401 7 0 p/st overalls, of knitted or crocheted textiles

14.13.2 Other outerwear, for men and boys

Volume sold for regular production | Volume delivered for production under contract
 Sold value for regular production | Value of provision paid for production under contract

Type of production: 0 - Regular production | 1 - Production under contract

Agency for Statistics of Bosnia and Herzegovina 51

#### INDUSTRIAL PRODUCTION IN BOSNIA AND HERZEGOVINA PRODCOM results, 2020

continued in 000 KM Sold/delivered Production value Measuring **Production** Type of Code **Product and activity** production unit quantity sold / fee paid quantity Men's or boys' overcoats, raincoats, car coats, capes, cloaks, anoraks, wind-cheaters, wind-jackets and 14.13.21 similar articles of textile fabrics, not knitted or crocheted Men's or boys' raincoats, 14.13.21.15 0 + 176 811 76 790 2 8 2 3 p/st overcoats, car-coats, capes, etc. Men's or boys' raincoats, 14.13.21.15 0 456 435 41 p/st overcoats, car-coats, capes, etc. Men's or boys' raincoats, 14.13.21.15 1 76 355 76 355 p/st 2782 overcoats, car-coats, capes, etc. Men's or boys' waistcoats, anoraks, ski-jackets, windjackets and similar articles 14.13.21.30 (excluding jackets and 0 + 116 691 16 6 9 1 266 p/st blazers, knitted or crocheted, impregnated, coated, covered, laminated or rubberised) Men's or boys' waistcoats, anoraks, ski-jackets, windjackets and similar articles 14.13.21.30 (excluding jackets and 0 0 0 0 p/st blazers, knitted or crocheted, impregnated, coated, covered, laminated or rubberised) Men's or boys' waistcoats, anoraks, ski-jackets, windjackets and similar articles 14.13.21.30 (excluding jackets and 1 16 691 16 6 9 1 266 p/st blazers, knitted or crocheted, impregnated, coated, covered, laminated or rubberised) 14.13.22 Men's or boys' suits and ensembles of textile fabrics, not knitted or crocheted Men's or boys' suits & 14.13.22.00 ensembles (excluding knitted 0+1p/st 35 705 36 935 1 732 or crocheted) Men's or boys' suits & 14.13.22.00 ensembles (excluding knitted 0 p/st 300 1 5 3 0 107 or crocheted) Men's or boys' suits & 14.13.22.00 ensembles (excluding knitted 1 p/st 35 405 35 405 1 625 or crocheted) 14.13.23 Men's or boys' jackets and blazers, of textile fabrics, not knitted or crocheted Men's or boys' jackets and 14.13.23.00 blazers (excluding knitted or 0 + 1675 061 675 391 p/st 18 1 19 crocheted) Men's or boys' jackets and 14.13.23.00 blazers (excluding knitted or 0 5 7 5 7 6 0 8 7 808 p/st crocheted) Men's or boys' jackets and blazers (excluding knitted or 14.13.23.00 1 p/st 669 304 669 304 17 311 crocheted) Men's or boys' trousers, bib and brace overalls, breeches and shorts of textile fabrics, not knitted or 14.13.24 crocheted Men's or boys' trousers and breeches, of denim (excluding 14.13.24.42 1 p/st 15 175 15 175 151 for industrial or occupational wear)

Code	Product and activity	Type of	Measuring	Production	Sold/delivered	<b>Production value</b>
Code	Product and activity	production	unit	quantity	quantity	sold / fee paid
14.13.24.44	Men's or boys' trousers, breeches and shorts, of wool or fine animal hair (excluding knitted or crocheted, for industrial or occupational wear)	0+1	p/st	197 611	197 523	2 401
14.13.24.44	Men's or boys' trousers, breeches and shorts, of wool or fine animal hair (excluding knitted or crocheted, for industrial or occupational wear)	0	p/st	400	312	5
14.13.24.44	Men's or boys' trousers, breeches and shorts, of wool or fine animal hair (excluding knitted or crocheted, for industrial or occupational wear)	1	p/st	197 211	197 211	2 396
14.13.24.45	Men's or boys' trousers and breeches, of man-made fibres (excluding knitted or crocheted, for industrial or occupational wear)	0+1	p/st	41 006	40 766	356
14.13.24.45	Men's or boys' trousers and breeches, of man-made fibres (excluding knitted or crocheted, for industrial or occupational wear)	0	p/st	1 919	1 679	101
14.13.24.45	Men's or boys' trousers and breeches, of man-made fibres (excluding knitted or crocheted, for industrial or occupational wear)	1	p/st	39 087	39 087	255
14.13.24.48	Men's or boys' trousers and breeches, of cotton (excluding denim, knitted or crocheted)	1	p/st	60 697	60 697	1 026
14.13.24.49	Men's or boys' trousers, breeches, shorts and bib and brace overalls (excluding of wool, cotton and man-made fibres, knitted or crocheted)	0	p/st	63	64	6
14.13.24.60	Men's or boys' shorts, of cotton or man-made fibres (excluding knitted or crocheted)	1	p/st	2 863	2 863	21
14.13.3	Other outerwear, for women a	nd girls				
14.13.31	Women's or girls' overcoats, ca articles of textile fabrics, not k			oraks, wind-che	aters, wind-jacke	ts and similar
14.13.31.15	Woman's or girls' raincoats and overcoats, etc	0+1	p/st	226 538	226 834	10 139
14.13.31.15	Woman's or girls' raincoats and overcoats, etc	0	p/st	4 901	5 197	516
14.13.31.15	Woman's or girls' raincoats and overcoats, etc	1	p/st	221 637	221 637	9 623
14.13.31.30	Women's or girls' waistcoats, anoraks, ski-jackets, wind- jackets and similar articles (excluding jackets and blazers, knitted or crocheted, impregnated, coated, covered, laminated or rubberised)	0+1	p/st	2 527	2 554	59

 $^{\rm D}$  Volume sold for regular production | Volume delivered for production under contract  $^{\rm 2}$  Sold value for regular production | Value of provision paid for production under contract

**PRODCOM results, 2020** 

Code	Product and activity	Type of	Measuring	Production	Sold/delivered	Production value			
	Women's or girls' waistcoats, anoraks, ski-jackets, wind- jackets and similar articles	production	unit	quantity	quantity	sold / fee paid			
14.13.31.30	(excluding jackets and blazers, knitted or crocheted, impregnated, coated, covered, laminated or rubberised)	0	p/st	73	100	11			
14.13.31.30	Women's or girls' waistcoats, anoraks, ski-jackets, wind- jackets and similar articles (excluding jackets and blazers, knitted or crocheted, impregnated, coated, covered, laminated or rubberised)	1	p/st	2 454	2 454	48			
14.13.32	Women's or girls' suits and ens	embles of te	extile fabrics,	, not knitted or c	rocheted				
14.13.32.00	Women's or girls' suits & ensembles (excluding knitted or crocheted)	0+1	p/st	14 437	16 445	1 046			
14.13.32.00	Women's or girls' suits & ensembles (excluding knitted or crocheted)	0	p/st	3 354	5 362	719			
14.13.32.00	Women's or girls' suits & ensembles (excluding knitted or crocheted)	1	p/st	11 083	11 083	327			
14.13.33	Women's or girls' jackets and blazers of textile fabrics, not knitted or crocheted								
14.13.33.30	Women's or girls' jackets and blazers (excluding knitted or crocheted)	0+1	p/st	214 212	214 540	4 448			
14.13.33.30	Women's or girls' jackets and blazers (excluding knitted or crocheted)	0	p/st	8 064	8 392	511			
14.13.33.30	Women's or girls' jackets and blazers (excluding knitted or crocheted)	1	p/st	206 148	206 148	3 937			
14.13.34	Women's or girls' dresses, skir	ts and divide	ed skirts of te	extile fabrics, no	t knitted or croch	eted			
14.13.34.70	Women's or girls' dresses (excluding knitted or crocheted)	0+1	p/st	55 228	60 634	1 411			
14.13.34.70	Women's or girls' dresses (excluding knitted or crocheted)	0	p/st	13 781	19 187	676			
14.13.34.70	Women's or girls' dresses (excluding knitted or crocheted)	1	p/st	41 447	41 447	735			
14.13.34.80	Women's or girls' skirts and divided skirts (excluding knitted or crocheted)	0+1	p/st	61 093	61 455	847			
14.13.34.80	Women's or girls' skirts and divided skirts (excluding knitted or crocheted)	0	p/st	13 364	13 726	437			
14.13.34.80	Women's or girls' skirts and divided skirts (excluding knitted or crocheted)	1	p/st	47 729	47 729	411			
14.13.35	Women's or girls' trousers, bib crocheted	and brace o	veralls, breed	ches and shorts	of textile fabrics,	not knitted or			

Type of production: 0 - Regular production | 1 - Production under contract

continued						in 000 KM delivered Production value		
Code	Product and activity	Type of production	Measuring unit	Production quantity	Sold/delivered quantity	Production value sold / fee paid		
14.13.35.42	Women's or girls' trousers and breeches, of denim (excluding for industrial or occupational wear)	0+1	p/st	8 268	9 161	160		
14.13.35.42	Women's or girls' trousers and breeches, of denim (excluding for industrial or occupational wear)	0	p/st	1 034	1 927	67		
14.13.35.42	Women's or girls' trousers and breeches, of denim (excluding for industrial or occupational wear)	1	p/st	7 234	7 234	93		
14.13.35.48	Women's or girls' trousers and breeches, of cotton (excluding denim, for industrial or occupational wear)	0+1	p/st	240 927	241 096	1 724		
14.13.35.48	Women's or girls' trousers and breeches, of cotton (excluding denim, for industrial or occupational wear)	0	p/st	11 069	11 238	300		
14.13.35.48	Women's or girls' trousers and breeches, of cotton (excluding denim, for industrial or occupational wear)	1	p/st	229 858	229 858	1 424		
14.13.35.49	Women's or girls' trousers and breeches, of wool or fine animal hair or man-made fibres (excluding knitted or crocheted and for industrial and occupational wear)	0+1	p/st	74 742	74 742	1 310		
14.13.35.49	Women's or girls' trousers and breeches, of wool or fine animal hair or man-made fibres (excluding knitted or crocheted and for industrial and occupational wear)	0	p/st	1 925	1 925	65		
14.13.35.49	Women's or girls' trousers and breeches, of wool or fine animal hair or man-made fibres (excluding knitted or crocheted and for industrial and occupational wear)	1	p/st	72 817	72 817	1 245		
14.13.35.69	Women's or girls' trousers, breeches, bib and brace overalls, of textiles (excluding cotton, wool or fine animal hair, man-made fibres, knitted or crocheted)	0+1	p/st	51 454	51 015	599		
14.13.35.69	Women's or girls' trousers, breeches, bib and brace overalls, of textiles (excluding cotton, wool or fine animal hair, man-made fibres, knitted or crocheted)	0	p/st	5 472	5 033	201		

 $^{\rm D}$  Volume sold for regular production | Volume delivered for production under contract  $^{\rm 2}$  Sold value for regular production | Value of provision paid for production under contract

**PRODCOM results, 2020** 

Code	Product and activity	Type of	Measuring	Production	Sold/delivered	Production value		
		production	unit	quantity	quantity	sold / fee paid		
14.13.35.69	Women's or girls' trousers, breeches, bib and brace overalls, of textiles (excluding cotton, wool or fine animal hair, man-made fibres, knitted or	1	p/st	45 982	45 982	398		
	crocheted)							
14.14	Underwear							
14.14.1	Underwear, knitted and croch							
14.14.11	Men's or boys' shirts, knitted o	or crocheted						
14.14.11.00	Men's or boys' shirts, knitted or crocheted	1	p/st	779	779	6		
14.14.12	len's or boys' underpants, briefs, nightshirts, pyjamas, bathrobes, dressing gowns and similar articles, nitted or crocheted							
14.14.12.20	Men's or boys' underpants and briefs, of knitted or crocheted textiles (including boxer shorts)	0+1	p/st	6 157 948	6 157 857	6 162		
14.14.12.20	Men's or boys' underpants and briefs, of knitted or crocheted textiles (including boxer shorts)	0	p/st	5 373 269	5 373 178	5 375		
14.14.12.20	Men's or boys' underpants and briefs, of knitted or crocheted textiles (including boxer shorts)	1	p/st	784 679	784 679	787		
14.14.12.30	Men's or boys' nightshirts and pyjamas, of knitted or crocheted textiles	0+1	p/st	218 601	218 627	224		
14.14.12.30	Men's or boys' nightshirts and pyjamas, of knitted or crocheted textiles	0	p/st	218 271	218 297	223		
14.14.12.30	Men's or boys' nightshirts and pyjamas, of knitted or crocheted textiles	1	p/st	330	330	1		
14.14.12.40	Men's or boys' dressing gowns, bathrobes and similar articles, of knitted or crocheted textiles	0+1	p/st	342 630	342 630	342		
14.14.12.40	Men's or boys' dressing gowns, bathrobes and similar articles, of knitted or crocheted textiles	0	p/st	342 630	342 630	342		
14.14.12.40	Men's or boys' dressing gowns, bathrobes and similar articles, of knitted or crocheted textiles	1	p/st	0	0	0		
14.14.13	Women's or girls' blouses, shir	ts and shirt-	blouses, knit	ted or crocheted	ł			
14.14.13.10	Women's or girls' blouses, shirts and shirt-blouses, of knitted or crocheted textiles	0+1	p/st	2 794	2 814	27		
14.14.13.10	Women's or girls' blouses, shirts and shirt-blouses, of knitted or crocheted textiles	0	p/st	919	939	10		
14.14.13.10	Women's or girls' blouses, shirts and shirt-blouses, of knitted or crocheted textiles	1	p/st	1 875	1 875	17		
14.14.14	Women's or girls' slips, pettico bathrobes and similar articles			dresses, pyjama	s, dressing gown	s, negligees,		
14.14.14.20	Women's or girls' briefs and panties, of knitted or crocheted textiles (including boxer shorts)	, knitted or o	p/st	35 931 181	35 929 439	42 261		

in 000 KM continued Production Sold/delivered Production value Type of Measuring Code **Product and activity** production unit quantity quantity sold / fee paid Women's or girls' briefs and 14.14.14.20 panties, of knitted or crocheted 0 p/st 29 865 839 29 864 097 30 041 textiles (including boxer shorts) Women's or girls' briefs and 14.14.14.20 panties, of knitted or crocheted 1 6 065 342 6 065 342 12 220 p/st textiles (including boxer shorts) Women's or girls' nighties and pyjamas, of knitted or 14.14.14.30 0 p/st 28 5 1 4 28 5 59 33 crocheted textiles Women's or girls' negligees, bathrobes, dressing gowns and 14.14.14.40 1 p/st 500 500 8 similar articles, of knitted or crocheted textiles Women's or girls' slips and petticoats, of knitted or 0 14.14.14.50 0 p/st 0 0 crocheted textiles 14.14.2 Underwear, not knitted or crocheted 14.14.21 Men's or boys' shirts, of textile fabric not knitted or crocheted Men's or boys' shirts (excluding 305 349 14.14.21.00 0+1 306 660 p/st 3 8 1 1 knitted or crocheted) Men's or boys' shirts (excluding 14.14.21.00 0 p/st 11 143 12 454 454 knitted or crocheted) Men's or boys' shirts (excluding 14.14.21.00 1 294 206 294 206 p/st 3 357 knitted or crocheted) Men's or boys' singlets and other vests, underpants, briefs, nightshirts, pyjamas, bathrobes, dressing 14.14.22 gowns, of textile fabric not knitted or crocheted Men's or boys' underpants and briefs (including boxer 14.14.22.20 0 + 14 276 p/st 2 522 759 2 536 130 shorts) (excluding knitted or crocheted) Men's or boys' underpants and briefs (including boxer 14.14.22.20 0 1 679 555 1 692 926 3 2 5 5 p/st shorts) (excluding knitted or crocheted) Men's or boys' underpants and briefs (including boxer 14.14.22.20 1 p/st 843 204 843 204 1 0 2 1 shorts) (excluding knitted or crocheted) Men's or boys' nightshirts and pyjamas (excluding knitted or 14.14.22.30 0 + 1p/st 13 018 19669 274 crocheted) Men's or boys' nightshirts and 14.14.22.30 pyjamas (excluding knitted or 0 9 097 15 748 251 p/st crocheted) Men's or boys' nightshirts and pyjamas (excluding knitted or 14.14.22.30 1 3 921 3 921 24 p/st crocheted) Men's or boys' singlets, vests, bathrobes, dressing gowns 14.14.22.40 0+1 3 284 918 3 300 723 2 385 p/st and similar articles (excluding knitted or crocheted) Men's or boys' singlets, vests, bathrobes, dressing gowns 14.14.22.40 477 0 p/st 171 355 187 160 and similar articles (excluding knitted or crocheted)

<sup>1)</sup> Volume sold for regular production | Volume delivered for production under contract <sup>2)</sup> Sold value for regular production | Value of provision paid for production under contract Type of production:

0 - Regular production | 1 - Production under contract

**PRODCOM results, 2020** 

Code	Product and activity	Type of	Measuring	Production	Sold/delivered	Production value
		production	unit	quantity	quantity	sold / fee paid
14.14.22.40	Men's or boys' singlets, vests, bathrobes, dressing gowns and similar articles (excluding knitted or crocheted)	1	p/st	3 113 563	3 113 563	1 908
14.14.23	Women's or girls' blouses, shir	ts and shirt-	blouses, of t	extile fabric not	knitted or croche	ted
14.14.23.00	Women's or girls' blouses, shirts and shirt-blouses (excluding knitted or crocheted)	0+1	p/st	321 682	321 719	3 399
14.14.23.00	Women's or girls' blouses, shirts and shirt-blouses (excluding knitted or crocheted)	0	p/st	31 077	31 114	764
14.14.23.00	Women's or girls' blouses, shirts and shirt-blouses (excluding knitted or crocheted)	1	p/st	290 605	290 605	2 635
14.14.24	Women's and girls' singlets an negligees, bathrobes, dressing					
14.14.24.30	Women's or girls' nightdresses and pyjamas (excluding knitted or crocheted)	0+1	p/st	182 378	192 978	943
14.14.24.30	Women's or girls' nightdresses and pyjamas (excluding knitted or crocheted)	0	p/st	45 295	55 895	541
14.14.24.30	Women's or girls' nightdresses and pyjamas (excluding knitted or crocheted)	1	p/st	137 083	137 083	402
14.14.24.50	Women's or girls' slips and petticoats (excluding knitted or crocheted)	1	p/st	132 480	132 480	212
14.14.24.60	Women's or girls' singlets and other vests, briefs, panties, negligees, bathrobes, dressing gowns, housecoats and similar articles of cotton (excluding knitted or crocheted)	0+1	p/st	4 602 177	4 586 595	7 856
14.14.24.60	Women's or girls' singlets and other vests, briefs, panties, negligees, bathrobes, dressing gowns, housecoats and similar articles of cotton (excluding knitted or crocheted)	0	p/st	3 150 721	3 135 139	6 320
14.14.24.60	Women's or girls' singlets and other vests, briefs, panties, negligees, bathrobes, dressing gowns, housecoats and similar articles of cotton (excluding knitted or crocheted)	1	p/st	1 451 456	1 451 456	1 536
14.14.24.80	Women's or girls' negligees, bathrobes, dressing gowns, singlets, vests, briefs and panties (including boxer shorts), of man-made fibres (excluding knitted or crocheted)	0+1	p/st	290 530	383 019	1 213

 $^{\rm 1)}$  Volume sold for regular production | Volume delivered for production under contract  $^{\rm 2)}$  Sold value for regular production | Value of provision paid for production under contract

Code	Product and activity	Type of production	Measuring unit	Production	Sold/delivered	Production value
14.14.24.80	Women's or girls' negligees, bathrobes, dressing gowns, singlets, vests, briefs and panties (including boxer shorts), of man-made fibres (excluding knitted or crocheted)	0	p/st	quantity 166 243	<b>quantity</b> 258 732	sold / fee paid 886
14.14.24.80	Women's or girls' negligees, bathrobes, dressing gowns, singlets, vests, briefs and panties (including boxer shorts), of man-made fibres (excluding knitted or crocheted)	1	p/st	124 287	124 287	327
14.14.24.89	Women's or girls' singlets, vests, briefs, panties, negligees, bathrobes, dressing gowns and similar articles, of textiles (excluding cotton, man-made fibres, knitted or crocheted)	1	p/st	1 340	1 340	7
14.14.25	Brassieres, girdles, corsets, bra not knitted or crocheted	aces, suspen	ders, garters	and similar arti	cles and parts the	ereof, whether or
14.14.25.30	Brassieres	0+1	p/st	268 877	275 262	2 375
14.14.25.30	Brassieres	0	p/st	84 347	90 732	1 186
14.14.25.30	Brassieres	1	p/st	184 530	184 530	1 189
14.14.3	T-shirts, singlets and other ve	sts, knitted o	or crocheted			
14.14.30	T-shirts, singlets and other ve	sts, knitted o	or crocheted			
14.14.30.00	T-shirts, singlets and vests, knitted or crocheted	0+1	p/st	206 120	205 808	542
14.14.30.00	T-shirts, singlets and vests, knitted or crocheted	0	p/st	50 340	50 028	381
14.14.30.00	T-shirts, singlets and vests, knitted or crocheted	1	p/st	155 780	155 780	161
14.19	Other wearing apparel and ac	cessories				
14.19.1	Babies' garments, tracksuits a	nd other gai	rments, cloth	ing accessories	and parts, knitted	l or crocheted
14.19.11	Babies' garments and clothing	accessories	, knitted or c	rocheted		
14.19.11.00	Babies' garments and clothing accessories, knitted or crocheted including vests, rompers, underpants, stretch- suits, gloves or mittens or mitts, outerwear (for children of height <= 86 cm)	0	p/st	89 369	90 047	444
14.19.12	Tracksuits, ski suits, swimwea	and other <u>c</u>	jarments, kni	itted or crochete	ed	
14.19.12.10	Track-suits, of knitted or crocheted textiles	0	p/st	166	455	18
14.19.12.50	Women's or girls' swimwear, of knitted or crocheted textiles	1	p/st	0	0	0

 $^{\rm D}$  Volume sold for regular production | Volume delivered for production under contract  $^{\rm 2}$  Sold value for regular production | Value of provision paid for production under contract

**PRODCOM results, 2020** 

Code	Product and activity	Type of	Measuring	Production	Sold/delivered	Production value			
14.19.12.90	Other garments, knitted or crocheted (including bodies	production 0	unit kg	quantity 131 983	quantity 131 983	sold / fee paid 7 812			
	with a proper sleeve)	• •			• •	•••••			
14.19.19	Other made-up clothing acces	sories and p	oarts of garmo	ents or of clothi	ng accessories, kr	hitted or crocheted			
14.19.19.60	Clothing accessories and parts thereof, of knitted or crocheted textiles (excluding gloves, mittens, shawls, scarves, mufflers, mantillas and veils)	0+1	p/st	38 796	38 796	174			
14.19.19.60	Clothing accessories and parts thereof, of knitted or crocheted textiles (excluding gloves, mittens, shawls, scarves, mufflers, mantillas and veils)	0	p/st	13 943	13 943	58			
14.19.19.60	Clothing accessories and parts thereof, of knitted or crocheted textiles (excluding gloves, mittens, shawls, scarves, mufflers, mantillas and veils)	1	p/st	24 853	24 853	116			
14.19.2	Babies' garments, other garme	ents and oth	er clothing a	ccessories, of te	xtile fabric, not k	nitted or crocheted			
14.19.21	Babies' garments and clothing accessories, of textile fabric, not knitted or crocheted								
14.19.21.50	Babies clothing and accessories, of textiles, not knitted or crocheted (for children of height <= 86 cm) including vests, rompers, underpants, stretch-suits, gloves, mittens and outerwear (excluding sanitary towels and napkins and similar articles)	0+1	p/st	105 441	176 932	690			
14.19.21.50	Babies clothing and accessories, of textiles, not knitted or crocheted (for children of height <= 86 cm) including vests, rompers, underpants, stretch-suits, gloves, mittens and outerwear (excluding sanitary towels and napkins and similar articles)	0	p/st	94 429	165 920	554			
14.19.21.50	Babies clothing and accessories, of textiles, not knitted or crocheted (for children of height <= 86 cm) including vests, rompers, underpants, stretch-suits, gloves, mittens and outerwear (excluding sanitary towels and napkins and similar articles)	1	p/st	11 012	11 012	136			
14.19.22	Tracksuits, ski suits and swimv	vear; other <u>c</u>	garments of t	extile fabric, no	t knitted or croch	eted			
14.19.22.10	Other men's or boys' apparel n.e.c., including tracksuits and jogging suits (excluding waistcoats, ski-suits, knitted or crocheted)	0+1	p/st	2 270 866	2 270 866	4 435			

Code	Product and activity	Type of	Measuring	Production	Sold/delivered	<b>Production value</b>
coue		production	unit	quantity	quantity	sold / fee paid
14.19.22.10	Other men's or boys' apparel n.e.c., including tracksuits and jogging suits (excluding waistcoats, ski-suits, knitted or crocheted)	0	p/st	9 257	9 257	278
14.19.22.10	Other men's or boys' apparel n.e.c., including tracksuits and jogging suits (excluding waistcoats, ski-suits, knitted or crocheted)	1	p/st	2 261 609	2 261 609	4 157
14.19.22.20	Other women's or girls' apparel n.e.c., including tracksuits and jogging suits (excluding waistcoats, ski-suits, knitted or crocheted)	0+1	p/st	6 811	6 811	16
14.19.22.20	Other women's or girls' apparel n.e.c., including tracksuits and jogging suits (excluding waistcoats, ski-suits, knitted or crocheted)	0	p/st	20	20	1
14.19.22.20	Other women's or girls' apparel n.e.c., including tracksuits and jogging suits (excluding waistcoats, ski-suits, knitted or crocheted)	1	p/st	6 791	6 791	15
14.19.22.40	Men's or boys' swimwear (excluding of knitted or crocheted textiles)	1	p/st	95 814	95 814	383
14.19.22.50	Women's or girls' swimwear (excluding of knitted or crocheted textiles)	0	p/st	11 628	12 794	195
14.19.23	Handkerchiefs, shawls, scarve garments or of clothing acces		-		• •	ccessories; parts of
14.19.23.33	Shawls, scarves, mufflers, mantillas, veils and the like (excluding articles of silk or silk waste, knitted or crocheted)	0+1	p/st	178	273	2
14.19.23.33	Shawls, scarves, mufflers, mantillas, veils and the like (excluding articles of silk or silk waste, knitted or crocheted)	0	p/st	178	273	2
14.19.23.33	Shawls, scarves, mufflers, mantillas, veils and the like (excluding articles of silk or silk waste, knitted or crocheted)	1	p/st	0	0	0
14.19.23.58	Ties, bow ties and cravats, of silk or silk waste (excluding knitted or crocheted)	0	p/st	0	34	1
14.19.23.70	Gloves, mittens and mitts (excluding knitted or crocheted)	0	ра	38	38	0
14.19.3	Clothing accessories of leathe textile fabrics	r; garments	made up of f	elt or non-wover	ns; garments mad	le up of coated
14.19.31	Clothing accessories of leathe	r or of comp	osition leath	er, except sports	gloves	
14.19.31.80	Belts and bandoliers, of leather or composition leather	0+1	p/st	22 340	27 019	319

 $^{\rm D}$  Volume sold for regular production | Volume delivered for production under contract  $^{\rm 2}$  Sold value for regular production | Value of provision paid for production under contract

**PRODCOM results, 2020** 

Code	Product and activity	Type of production	Measuring unit	Production	Sold/delivered	Production value	
14.19.31.80	Belts and bandoliers, of leather	production 0	p/st	quantity 16 840	quantity 21 519	sold / fee paid 300	
14.19.31.80	or composition leather Belts and bandoliers, of leather	1	p/st	5 500	5 500	19	
14.19.31.90	or composition leather Clothing accessories of leather or composition leather (excluding gloves, mittens and mitts, belts and bandoliers)	0	p/st	100	100	3	
14.19.32	Garments made up of felt or n	on-wovens,	textile fabric	s impregnated o	or coated		
14.19.32.00	Garments made up of felt or non-wovens, textile fabrics impregnated or coated	0	p/st	14 503	14 503	210	
14.19.4	Hats and headgear						
14.19.41	Hat forms, hat bodies and hoo assembling strips of any mate		ateaux and r	nanchons of felt,	; hat shapes, plait	ed or made by	
14.19.41.30	Hat-forms, hat bodies and hoods, plateaux and manchons of felt (including slit manchons) (excluding those blocked to shape, those with made brims)	1	p/st	13 511	13 511	25	
14.19.42	Hats and other headgear, of fe crocheted or made up from lac					, or knitted or	
14.19.42.70 <b>14.19.43</b>	Hats and other headgear, knitted or crocheted or made- up from lace, felt or other textile fabric in the piece (but not in strips); hair-nets of any material Other headgear, except headg headbands, linings, covers, ha						
	Other headgear (except	troundation	is, nat frame	s, peaks and chil	nstraps, for head	jear	
14.19.43.00	headgear of rubber or of plastics, safety headgear and asbestos headgear); headbands, linings, covers, hat foundations, hat frames, peaks and chinstraps, for headgear	0+1	p/st	963 550	963 498	648	
14.19.43.00	Other headgear (except headgear of rubber or of plastics, safety headgear and asbestos headgear); headbands, linings, covers, hat foundations, hat frames, peaks and chinstraps, for headgear	0	p/st	933 718	933 666	553	
14.19.43.00	Other headgear (except headgear of rubber or of plastics, safety headgear and asbestos headgear); headbands, linings, covers, hat foundations, hat frames, peaks and chinstraps, for headgear	1	p/st	29 832	29 832	95	
14.3	Knitted and crocheted appare	1					
14.31	Knitted and crocheted hosiery	,					

Type of production: 0 - Regular production | 1 - Production under contract

continued in 000 KM Sold/delivered Production value Measuring Production Type of Code **Product and activity** production unit quantity sold / fee paid quantity 14.31.10 Panty hose, tights, stockings, socks and other hosiery, knitted or crocheted Panty hose and tights, of knitted or crocheted synthetic 14.31.10.33 0 87 050 81 792 160 p/st fibres, measuring per single yarn < 67 decitex Panty hose and tights, of knitted or crocheted synthetic p/st 14.31.10.35 0 515 355 512 748 1 594 fibres, measuring per single yarn >= 67 decitex Pantyhose and tights of textile materials, knitted or crocheted 14.31.10.37 (excl. graduated compression 22 000 0 p/st 20 280 26 hosiery, those of synthetic fibres and hosiery for babies) Women's full-length or kneelength knitted or crocheted 14.31.10.50 1 ра 46 019 089 46 019 089 5 424 hosiery, measuring per single yarn < 67 decitex Knitted or crocheted hosiery and footwear (including socks; excluding women's full-length/ 14.31.10.90 knee-length hosiery, measuring 16 392 0 7 293 930 7 279 956 pa <67decitex, panty-hose and tights, footwear with applied soles) 14.39 Other knitted and crocheted apparel 14.39.1 Jerseys, pullovers, cardigans, waistcoats and similar articles, knitted or crocheted 14.39.10 Jerseys, pullovers, cardigans, waistcoats and similar articles, knitted or crocheted Men's or boys' jerseys, pullovers, sweatshirts, waistcoats and cardigans, of wool or fine 14.39.10.31 1 67 170 67 170 504 animal hair (excluding jerseys p/st and pullovers containing >= 50 % of wool and weighing >= 600 g) Women's or girls' jerseys, pullovers, sweatshirts, waistcoats and cardigans, 14.39.10.32 of wool or fine animal hair 110 395 110 395 885 1 p/st (excluding jerseys and pullovers containing >= 50 % of wool and weighing  $\geq 600$  g) Women's or girls' jerseys, pullovers, sweatshirts, waistcoats and cardigans, of 14.39.10.62 5 4 9 0 5 4 9 0 50 1 p/st cotton (excluding lightweight fine knit roll, polo or turtle neck jumpers and pullovers) Men's or boys' jerseys, pullovers, sweatshirts, waistcoats and cardigans, of man-made fibres 14.39.10.71 8 780 8 7 8 0 20 1 p/st (excluding lightweight fine knit roll, polo or turtle neck jumpers and pullovers)

<sup>1)</sup> Volume sold for regular production | Volume delivered for production under contract <sup>2)</sup> Sold value for regular production | Value of provision paid for production under contract Type of production:

0 - Regular production | 1 - Production under contract

**PRODCOM results, 2020** 

Code	Product and activity	Type of	Measuring	Production	Sold/delivered	<b>Production value</b>
Code		production	unit	quantity	quantity	sold / fee paid
14.39.10.72	Women's or girls' jerseys, pullovers, sweatshirts, waistcoats and cardigans, of man-made fibres (excluding lightweight fine knit roll, polo or turtle neck	1	p/st	7 756	7 756	81
15	jumpers and pullovers) Leather and related products					
15.1	Tanned and dressed leather; lo	uggage, han	dbags, sadd	lerv and harness	: dressed and dve	ed fur
15.11	Tanned and dressed leather; d		-			
15.11.1	Tanned or dressed fur skins					
15.11.10	Tanned or dressed fur skins					
15.11.10.30	Tanned or dressed whole furskins, not assembled, of rabbit, hare or lamb	0+1	p/st	64 858	64 858	1 419
15.11.10.30	Tanned or dressed whole furskins, not assembled, of rabbit, hare or lamb	0	p/st	303	303	9
15.11.10.30	Tanned or dressed whole furskins, not assembled, of rabbit, hare or lamb	1	p/st	64 555	64 555	1 410
15.11.10.50	Tanned or dressed furskins or skins (excluding rabbit, hare or lamb)	0	p/st	121 337	119 034	16 135
15.11.3	Leather, of bovine or equine a	nimals, with	out hair			
15.11.31	Leather, of bovine animals, wi	thout hair o	n, whole			
15.11.31.00	Leather, of bovine animals, without hair, whole	0	kg	4 159 024	3 531 602	5 984
15.11.4	Leather of sheep, goat or swin	e, without h	air			
15.11.41	Sheep or lamb skin leather, wi	thout wool	on			
15.11.41.30	Sheep or lamb skin leather without wool on, tanned but not further prepared (excluding chamois leather)	0	kg	8 713	9311	29
15.12	Luggage, handbags and the li	ke, saddlery	and harness			
15.12.1	Saddlery and harness; luggag	e, handbags	and the like	; other articles o	f leather	
15.12.11	Saddlery and harness for any a	animal, of a	ny material			
15.12.11.10	Saddlery and harness for any animal made from any material (including riding whips and crops and their parts, traces, leads, kneepads, muzzles, saddle cloths, dog coats)	0	p/st	54 508	54 664	1 213
15.12.12	Luggage, handbags and the li vulcanised fibre or paperboar					
15.12.12.10	Trunks, suitcases, vanity cases, briefcases, school satchels and similar containers of leather, composition leather, patent leather, plastics, textile materials, aluminium or other materials	0	p/st	31 938	32 177	533

continued		Type of	Moscuring	Production	Sold/delivered	in 000 KM Production value
Code	Product and activity	Type of production	Measuring unit	quantity	quantity	sold / fee paid
15.12.12.20	Handbags of leather, composition leather, patent leather, plastic sheeting, textile materials or other materials (including those without a handle)	0+1	p/st	22 516	22 895	823
15.12.12.20	Handbags of leather, composition leather, patent leather, plastic sheeting, textile materials or other materials (including those without a handle)	0	p/st	4 446	4 825	312
15.12.12.20	Handbags of leather, composition leather, patent leather, plastic sheeting, textile materials or other materials (including those without a handle)	1	p/st	18 070	18 070	511
15.12.12.30	Articles normally carried in pocket or handbag	0+1	p/st	24 754	26 607	875
15.12.12.30	Articles normally carried in pocket or handbag	0	p/st	19 427	21 280	650
15.12.12.30	Articles normally carried in pocket or handbag	1	p/st	5 327	5 327	225
15.12.12.50	Cases and containers, n.e.c.	0+1	p/st	337 983	337 980	2 362
15.12.12.50	Cases and containers, n.e.c.	0	p/st	336 746	336 743	2 062
15.12.12.50	Cases and containers, n.e.c.	1	p/st	1 237	1 237	300
15.12.13	Watch straps (except metal), v	atch bands	and watch b	racelets and part	ts thereof	
15.12.13.00	Watch straps, bands, bracelets and parts thereof (including of leather, composition leather or plastic; excluding of precious metal, metal or base metal clad/plated with precious metal)	0	p/st	193	244	6
15.12.19	Other articles of leather or co	•		ling articles used	l in machinery or	mechanical
15.12.19.60	appliances or for other techni Articles of leather or of composition leather, n.e.c.	0	<b>c.</b> kg	451 371	451 371	49 619
15.2	Footwear					
15.20	Footwear					
15.20.1	Footwear other than sports ar	nd protective	e footwear a	nd orthopaedic s	hoes	
15.20.11	Waterproof footwear, with ou a protective metal toe-cap	ter soles and	uppers of r	ubber or plastics	, other than footv	vear incorporating
15.20.11.00	Waterproof footwear, with uppers in rubber or plastics (excluding incorporating a protective metal toecap)	0+1	ра	7 239 770	7 239 770	11 070
15.20.11.00	Waterproof footwear, with uppers in rubber or plastics (excluding incorporating a protective metal toecap)	0	ра	28 800	28 800	264

 $^{\rm 1)}$  Volume sold for regular production |Volume delivered for production under contract  $^{\rm 2)}$  Sold value for regular production |Value of provision paid for production under contract

**PRODCOM results, 2020** 

Code	Product and activity	Type of	Measuring	Production	Sold/delivered	<b>Production value</b>
Coue		production	unit	quantity	quantity	sold / fee paid
15.20.11.00	Waterproof footwear, with uppers in rubber or plastics (excluding incorporating a protective metal toecap)	1	ра	7 210 970	7 210 970	10 806
15.20.12	Footwear with outer soles and	l uppers of r	ubber or plas	stics, other than	waterproof or sp	orts footwear
15.20.12.10	Sandals with rubber or plastic outer soles and uppers (including thong-type sandals, flip flops)	1	ра	2 419 255	2 419 255	6 904
15.20.12.31	Town footwear with rubber or plastic uppers	0	ра	936 688	923 971	9 627
15.20.12.37	Slippers and other indoor footwear with rubber or plastic outer soles and plastic uppers (including bedroom and dancing slippers, mules)	0	ра	37 270	38 695	472
15.20.13	Footwear with uppers of leath toe-cap and miscellaneous sp			twear, footwear	incorporating a p	protective metal
15.20.13.30	Footwear with a wooden base and leather uppers (including clogs) (excluding with an inner sole or a protective metal toe- cap)	0	ра	55 098	53 114	2 593
15.20.13.51	Men's town footwear with leather uppers (including boots and shoes; excluding waterproof footwear, footwear with a protective metal toe- cap)	0+1	ра	226 124	226 895	15 175
15.20.13.51	Men's town footwear with leather uppers (including boots and shoes; excluding waterproof footwear, footwear with a protective metal toe- cap)	0	ра	76 623	77 394	4 568
15.20.13.51	Men's town footwear with leather uppers (including boots and shoes; excluding waterproof footwear, footwear with a protective metal toe- cap)	1	pa	149 501	149 501	10 606
15.20.13.52	Women's town footwear with leather uppers (including boots and shoes; excluding waterproof footwear, footwear with a protective metal toe- cap)	0+1	pa	4 250 828	4 247 573	63 077
15.20.13.52	Women's town footwear with leather uppers (including boots and shoes; excluding waterproof footwear, footwear with a protective metal toe- cap)	0	ра	755 102	792 709	20 919

Code	Product and activity	Type of	Measuring	Production	Sold/delivered	Production value
15.20.13.52	Women's town footwear with leather uppers (including boots and shoes; excluding waterproof footwear, footwear with a protective metal toe- cap)	production 1	unit pa	quantity 3 495 726	quantity 3 454 864	sold / fee paid 42 158
15.20.13.53	Children's town footwear with leather uppers (including boots and shoes; excluding waterproof footwear, footwear with a protective metal toe- cap)	0+1	pa	383 264	383 264	7 523
15.20.13.53	Children's town footwear with leather uppers (including boots and shoes; excluding waterproof footwear, footwear with a protective metal toe- cap)	0	pa	158 424	158 424	5 730
15.20.13.53	Children's town footwear with leather uppers (including boots and shoes; excluding waterproof footwear, footwear with a protective metal toe- cap)	1	pa	224 840	224 840	1 793
15.20.13.61	Men's sandals with leather uppers (including thong type sandals, flip flops)	0+1	ра	131 601	131 596	692
15.20.13.61	Men's sandals with leather uppers (including thong type sandals, flip flops)	0	ра	3 790	3 785	162
15.20.13.61	Men's sandals with leather uppers (including thong type sandals, flip flops)	1	ра	127 811	127 811	530
15.20.13.62	Women's sandals with leather uppers (including thong type sandals, flip flops)	0+1	ра	422 552	422 552	2 248
15.20.13.62	Women's sandals with leather uppers (including thong type sandals, flip flops)	0	ра	8 980	8 980	245
15.20.13.62	Women's sandals with leather uppers (including thong type sandals, flip flops)	1	ра	413 572	413 572	2 003
15.20.13.63	Children's sandals with leather uppers (including thong type sandals, flip flops)	1	ра	5 200	5 200	47
15.20.13.70	Slippers and other indoor footwear with rubber, plastic or leather outer soles and leather uppers (including dancing and bedroom slippers, mules)	0+1	ра	347 556	347 556	2 242
15.20.13.70	Slippers and other indoor footwear with rubber, plastic or leather outer soles and leather uppers (including dancing and bedroom slippers, mules)	0	ра	208	208	5

 $^{\rm 0}$  Volume sold for regular production | Volume delivered for production under contract  $^{\rm 2}$  Sold value for regular production | Value of provision paid for production under contract

**PRODCOM results, 2020** 

	Product and activity	Type of production	Measuring unit	Production quantity	Sold/delivered	Production value sold / fee paid
15.20.13.70	Slippers and other indoor footwear with rubber, plastic or leather outer soles and leather uppers (including dancing and bedroom slippers, mules)	1	ра	347 348	quantity 347 348	2 237
15.20.13.80	Footwear with wood, cork or other outer soles and leather uppers (excluding outer soles of rubber, plastics or leather)	1	ра	75 600	75 600	568
15.20.14	Footwear with uppers of textil	e materials,	other than s	ports footwear		
15.20.14.45	Footwear with rubber, plastic or leather outer soles and textile uppers (excluding slippers and other indoor footwear, sports footwear)	0+1	ра	2 192 630	2 192 630	8 814
15.20.14.45	Footwear with rubber, plastic or leather outer soles and textile uppers (excluding slippers and other indoor footwear, sports footwear)	0	ра	52 930	52 930	155
15.20.14.45	Footwear with rubber, plastic or leather outer soles and textile uppers (excluding slippers and other indoor footwear, sports footwear)	1	ра	2 139 700	2 139 700	8 659
15.20.2	Sports footwear					
15.20.21	Tennis shoes, basketball shoes	s, gym shoes	s, training sho	oes and the like		
15.20.21.00	Sports footwear with rubber or plastic outer soles and textile uppers (including tennis shoes, basketball shoes, gym shoes, training shoes and the like)	1	ра	558 103	558 103	16 426
15.20.29	Other sports footwear, except	snow-ski fo	otwear and s	kating boots		
15.20.29.00	Other sports footwear, except snow-ski footwear and skating boots	1	ра	1 555 426	1 555 426	3 645
15.20.3	Protective and other footwear	n.e.c.				
15.20.31	Footwear incorporating a prot	ective meta	l toe-cap			
15.20.31.50	Footwear with rubber, plastic or leather outer soles and leather uppers, and with a protective metal toe-cap		ра	4 002	3 902	285
15.20.31.50	Footwear with rubber, plastic or leather outer soles and leather uppers, and with a protective metal toe-cap	0	ра	4 002	3 902	285
	Footwear with rubber, plastic or leather outer soles and leather		22	0	0	C
15.20.31.50	uppers, and with a protective metal toe-cap	1	ра			

C-1		Type of	Measuring	Production	Sold/delivered	<b>Production value</b>		
Code	Product and activity	production	unit	quantity	quantity	sold / fee paid		
15.20.32.00	Wooden footwear, miscellaneous special footwear and other footwear n.e.c.	0	ра	492	492	1		
15.20.4	Parts of footwear of leather; removable insoles, heel cushions and similar articles; gaiters, leggings and similar articles, and parts thereof							
15.20.40	Parts of footwear of leather; removable insoles, heel cushions and similar articles; gaiters, leggings and similar articles, and parts thereof							
15.20.40.20	Leather uppers and parts thereof of footwear (excluding stiffeners)	0+1	ра	6 544 224	6 566 823	87 490		
15.20.40.20	Leather uppers and parts thereof of footwear (excluding stiffeners)	0	ра	1 554 987	1 576 344	24 049		
15.20.40.20	Leather uppers and parts thereof of footwear (excluding stiffeners)	1	ра	4 989 237	4 990 479	63 441		
15.20.40.50	Uppers and parts thereof of footwear (excluding stiffeners, of leather)	1	ра	1 765 395	1 763 998	13 999		
15.20.40.80	Parts of footwear (excluding uppers) other materials	0	p/st	154 792	154 792	39		
16	Wood and of products of woo	d and cork, e	xcept furnit	ure; articles of st	raw and plaiting	materials		
16.1	Wood, sawn and planed							
16.10	Wood, sawn and planed							
16.10.1	Wood, sawn or chipped lengthwise, sliced or peeled, of a thickness > 6 mm; railway or tramway sleepers of wood not impregnated							
16.10.11	Wood, sawn or chipped length	nwise, sliced	or peeled, of	f a thickness > 6	mm,of coniferous	wood		
16.10.11.34	Spruce wood (Picea abies Karst.), fir wood (Abies alba Mill.) sawn or chipped lengthwise, sliced or peeled, of a thickness > 6 mm	0	m³	573 061	539 085			
	Pine wood (Pinus sylvestris L.)					156 071		
16.10.11.36	sawn or chipped lengthwise, sliced or peeled, of a thickness > 6 mm	0	m³	3 173	789			
16.10.11.36	sawn or chipped lengthwise, sliced or peeled, of a thickness	0	m³ m³	3 173 31 746	789 31 197	156 071 194 10 395		
	sawn or chipped lengthwise, sliced or peeled, of a thickness > 6 mm Coniferous wood sawn or chipped lengthwise, sliced or peeled, of a thickness of > 6 mm (excl. spruce "Picea abies Karst.", silver fir "Abies alba Mill."	0	m³	31 746	31 197	194 10 395		
16.10.11.38	sawn or chipped lengthwise, sliced or peeled, of a thickness > 6 mm Coniferous wood sawn or chipped lengthwise, sliced or peeled, of a thickness of > 6 mm (excl. spruce "Picea abies Karst.", silver fir "Abies alba Mill." and pine "Pinus sylvestris L.")	0	m³	31 746	31 197	194 10 395		

 $^{\rm 1)}$  Volume sold for regular production |Volume delivered for production under contract  $^{\rm 2)}$  Sold value for regular production |Value of provision paid for production under contract

#### INDUSTRIAL PRODUCTION IN BOSNIA AND HERZEGOVINA **PRODCOM results, 2020**

Code	Product and activity	Type of	Measuring	Production	Sold/delivered	Production value		
	Oak blocks, strips or friezes for	production	unit	quantity	quantity	sold / fee paid		
16.10.12.77	parquet or wood block flooring, planed but not assembled (excluding continuously shaped)	0	m²	582 511	433 682	16 038		
16.10.13	Railway or tramway sleepers (	cross-ties) o	f wood, not i	mpregnated				
16.10.13.00	Railway or tramway sleepers (cross-ties) of wood, not impregnated	0	m³	164	120	211		
16.10.2	Wood continuously shaped along any of its edges or faces; wood wool; wood flour; wood in chips or particles							
16.10.21	Wood, continuously shaped al					or parquet		
	flooring, not assembled, and b	eadings and	d mouldings)	, of coniferous v	vood			
16.10.21.10	Coniferous wood continuously shaped (including strips and friezes for parquet flooring, not assembled)	0	kg	3 093 831	3 007 368	3 846		
16.10.23	Wood, continuously shaped along any of its edges or faces (including strips and friezes for parquet flooring, not assembled, and beadings and mouldings), of other wood							
	Wood, incl. strips and friezes	eaungs and	a moulaings)					
16.10.23.00	for parquet flooring, not assembled, continuously shaped "tongued, grooved, rebated, chamfered, V-jointed beaded, moulded, rounded or the like" along any of its edges, ends or faces, whether or not planed, sanded or end-jointed (excl. coniferous wood and bamboo)	0	kg	1 975 251	1 913 936	4 481		
16.10.24	Wood wool; wood flour							
16.10.24.00	Wood wool; wood flour	0	kg	942 573	938 742	27		
16.10.25	Wood in chips or particles							
16.10.25.03	Coniferous wood in chips or particles	0	kg	12 633 903	12 739 516	948		
16.10.25.05	Non-coniferous wood in chips or particles	0	kg	6 361 334	5 230 965	632		
16.10.3	Wood in the rough; railway or tramway sleepers (cross-ties) of wood, impregnated or otherwise treated							
16.10.31	Wood in the rough, treated with paint, stains, creosote or other preservatives							
16.10.31.16	Wood in the rough, treated with paint, stains, creosote or other preservatives	0	m³	7 486	6 802	4 087		
16.10.32	Railway or tramway sleepers (cross-ties) of wood, impregnated							
16.10.32.00	Railway or tramway sleepers (cross-ties) of impregnated wood	0	m³	12 023	9 695	12 343		
16.10.39	Other wood in the rough, including split poles and pickets							
16.10.39.00	Other wood in the rough, including split poles and pickets	0	m³	35 190	35 831	4 705		
16.10.9	Drying, impregnation or chem manufacturing of wood, sawn			f timber; sub-co	ntracted operatio	ons as part of		

**PRODCOM results, 2020** 

Code	Product and activity	Type of production	Measuring unit	Production	Sold/delivered	Production value sold / fee paid		
16.10.91	Drying, impregnation or chem	1		quantity f timber	quantity	sold / lee paid		
10.10.91			int services o					
16.10.91.00	Treatment; impregnation and preservation of wood (including seasoning and drying)	0+1	m³	15 992	5 471	2 283		
16.10.91.00	Treatment; impregnation and preservation of wood (including seasoning and drying)	0	m³	15 942	5 421	2 275		
16.10.91.00	Treatment; impregnation and preservation of wood (including seasoning and drying)	1	m³	50	50	8		
16.2	Products of wood, cork, straw and plaiting materials							
16.21	Veneer sheets and wood-base	d panels						
16.21.1	Plywood, veneered panels and similar laminated wood; particle boards and similar boards of wood or other ligneous materials							
16.21.12	Particle board							
16.21.12.00	Particle board, of wood	0	m³	12 156	12 133	18 148		
16.21.15	Fibreboard of wood or other ligneous materials							
16.21.15.29	Medium density fibreboard (MDF), of wood or other ligneous materials, whether or not bonded with resins or other organic substances, of a thickness exceeding 9 mm	0	m²	136 875	137 163	2 065		
16.21.16	Other plywood, veneered pan	els and simi	lar laminateo	l wood, of conife	erous wood			
16.21.16.00	Other plywood, veneered panels and similar laminated wood, of coniferous wood	0	m³	2 983	2 663	2 391		
16.21.18	Other plywood, veneered panels and similar laminated wood, of other wood							
16.21.18.00	Other plywood, veneered panels and similar laminated wood, of other wood	0	m³	24 230	24 209	21 311		
16.21.2	Veneer sheets; sheets for plywood; densified wood							
16.21.21	Densified wood, in blocks, plates, strips or profile shapes							
16.21.21.00	Densified wood, in blocks, plates, strips or profile shapes	0	m³	64 773	62 266	96 552		
16.21.22	Veneer sheets and sheets for plywood and other wood sawn lengthwise, sliced or peeled, of a thickness <= 6 mm of coniferous wood							
16.21.22.10	Veneer sheets and sheets for plywood and other wood sawn lengthwise, sliced or peeled, of a thickness <= 6 mm of coniferous wood	0	m³	3 988	3 788	7 366		
		Veneer sheets and sheets for plywood and other wood sawn lengthwise, sliced or peeled, of a thickness <= 6 mm of other wood						

**PRODCOM results, 2020** 

Code	Product and activity	Type of	Measuring	Production	Sold/delivered	Production value	
16.21.24.00	Veneer sheets and sheets for plywood and other wood sawn lengthwise, sliced or peeled, of a thickness <= 6 mm of other wood than coniferous or tropical wood	production 0	unit	quantity 10 443	quantity 10 319	sold / fee paid 8 787	
16.22	Assembled parquet floors		11				
16.22.1	Assembled parquet panels						
16.22.10	Assembled parquet panels						
16.22.10.30	Assembled parquet panels of wood for mosaic floors	0	m²	217 792	206 121	2 510	
16.22.10.60	Assembled parquet panels of wood (excluding those for mosaic floors)	0	m²	621 596	580 235	38 885	
16.23	Other builders' carpentry and	joinery					
16.23.1	Builders' joinery and carpentr	y (except pro	efabricated b	ouildings), of wo	od		
16.23.11	Windows, French windows and their frames, doors and their frames and thresholds, of wood						
16.23.11.10	Windows, french windows and their frames, of wood	0+1	p/st	15 990	15 708	11 930	
16.23.11.10	Windows, french windows and their frames, of wood	0	p/st	15 841	15 559	11 715	
16.23.11.10	Windows, french windows and their frames, of wood	1	p/st	149	149	215	
16.23.11.50	Doors and their frames and thresholds, of wood	0	p/st	74 704	74 061	24 759	
16.23.12	Shuttering for concrete constr	uctional wo	rk, shingles a	and shakes, of w	ood		
16.23.12.00	Shuttering for concrete constructional work, shingles and shakes, of wood	0	kg	6 866 740	6 789 885	9 570	
16.23.19	Builders' joinery and carpentr	y, of wood, r	n.e.c.				
16.23.19.00	Builders' joinery and carpentry of wood (excluding windows, french windows and doors, their frames and thresholds, parquet panels, shuttering for concrete constructional work, shingles and shakes)	0	kg	253 721	222 842	477	
16.23.2	Prefabricated wooden buildin	gs					
16.23.20	Prefabricated wooden buildin	gs					
16.23.20.00	Prefabricated buildings of wood	0	m²	35 696	35 851	25 037	
16.24	Wooden containers						
16.24.1	Wooden containers						
16.24.11	Pallets, box pallets and other	oad boards	of wood				
16.24.11.33	Flat pallets and pallet collars of wood	0	p/st	982 802	967 718	10 033	
16.24.11.35	Box pallets and load boards of wood (excluding flat pallets)	0	p/st	417 667	416 257	3 653	

Type of production: 0 - Regular production | 1 - Production under contract

Code	Product and activity	Type of production	Measuring unit	Production quantity	Sold/delivered quantity	Production value sold / fee paid		
16.24.13	Other wooden containers and			quantity	quantity	sold / lee paid		
16.24.13.20	Cases, boxes, crates, drums and similar packings of wood (excluding cable drums)	0	kg	153 514	170 434	189		
16.24.13.50	Cable-drums of wood	0	kg	2 315 736	2 383 127	5 582		
16.29	Other products of wood; artic	les of cork, s	traw and pla	iting materials				
16.29.1	Other products of wood							
16.29.11	Tools, tool bodies, tool handles, broom or brush bodies and handles, blocks for the manufacture of smoking pipes, boot or shoe lasts and trees, of wood							
16.29.11.30	Tools, tool bodies and handles and broom or brush bodies and handles of wood; boot and shoe lasts and trees of wood	0	kg	153 911	142 033	572		
16.29.13	Wood marquetry and inlaid w other ornaments, of wood	ood, cases fo	or jewellery o	or cutlery and sir	nilar articles of w	ood, statuettes and		
16.29.13.00	Wood marquetry and inlaid wood; caskets and cases for jewellery or cutlery and similar articles; statuettes and other ornaments; coat or hat racks; office letter trays, ash trays, pen-trays, ink stands	0	kg	0	0	(		
16.29.14	Wooden frames for paintings, photographs, mirrors or similar objects and other articles of wood							
16.29.14.20	Wooden frames for paintings, photographs, mirrors or similar objects	0	m	135 155	131 548	898		
16.29.14.91	Other articles of wood (excluding pallet collars and wooden coffins)	0	p/st	1 627 422	1 568 421	23 436		
16.29.15	Pellets and briquettes, of pres	sed and agg	lomerated w	rood and vegeta	ble waste and scr	ар		
16.29.15.00	Pellets and briquettes of pressed and agglomerated wood and of wood waste and scrap	0	kg	201 784 274	200 432 261	55 130		
16.29.2	Articles of cork, straw or othe	r plaiting ma	terials; bask	et ware and wick	erwork			
16.29.25	Manufactures of straw, of esp	arto or of oth	ner plaiting r	naterials; basket	ware and wicker	work		
16.29.25.00	Manufactures of straw, of esparto or of other plaiting materials; basket ware and wickerwork	0	kg	150 016	154 016	1 393		
17	Paper and paper products							
17.1	Pulp, paper and paperboard							
17.11	Pulp							
17.11.1	Pulps of wood or other fibrou	s cellulosic m	naterial					
17.11.12	Chemical wood pulp, soda or	sulphate, oth	ner than diss	olving grades				
17.11.12.00	Chemical wood pulp, soda or sulphate, other than dissolving grades	0	kg 90 % sdt	77 405 740	0	C		

 $^{\rm D}$  Volume sold for regular production | Volume delivered for production under contract  $^{\rm 2}$  Sold value for regular production | Value of provision paid for production under contract

continued in 000 KM Sold/delivered **Production value** Measuring Production Type of Code **Product and activity** production quantity sold / fee paid unit quantity 17.12 Paper and paperboard 17.12.1 Newsprint, handmade paper and other uncoated paper or paperboard for graphic purposes 17.12.11 Newsprint, in rolls or sheets 0 274 410 255 499 438 17.12.11.00 Newsprint in rolls or sheets kg Paper and paperboard used as a base for photo-sensitive, heat-sensitive or electro-sensitive paper; 17.12.13 carbonising base paper; wallpaper base Paper and paperboard used as a base for photo-sensitive, 17.12.13.00 heat-sensitive or electro-0 kg 1 403 206 1 417 706 5 5 2 7 sensitive paper; carbonising base paper; wallpaper base 17.12.14 Other paper and paperboard for graphic purposes Graphic paper, paperboard : mechanical fibres <= 10 %, 17.12.14.39 0 64 335 64 520 90 kg weight  $\geq 40 \text{ g/m}^2 \text{ but } \leq 150$  $q/m^2$ , sheets 17.12.2 Toilet or facial tissue stock, towel or napkin stock, cellulose wadding and webs of cellulose fibres 17.12.20 Toilet or facial tissue stock, towel or napkin stock, cellulose wadding and webs of cellulose fibres Cellulose wadding for household or sanitary purposes, in rolls of a width 17.12.20.30 > 36 cm or in rectangular 0 2 0 3 4 2 0 3 4 17 kq (including square sheets) with at least one side > 36 cm in an unfolded state Creped paper and webs of cellulose fibres for household/ sanitary purposes, in rolls, 17.12.20.55 width > 36 cm, rectangular 0 0 kg 0 0 sheets min. one side > 36 cm in unfolded state, weight <= 25 g/ m<sup>2</sup>/ply Paper stock for household : 17.12.20.90 0 25 838 726 21 192 389 40 307 kg others 17.12.3 Containerboard 17.12.31 Kraftliner, unbleached, uncoated Uncoated, unbleached kraftliner in rolls or sheets (excluding for writing, printing 17.12.31.00 0 kg 0 0 0 or other graphic purposes, punch card stock and punch card tape paper) 17.12.34 **Recycled fluting and other fluting** Recycled fluting and other 17.12.34.00 0 kg 6 561 331 4 253 742 2 597 fluting 17.12.35 Testliner (recycled liner board) Uncoated testliner (recycled 17.12.35.20 liner board), weight <= 150 g/ 0 3 547 450 1 368 770 833 kg m<sup>2</sup>, in rolls or sheets

Type of production: 0 - Regular production | 1 - Production under contract

Code	Product and activity	Type of production	Measuring unit	Production quantity	Sold/delivered quantity	Production value sold / fee paid		
17.12.4	Uncoated paper	production	unt	quantity	quantity	sold / lee paid		
17.12.41	Uncoated kraft paper; sack kra	oft namer cre	aned or crink	led				
	Uncoated, unbleached sack	int puper, cre	.peu or ermit					
17.12.41.20	kraft paper (excluding for writing, printing or other graphic purposes, punch card stock and punch card tape paper)	0	kg	40 828 830	42 315 530	47 811		
17.12.41.40	Uncoated sack kraft paper (excluding unbleached, for writing, printing or other graphic purposes, punch card stock and punch card tape paper)	0	kg	26 767 218	25 582 095	30 695		
17.12.41.60	Uncoated kraft paper and paperboard weighing <= 150 g/m <sup>2</sup> (excluding kraftliner, sack kraft paper, for writing, printing and other graphic purposes, etc.)	0	kg	7 869 318	6 470 270	9 805		
17.12.43	Filter paper and paperboard;	felt paper						
17.12.43.30	Uncoated filter paper and paperboard in rolls or sheets	0	kg	0	0	0		
17.12.43.60	Uncoated felt paper and paperboard in rolls or sheets	0	kg	1 208 190	1 244 570	2 170		
17.12.5	Uncoated paperboard (other than that of a kind used for writing, printing or other graphic purposes)							
17.12.51	Uncoated, inside grey paperb	oard						
17.12.51.10	Uncoated, inside grey paperboard	0	kg	8 427 060	6 176 940	3 390		
17.12.59	Other uncoated paperboard	·	'					
17.12.59.10	Other uncoated paperboard	0	kg	24 096	23 246	53		
17.12.7	Processed paper and paperbo	ard						
17.12.77	Paper, paperboard, cellulose v coloured or printed, in rolls or		webs of cell	ulose fibres, coa	ted, impregnated	l, covered, surface		
17.12.77.80	Other paper, paperboard, coated, n.e.c.	0	kg	23 196	17 696	333		
17.12.78	Inside grey paperboard (other coated with kaolin or with oth			for writing, prin	iting or other gra	phic purposes),		
17.12.78.20	Kraft paper and paperboard, coated on one or both sides with kaolin or other inorganic substances, in rolls or in square or rectangular sheets, of any size (excluding that for writing, printing or other graphic purposes; paper and paperboard bleached uniformly in the mass and containing > 95 % chemically processed wood fibres by weight in relation to the total fibre content)		kg	0	0	0		

 $^{\rm 0}$  Volume sold for regular production | Volume delivered for production under contract  $^{\rm 2}$  Sold value for regular production | Value of provision paid for production under contract

continued in 000 KM Production Sold/delivered Production value Measuring Type of Code **Product and activity** production quantity sold / fee paid unit quantity Other paperboard (other than that of a kind used for writing, printing or other graphic purposes), coated 17.12.79 with kaolin or with other inorganic substances Paper/paperboard in rolls or sheets, coated on one/both sides with kaolin or other 17.12.79.70 inorganic substances excluding 0 kq 3 1 3 2 3 083 5 of a kind used for any graphic purposes, multi-ply paper/ paperboard Articles of paper and paperboard 17.2 17.21 Corrugated paper and paperboard and containers of paper and paperboard 17.21.1 Corrugated paper and paperboard and containers of paper and paperboard 17.21.11 Corrugated board, in rolls or sheets Corrugated paper and 17.21.11.00 0 kg 7 565 760 7 285 980 8 6 2 7 paperboard in rolls or sheets 17.21.12 Sacks and bags of paper Sacks and bags, with a base width  $\geq 40$  cm, of paper, 17.21.12.30 0 ka 8716735 8 087 591 19 051 paperboard, cellulose wadding or webs of cellulose fibres Sacks and bags of paper, paperboard, cellulose wadding 17.21.12.50 or webs of cellulose fibres 0 kg 3 492 337 3 443 585 10 153 (excluding those with a base width >= 40 cm) 17.21.13 Cartons, boxes and cases, of corrugated board or corrugated paperboard Cartons, boxes and cases, 17.21.13.00 of corrugated paper or 0 16 107 882 17 698 745 38718 kg paperboard 17.21.14 Folding cartons, boxes and cases, of non-corrugated paper or paperboard Folding cartons, boxes and 17.21.14.00 cases of non-corrugated paper 0 kg 5 138 063 5 138 804 10776 or paperboard 17.21.15 Box files, letter trays, storage boxes and similar articles of a kind used in offices, shops or the like, of paper Other packaging containers, 17.21.15.30 0 39 500 39 500 397 kg including record sleeves, n.e.c. Box files, letter trays, storage boxes and similar articles of 17.21.15.50 0 2 649 127 2 646 049 8 1 7 6 kg paper or paperboard of a kind used in offices, shops or the like 17.22 Household and sanitary goods and toilet requisites 17.22.1 Household and toilet paper and paper products Toilet paper, handkerchiefs, cleansing or facial tissues and towels, tablecloths and serviettes, of paper pulp, 17.22.11 paper, cellulose wadding or webs of cellulose fibres **Toilet** paper 17.22.11.20 0 kg 21 041 522 21 227 157 61 634 Handkerchiefs and cleansing or facial tissues of paper pulp, 0 831 052 3 702 17.22.11.40 798 218 kg paper, cellulose wadding or webs of cellulose fibres

<b>C</b> -1		Type of	Measuring	Production	Sold/delivered	<b>Production value</b>
Code	Product and activity	production	unit	quantity	quantity	sold / fee paid
17.22.11.60	Hand towels of paper pulp, paper, cellulose wadding or webs of cellulose fibres	0	kg	5 298 681	5 012 606	16 741
17.22.11.80	Tablecloths and serviettes of paper pulp, paper, cellulose wadding or webs of cellulose fibres	0	kg	636 073	692 314	3 074
17.22.12	Sanitary towels and tampons, of apparel and clothing access					
17.22.12.10	Sanitary towels and tampons, napkins and napkin liners for babies and similar sanitary articles, of wadding	0	kg	5 522 608	5 306 653	34 228
17.22.12.20	Sanitary towels, tampons and similar articles of paper pulp, paper, cellulose wadding or webs of cellulose fibres	0	kg	742 834	708 702	8 298
17.22.12.30	Napkins and napkin liners for babies and similar sanitary articles of paper pulp, paper, cellulose wadding or webs of cellulose fibers, (excluding toilet paper, sanitary towels, tampons and similar articles)	0	kg	6 798 154	6 873 717	22 983
17.22.12.40	Wadding; other articles of wadding	0	kg	474 175	477 293	1 670
17.22.13	Trays, dishes, plates and cups	and the like,	of paper or	paperboard		
17.22.13.00	Trays, dishes, plates, cups and the like of paper or paperboard	0	kg	0	0	0
17.23	Paper stationery					
17.23.1	Paper stationery					
17.23.12	Envelopes, letter cards, plain wallets and writing compendi					rd; boxes, pouches,
17.23.12.30	Envelopes of paper or paperboard	0	kg	9 583	6 713	7
17.23.13	Registers, account books, bin	ders, forms a	nd other art	icles of stationer	y, of paper or pap	perboard
17.23.13.13	Registers, account books, order books and receipt books, of paper or paperboard	0	kg	245 617	246 058	1 291
17.23.13.15	Notebooks, letter pads, memorandum pads, of paper or paperboard	· 0	kg	577 507	598 031	2 748
17.23.13.17	Diaries, of paper or paperboard	0	kg	80 650	73 750	590
17.23.13.19	Engagement books, address books, telephone number books and copy books, of paper or paperboard (excluding diaries)	· 0	kg	28 644	28 719	418
17.23.13.30	Exercise books, of paper or paperboard	0	kg	25 836	25 233	133
	Binders, folders and file covers,				83 236	

 $^{\rm 1)}$  Volume sold for regular production |Volume delivered for production under contract  $^{\rm 2)}$  Sold value for regular production |Value of provision paid for production under contract

**PRODCOM results, 2020** 

<b>C</b> 1		Type of	Measuring	Production	Sold/delivered	<b>Production value</b>
Code	Product and activity	production	unit	quantity	quantity	sold / fee paid
17.23.13.70	Manifold business forms and interleaved carbon sets, of paper or paperboard	0	kg	288 549	290 468	1 626
17.23.13.80	Albums for samples, collections, stamps or photographs, of paper or paperboard	0	kg	145 000	140 000	560
17.23.13.90	Blotting pads and book covers, of paper or paperboard	0	kg	752	729	39
17.23.14	Other paper and paperboard, embossed or perforated	of a kind us	ed for writing	g or printing or o	other graphic pur	poses, printed,
17.23.14.00	Other paper and paperboard, of a kind used for writing or printing or other graphic purposes, printed, embossed or perforated	0	kg	15 440	15 440	91
17.29	Other articles of paper and pa	perboard				
17.29.1	Other articles of paper and pa	perboard				
17.29.11	Labels of paper or paperboard	I				
17.29.11.20	Self-adhesive printed labels of paper or paperboard	0	kg	107 788	107 056	1 061
17.29.11.40	Printed labels of paper or paperboard (excluding self- adhesive)	0	kg	382 386	382 426	2 094
17.29.11.60	Self-adhesive labels of paper or paperboard (excluding printed)	0	kg	126 192	131 083	1 050
17.29.11.80	Labels of paper or paperboard (excluding printed, self- adhesive)	0	kg	1 237	1 237	5
17.29.19	Cigarette paper; bobbins, spo paper and paperboard n.e.c.	ols, cops and	d similar supj	ports; filter pape	er and paperboard	d; other articles of
17.29.19.10	Cigarette paper in rolls of a width <= 5 cm or in the form of booklets or tubes	0	kg	48 743	48 743	1 781
17.29.19.55	Rolls, sheets and dials of paper or paperboard, printed for self- recording apparatus	0	kg	286 599	313 377	1 654
17.29.19.85	Other articles of paper and paperboard n.e.c.	0	kg	178 877	181 027	1 436
18	Printing and reproduction ser	vices of reco	orded media			
18.1	Printing services and services	related to p	rinting			
18.11	Newspaper printing services					
18.11.1	Newspaper printing services					
18.11.10	Newspaper printing services					
18.11.10.00	Printed newspapers, journals and periodicals, appearing at least four times a week	0+1	kg	2 128 504	2 128 504	5 693
18.11.10.00	Printed newspapers, journals and periodicals, appearing at least four times a week	0	kg	1 221 578	1 221 578	3 253
18.11.10.00	Printed newspapers, journals and periodicals, appearing at least four times a week	1	kg	906 926	906 926	2 440

Code	Product and activity	Type of production	Measuring unit	Production quantity	Sold/delivered quantity	Production value sold / fee paid		
18.12	Other printing services	production	unit	quantity	quantity	solu / lee palu		
18.12.1	Other printing services							
	Printing services for postage s	tamps, taxa	tion stamps,	documents of ti	tles, smart cards,	cheques and other		
18.12.11	security papers and the like		•••					
18.12.11.00	Printed new stamps, stamp- impressed paper, cheque forms, banknotes, etc.	0	kg	212 393	212 393	2 124		
18.12.12	Printing services for advertising catalogues, prospects, posters and other printed advertising							
18.12.12.30	Printed commercial catalogues	0	kg	174 538	176 941	760		
18.12.12.50	Printed trade advertising material (excluding commercial catalogues)	0	kg	544 413	544 413	2 112		
18.12.13	Printing services for journals a	and periodic	als, appearin	g less than four	times a week			
18.12.13.00	Printed newspapers, journals and periodicals, appearing less than four times a week	0	kg	530 668	531 507	2 693		
18.12.14	Printing services for books, m	aps, hydrogr	aphic or simi	ilar charts of all	kinds, pictures, d	esigns and		
	photographs, postcards Printed books, brochures,							
18.12.14.07	leaflets and similar printed matter, in single sheets	0	kg	2 252 885	2 503 304	8 013		
18.12.14.14	Printed books, brochures, leaflets and similar printed matter (excluding in single sheets)	0	kg	11 253 915	11 260 516	44 296		
18.12.14.21	Printed children's picture, drawing or colouring books Printed cards bearing personal	0	kg	1 749	1 749	14		
18.12.14.56	greetings, messages or announcements, whether or not illustrated, with or without envelopes or trimmings	0	kg	8 670	8 670	28		
18.12.14.63	Printed pictures, designs and photographs	0	kg	121	121	4		
18.12.16	Printing services directly onto	materials of	her than pap	per	II			
18.12.16.10	Printing onto textiles	0	kg	11 733	11 733	215		
18.12.16.20	Printing onto materials other than fabric or paper	1	kg	985	985	2 938		
18.12.19	Other printing services n.e.c.							
18.12.19.10	Printed calendars of any kind, including calendar blocks	0	kg	144 505	144 966	2 367		
18.12.19.90	Other printed matter, n.e.c.	0+1	kg	1 739 265	1 748 307	21 798		
18.12.19.90	Other printed matter, n.e.c.	0	kg	1 557 494	1 566 536	20 488		
18.12.19.90	Other printed matter, n.e.c.	1	kg	181 771	181 771	1 310		
18.13	Pre-press and pre-media servi	ices	I					
18.13.1	Pre-press services							
18.13.10	Pre-press services							

**Type of production: 0** - Regular production | **1** - Production under contract

**PRODCOM results, 2020** 

Code	Product and activity	Type of production	Measuring unit	Production quantity	Sold/delivered quantity	Production value sold / fee paid
18.13.10.00	Composition, plate-making services, typesetting and phototypesetting	0	ef. hrs	47 286	47 286	706
18.13.3	Ancillary services related to p	rinting	11			I
18.13.30	Ancillary services related to p	rinting				
18.13.30.00	Other graphic services	0+1	ef. hrs	37 593	37 593	1 093
18.13.30.00	Other graphic services	0	ef. hrs	34 309	34 309	765
18.13.30.00	Other graphic services	1	ef. hrs	3 284	3 284	328
18.14	Binding and related services					
18.14.1	Binding and related services					
18.14.10	Binding and related services					
18.14.10.10	Bookbinding and finishing of books and similar articles (folding, assembling, stitching, glue, cutting, cover laying)	0	ef. hrs	2 390	2 390	35
18.14.10.30	Binding and finishing of brochures, magazines, catalogues, samples and advertising literature including folding, assembling, stitching, gluing, cutting, cover laying	0	ef. hrs	2 390	2 390	36
18.14.10.50	Binding and finishing including finishing of printed paper/ cardboard excluding finishing of books, brochures, magazines, catalogues, samples, advertising literature	, 0	ef. hrs	2 021	2 021	24
19	Coke and refined petroleum p	oroducts				
19.1	Coke oven products					
19.10	Coke oven products					
19.10.1	Coke and semi-coke of coal, o	f lignite or of	f peat; retort	carbon		
19.10.10	Coke and semi-coke of coal, o	f lignite or of	f peat; retort	carbon		
19.10.10.30	Coke-oven coke (obtained from the carbonization of coking coal, at high temperature), gas-works coke (by-product of gas-works plants)	0	t	784 230	429 459	174 121
19.10.2	Tar distilled from coal, lignite	or peat; othe	er mineral tar	rs		
19.10.20	Tar distilled from coal, lignite	or peat; othe	er mineral tar	rs		
19.10.20.00	Tar (mixture of aromatic and aliphatic constituents, usually obtained from the distillation of coal, lignite or peat)	, O	t	18 607	18 306	5 573
19.2	Refined petroleum products					
19.20	Refined petroleum products					

Type of production: 0 - Regular production | 1 - Production under contract

**PRODCOM results, 2020** 

Code	Product and activity	Type of	Measuring unit	Production	Sold/delivered	Production value		
19.20.2	Fuel oil and gas; lubricating oi	production	unit	quantity	quantity	sold / fee paid		
19.20.21	Motor spirit (gasoline) Motor gasoline, with >= 95							
19.20.21.50	octane	0	t	20	0	C		
19.20.23	White spirit							
19.20.23.30	Refined raw materials (primary extraction and petrol), lightweight semi distillate for use in the refinery	0	t	0	0	C		
19.20.26	Gas oils							
19.20.26.50	Gas diesel fuel (diesel for motor vehicles, petroleum distillate, 180oC to 380oC, which is used for road / rail transport)	0	t	0	0	C		
19.20.26.70	Gas oil (petroleum distillate, 180oC to 380oC, for heating and steam production)	0	t	0	0	C		
19.20.28	Fuel oils n.e.c.							
19.20.28.30	Refined raw materials (medium petroleum oils, semi-distillates for use in the refinery)	0	t	0	953	899		
19.20.29	Lubricating petroleum oils; heavy preparations n.e.c.							
19.20.29.51	Motor oils	0	t	3 479	3 668	11 168		
19.20.29.52	Other oils and lubricants	0	t	14 194	11 040	17 153		
19.20.3	Petroleum gases and other ga	seous hydro	carbons, exc	ept natural gas				
19.20.31	Propane and butane, liquefied	1						
19.20.31.20	Petroleum gas (mixture of light hydrocarbons, maintained in liquid form under high pressure)	0	t	271	255	384		
19.20.4	Other petroleum products							
19.20.41	Petroleum jelly; paraffin wax;	petroleum a	nd other wa	xes				
19.20.41.00	Lubricating waxes and greases	0	t	264	278	1 296		
19.20.42	Petroleum coke; petroleum bi	tumen and o	ther residue	s of petroleum c	oils			
19.20.42.50	Petroleum bitumen (black or dark brown solid and semi- solid thermo-plastic material with waterproofing and self adhesive properties.)	0	t	188	192	202		
20	Chemicals and chemical produ	ucts						
20.1	Basic chemicals, fertilisers and	l nitrogen co	mpounds, p	lastics and synth	netic rubber in pri	mary forms		
20.11	Industrial gases							
20.11.1	Industrial gases							

**Type of production: 0** - Regular production | **1** - Production under contract

Code	Product and activity	Type of	Measuring	Production	Sold/delivered	Production value
20.11.11	Hydrogen, argon, rare gases, i	production	unit oxygen	quantity	quantity	sold / fee paid
20.11.11.20	Argon	0	m <sup>3</sup>	4 237 333	4 231 820	5 906
20.11.11.60	Nitrogen	0	m <sup>3</sup>	4 262 289	4 259 762	2 642
20.11.11.70	Oxygen	0	m <sup>3</sup>	100 426 540	100 364 167	9 642
20.11.11.90	Other rare gases (neon, krypton and xenon)		m <sup>3</sup>	3 872	4 540	44
20.11.12	Carbon dioxide and other inor	rganic oxyge	n compound	ds of non-metals		
20.11.12.30	Carbon dioxide	0	kg	20 602 031	20 626 730	4 554
20.12	Dyes and pigments		5			
20.12.1	Oxides, peroxides and hydrox	ides				
20.12.19	Other metal oxides, peroxides		ides			
20.12.19	Iron oxides and hydroxides;		ues			
20.12.19.10	earth colours containing 70 % or more by weight of combined iron evaluated as Fe2O3	0	kg	16 184 000	16 955 000	492
20.13	Other inorganic basic chemica	ls				
20.13.2	Chemical elements n.e.c.; inor	ganic acids a	nd compou	nds		
20.13.25	Oxides, hydroxides and perox	ides; hydrazi	ne and hydr	oxylamine and t	heir inorganic sal	ts
20.13.25.70	Aluminium hydroxide	0	kg Al₂O₃	383 818 176	186 976 164	87 246
20.13.4	Sulphides, sulphates; nitrates,	, phosphates	and carbon	ates		
20.13.41	Sulphides, sulphites and sulpl	nates				
20.13.41.50	Sulphates of aluminium	0	kg	1 984 000	1 925 000	339
20.13.43	Carbonates					
20.13.43.20	Sodium hydrogencarbonate (sodium bicarbonate)	0	kg	105 240 000	108 266 587	46 481
20.13.43.40	Calcium carbonate (precipitated)	0	kg	985 000	985 000	41
20.13.43.95	Other carbonates n.e.s.	0	kg	418 230 000	408 077 426	157 438
20.13.5	Salts of other metals					
20.13.52	Inorganic compounds n.e.c., in	ncluding dist	illed water;	amalgams other	than amalgams o	f precious metals
20.13.52.50	Distilled and conductivity water and water of similar purity	0	kg	1 023 975	870 348	344
20.13.6	Other inorganic basic chemica	lls n.e.c.				
20.13.62	Cyanides, cyanide oxides and perborates; other salts of inor				and thiocyanates;	silicates; borates;
20.13.62.70	Double or complex silicates	0	kg	43 584 031	43 422 174	36 113
20.14	Other organic basic chemicals	,			I	

Type of production: 0 - Regular production | 1 - Production under contract

Code	Product and activity	Type of production	Measuring unit	Production quantity	Sold/delivered quantity	Production value sold / fee paid		
20.14.31	Industrial monocarboxylic fat				quantity	solu / lee palu		
20.14.31.50	Industrial tall oil fatty acids	0	kg	1 766 051	1 891 181	1 659		
20.14.32	Saturated acyclic monocarbox		_					
20.14.32.71	Acetic acid	0	kg	1 084 870	1 128 438	1 963		
	Unsaturated monocarboxylic,		-					
20.14.33	derivatives Acrylic acid and its salts and							
20.14.33.10	other monocarboxylic acid	0	kg	75 470	75 470	83		
20.14.33.87	Maleic anhydride	0	kg	7 239 000	7 432 000	13 164		
20.14.6	Ethers, organic peroxides, epoxides, acetals and hemiacetals; other organic compounds							
20.14.62	Ketone and quinone function	compounds						
20.14.62.11	Acetone	0	kg	3 139	3 919	27		
20.14.7	Miscellaneous basic organic c	hemical proc	ducts					
20.14.72	Wood charcoal							
20.14.72.00	Wood charcoal whether or not agglomerated (including shell or nut charcoal)	0	kg	16 884 366	16 043 123	13 163		
20.14.73	Oils and other products of the distillation of high temperature coal tar, and similar products							
20.14.73.20	Benzol (benzene), toluol (toluene) and xylol (xylenes)	0	kg	809 000	854 000	525		
20.14.73.90	Other oils and oil products, n.e.c.	0	kg	16 665	16 700	29		
20.14.74	Undenatured ethyl alcohol of	alcoholic str	ength by vol	ume of >= 80%				
20.14.74.00	Undenatured ethyl alcohol of an alcoholic strength by volume >= 80 % (important: excluding alcohol duty)	0	I	449 499	230 895	1 444		
20.14.75	Ethyl alcohol and other spirits	, denatured,	of any stren	gth				
20.14.75.00	Denatured ethyl alcohol and other denatured spirits; of any strength	0	I	116 063	115 762	1 418		
20.15	Fertilisers and nitrogen comp	ounds						
20.15.3	Nitrogenous fertilisers, miner	al or chemica	al					
20.15.31	Urea							
20.15.31.30	Urea containing > 45 % by weight of nitrogen on the dry anhydrous product (excluding in tablets or similar forms or in packages of a weight of <= 10 kg)	0	kg N	211 255	211 930	90		
20.15.39	Other nitrogenous fertilisers a	and mixtures	s n.e.c.					
20.15.39.90	Mineral or chemical fertilisers, nitrogenous, n.e.c.	0	kg N	29 958 000	26 976 000	5 866		
	Fertilisers n.e.c.							

 $^{\rm 0}$  Volume sold for regular production | Volume delivered for production under contract  $^{\rm 2}$  Sold value for regular production | Value of provision paid for production under contract

**PRODCOM results, 2020** 

Code	Product and activity	Type of production	Measuring unit	Production quantity	Sold/delivered quantity	Production value sold / fee paid		
20.15.71	Fertilisers containing three nu					sold / lee paid		
20.15.71.00	Mineral or chemical fertilisers containing the three fertilising elements nitrogen, phosphorus and potassium (excluding those in tablets or similar forms, or in packages with a gross weight of <= 10 kg)	0	kg	1 942 645	2 078 120	1 790		
20.15.8	Animal or vegetable fertilisers	s n.e.c.	''		'			
20.15.80	Animal or vegetable fertilisers	s n.e.c.						
20.15.80.00	Animal or vegetable fertilisers	0	kg	5 579 516	5 367 598	1 841		
20.16	Plastics in primary forms							
20.16.1	Polymers of ethylene, in prima	ary forms						
20.16.10	Polymers of ethylene, in prima	ary forms						
20.16.10.50	Polyethylene having a specific gravity of >= 0,94, in primary forms	0	kg	178 976	168 050	524		
20.16.2	Polymers of styrene, in primar	y forms						
20.16.20	Polymers of styrene, in primary forms							
20.16.20.35	Expansible polystyrene, in primary forms	0	kg	12 140 356	12 120 417	37 472		
20.16.3	Polymers of vinyl chloride or c	of other halo	genated olef	îns, in primary f	orms			
20.16.30	Polymers of vinyl chloride or c	of other halo	genated olef	îns, in primary f	orms			
20.16.30.25	Plasticised polyvinyl chloride mixed with any other substance, in primary forms	0	kg	59 156	62 910	55		
20.16.4	Polyacetals, other polyethers esters and other polyesters, in			mary forms; pol	ycarbonates, alky	d resins, polyallyl		
20.16.40	Polyacetals, other polyethers a esters and other polyesters, in	and epoxide	resins, in pri	mary forms; pol	ycarbonates, alky	d resins, polyallyl		
20.16.40.15	Polyethylene glycols and other polyether alcohols, in primary forms	0	kg	1 025 228	911 000	2 264		
20.16.40.20	Polyethers, in primary forms (excluding polyacetals, polyether alcohols)	0	kg	28 200	32 924	294		
20.16.40.62	Polyethylene terephthalate in primary forms having a viscosity number of >= 78 ml/g	0	kg	218 669	209 919	334		
20.16.40.64	Other polyethylene terephthalate in primary forms	0	kg	5 305 234	3 406 623	9 065		
20.16.5	Other plastics in primary form	s; ion excha	ngers		I			
20.16.56	Other amino-resins, phenolic	resins and p	olyurethane	s, in primary forr	ns			
20.16.56.70	Polyurethanes, in primary forms	0	kg	4 331 108	4 189 245	19 942		
20.2	Pesticides and other agrocher	nical produc	ts					
20.20	Pesticides and other agrochemical products							

 $^{\rm 1)}$  Volume sold for regular production | Volume delivered for production under contract  $^{\rm 2)}$  Sold value for regular production | Value of provision paid for production under contract

**PRODCOM results, 2020** 

Code	Product and activity	Type of	Measuring	Production	Sold/delivered	Production value
20.20.1	Pesticides and other agrocher	production	unit	quantity	quantity	sold / fee paid
			.15			
20.20.11	Insecticides		len o et			
20.20.11.00	Insecticides	0	kg act. subst.	11 701	12 402	17
20.20.14	Disinfectants					
20.20.14.30	Disinfectants based on quaternary ammonium salts put up in forms or packings for retail sale or as preparations or articles (excluding hazardous pesticides)	0	kg act. subst.	469 104	395 713	2 521
20.20.14.90	Disinfectants put up in forms or packings for retail sale or as preparations or articles (excluding those based on quaternary ammonium salts, those based on halogenated compounds and those being hazardous pesticides)	0	kg act. subst.	29 932	23 342	919
20.20.19	Other pesticides and other ag	rochemical p	oroducts			
20.20.19.80	Rodenticides and other plant protection products put up for retail sale or as preparations or articles (excluding insecticides, fungicides, herbicides, disinfectants and hazardous pesticides)	0	kg act. subst.	102 029	101 606	366
20.3	Paints, varnishes and similar o	oatings, prii	nting ink and	mastics		
20.30	Paints, varnishes and similar o	oatings, prii	nting ink and	mastics		
20.30.1	Paints and varnishes based or	polymers				
20.30.11	Paints and varnishes based or	n acrylic or vi	inyl polymer	s, in an aqueous	medium	
20.30.11.50	Paints and varnishes, based on acrylic or vinyl polymers dispersed or dissolved in an aqueous medium (including enamels and lacquers)	0	kg	5 284 058	5 238 925	4 068
20.30.11.70	Other paints, varnishes dispersed or dissolved in an aqueous medium	0	kg	958 261	1 120 443	1 129
20.30.12	Paints and varnishes based or	n polyesters,	acrylic or vir	yl polymers, in a	a non-aqueous m	edium; solutions
20.30.12.25	Paints and varnishes, based on polyesters dispersed/dissolved in a non-aqueous medium, weight of the solvent > 50 % of the weight of the solution including enamels and lacquers	0	kg	4 025	4 025	17
20.30.12.50	Other paints and varnishes based on acrylic or vinyl polymers	0	kg	81 385	64 902	118
20.30.12.70	Paints and varnishes: solutions n.e.c.	0	kg	2 144 862	2 140 339	3 076

 $^{\rm D}$  Volume sold for regular production | Volume delivered for production under contract  $^{\rm 2}$  Sold value for regular production | Value of provision paid for production under contract

**PRODCOM results, 2020** 

Code	Product and activity	Type of	Measuring	Production	Sold/delivered	Production value		
20.30.12.90	Other paints and varnishes based on synthetic polymers	production 0	unit kg	quantity 2 429 402	quantity 2 316 587	sold / fee paid		
	n.e.c.		_					
20.30.2	Other paints and varnishes and	d related pr	oducts; artist	ts' colour and pr	inting ink			
20.30.22	Other paints and varnishes; pr	epared drie	rs					
20.30.22.13	Oil paints and varnishes (including enamels and lacquers)	0	kg	649 547	613 778	2 399		
20.30.22.55	Painters' fillings	0	kg	145 185	129 480	88		
20.30.22.60	Non-refractory surfacing preparations for façades, indoor walls, floors, ceilings or the like	0	kg	696 838	678 488	608		
20.30.22.73	Organic composite solvents and thinners used in conjunction with coatings and inks; based on butyl acetate (excluding printing inks)	0	kg	66 053	65 836	103		
20.4	Soap and detergents, cleaning	and polishi	ing preparati	ons, perfumes a	nd toilet prepara	tions		
20.41	Soap and detergents, cleaning	and polishi	ng preparati	ons				
20.41.2	Organic surface-active agents, except soap							
20.41.20	Organic surface-active agents, except soap							
20.41.20.90	Organic surface-active agents (excluding soap, anionic, cationic, non-ionic)	0	kg	15 000	15 000	33		
20.41.3	Soap, washing and cleaning pr	eparations						
20.41.31	Soap and organic surface-activ wovens, impregnated, coated				ioap; paper, wado	ling, felt and non-		
20.41.31.20	Soap and organic surface- active products in bars, etc., n.e.c.	0	kg	949 524	935 162	2 151		
20.41.32	Detergents and washing prepa	arations						
20.41.32.40	Surface-active preparations, whether or not containing soap, p.r.s. (excluding those for use as soap)	0	kg	8 833 002	9 165 639	11 235		
20.41.32.50	Washing preparations and cleaning preparations, with or without soap, p.r.s. including auxiliary washing preparations excluding those for use as soap, surface-active preparations	0	kg	13 134 539	13 521 636	19 345		
20.41.32.60	Surface-active preparations, whether or not containing soap, n.p.r.s. (excluding those for use as soap)	0	kg	2 778 152	2 685 464	5 774		
20.41.32.70	Washing preparations and cleaning preparations, with or without soap, n.p.r.s. including auxiliary washing preparations excluding those for use as soap, surface-active preparations	0	kg	491 560	447 336	933		

**PRODCOM results, 2020** 

continued		Type of	Measuring	Production	Sold/delivered	in 000 KN Production value			
Code	Product and activity	production	unit	quantity	quantity	sold / fee paid			
20.41.4	Odoriferous preparations and	waxes							
20.41.41	Preparations for perfuming o	r deodorisin	g rooms						
20.41.41.00	Preparations for perfuming or deodorising rooms	0	kg	194 275	202 264	1 994			
20.41.43	Polishes and creams, for foot	wear, furnitu	re, floors, co	achwork, glass o	r metal				
20.41.43.50	Polishes, creams and similar preparations, for the maintenance of wooden furniture, floors or other woodwork (excluding artificial and prepared waxes)	0	kg	515 332	468 472	806			
20.41.43.89	Other polishes, creams and similar preparations, n.e.c.	0	kg	1 041 515	1 138 737	1 581			
20.41.44	Scouring pastes and powders	and other so	ouring prep	arations					
20.41.44.00	Scouring pastes and powders and other scouring preparations	0	kg	83 381	79 835	221			
20.42	Perfumes and toilet preparati	ons							
20.42.1	Perfumes and toilet preparations								
20.42.15	Beauty, make-up or skin-care preparations (including sun tan preparations) n.e.c.								
20.42.15.00	Beauty, make-up and skin care preparations including suntan (excluding medicaments, lip and eye make-up, manicure and pedicure preparations, powders for cosmetic use and talcum powder)	0	kg	155 999	78 555	3 005			
20.42.16	Shampoos, hair lacquers, prej	parations for	permanent	waving or straig	htening				
20.42.16.30	Shampoos	0	kg	1 676 125	1 593 427	3 175			
20.42.16.50	Preparations for permanent waving or straightening of hair	0	kg	72 000	72 000	338			
20.42.19	Shaving preparations; person cosmetic or toilet preparation		ts and antipo	erspirants; bath	preparations; oth	er perfumery,			
20.42.19.15	Soap and organic surface- active products in bars, etc., for toilet use	0	kg	1 811 193	1 731 343	3 095			
20.5	Other chemical products								
20.51	Explosives								
20.51.1	Prepared explosives; safety fu	ıses; percuss	ion or deton	ating gaps; ignit	ers; electric deto	nators; fireworks			
20.51.11	Propellant powders and prep	ared explosiv	ves						
20.51.11.50	Prepared explosives (excluding propellant powders)	0	kg	5 062 228	4 552 802	6 486			
20.51.12	Safety fuses; detonating fuses	s; caps; ignite	ers; electric o	letonators	1				
20.51.12.50	Safety fuses; detonating fuses	0	km	45 979	43 216	3 278			
20.51.12.70	Percussion or detonating caps; igniters and electric detonators	0	p/st	940 060 808	908 786 501	50 940			

 $^{\rm 0}$  Volume sold for regular production | Volume delivered for production under contract  $^{\rm 2}$  Sold value for regular production | Value of provision paid for production under contract

continued in 000 KM **Production value** Production Sold/delivered Type of Measuring **Product and activity** Code production sold / fee paid unit quantity quantity 20.51.2 Matches 20.51.20 Matches Matches (excluding Bengal 20.51.20.00 matches and other pyrotechnic 0 kg 32 208 36 391 114 products) 20.52 Glues 20.52.1 Glues 20.52.10 Glues Prepared glues and other 20.52.10.80 0 52 655 282 50 312 810 20 921 kg prepared adhesives, n.e.c. 20.53 **Essential oils** 20.53.1 **Essential oils** 20.53.10 **Essential oils** Essential oils 0 1 2 4 4 1 1 9 9 987 20.53.10.20 kg Concentrates of essential oils in 20.53.10.50 0 kg 11 1 39 13 287 244 fats... aqueous distillates, etc. 20.59 Other chemical products n.e.c. 20.59.2 Chemically modified animal or vegetable fats and oils; inedible mixtures of animal or vegetable fats or oils 20.59.20 Chemically modified animal or vegetable fats and oils; inedible mixtures of animal or vegetable fats or oils Animal or vegetable fats and 20.59.20.00 0 49 6 57 49 450 495 kg oils chemically modified 20.59.4 Lubricating preparations; additives; anti-freezing preparations 20.59.41 Lubricating preparations Lubricating preparations not containing petroleum oil or bituminous mineral oils, 20.59.41.79 excluding the ones used for 0 47 650 47 650 123 kg treatment of textiles, leather, hides, furskins or other materials 20.59.43 Hydraulic brake fluids; anti-freezing preparations and prepared de-icing fluids Hydraulic brake fluids and other prepared liquids for hydraulic transmission; not containing or 20.59.43.30 0 337 140 338 400 761 kg containing < 70 % by weight of petroleum oils or oils obtained from bituminous mineral Anti-freezing preparations and 20.59.43.50 0 4 146 229 3 783 998 5 163 kg prepared de-icing fluids 20.59.5 **Miscellaneous chemical products** Pickling preparations; fluxes; prepared rubber accelerators; compound plasticisers and stabilisers for 20.59.56 rubber or plastics; catalytic preparations n.e.c.; mixed alkylbenzenes and mixed alkylnaphthalenes n.e.c. 20.59.56.30 1 200 1 2 2 0 3 Prepared rubber accelerators 0 kg 20.59.59 Miscellaneous other chemical products n.e.c.

**Type of production: 0** - Regular production | **1** - Production under contract

Code	Product and activity	Type of production	Measuring unit	Production quantity	Sold/delivered quantity	Production value sold / fee paid			
20.59.59.40	Anti-scaling and similar compounds	0	kg	Quantity 0	quantity 0				
20.59.59.67	Fire-proofing, water-proofing and similar protective preparations used in the building industry	0	kg	13 250	13 980	42			
20.59.59.94	Other chemical products, n.e.c.	0	kg	2 949 361	2 951 446	11 531			
21	Basic pharmaceutical products and pharmaceutical preparations								
21.1	Basic pharmaceutical product	S							
21.10	Basic pharmaceutical product	S							
21.10.2	Lysine, glutamic acid and thei	-		onium salts and h	ydroxides; phos	phoaminolipids;			
21.10.20	amides and their derivatives a Lysine, glutamic acid and thei			onium salts and	hydroxides; phos	phoaminolipids;			
21.10.20	amides and their derivatives a								
21.10.20.40	Quaternary ammonium salts and hydroxides; lecithins and other phosphoaminolipids, whether or not chemically defined	0	kg	153 597	153 597	282			
21.10.5	Provitamins, vitamins and hormones; glycosides and vegetable alkaloids and their derivatives; antibiotics								
21.10.54	Antibiotics								
21.10.54.00	Antibiotics	0	kg	1 000	1 008	3 956			
21.2	Pharmaceutical preparations			,					
21.20	Pharmaceutical preparations								
21.20.1	Medicaments								
21.20.11	Medicaments, containing pen	icillins or oth	er antibiotio	CS .					
21.20.11.60	Medicaments of penicillins, streptomycins or derivatives thereof, in doses or p.r.s.	0	kg	85 053	67 005	5 252			
21.20.11.80	Medicaments of other antibiotics, p.r.s.	0	kg	66 413	73 095	5 796			
21.20.12	Medicaments, containing hor	mones, but n	ot antibiotic	:s					
	Medicaments containing hormones but not antibiotics,					288			
21.20.12.50	for therapeutic or prophylactic uses, not put up in measured doses or for retail sale (excluding insulin)	0	kg	843	1 071	200			
21.20.12.50	for therapeutic or prophylactic uses, not put up in measured doses or for retail sale	0	kg kg	843 38 842	33 097				
21.20.12.50 21.20.12.70 <b>21.20.13</b>	for therapeutic or prophylactic uses, not put up in measured doses or for retail sale (excluding insulin) Medicaments containing corticosteroid hormones, their derivatives and structural analogues, put up in measured	0	kg	38 842	33 097	3 231			

 $^{\rm D}$  Volume sold for regular production | Volume delivered for production under contract  $^{\rm 2}$  Sold value for regular production | Value of provision paid for production under contract

**PRODCOM results, 2020** 

Code	Product and activity	Type of	Measuring	Production	Sold/delivered	Production value
21.20.13.40	Medicaments of alkaloids or derivatives thereof, p.r.s.	production 0	unit kg	quantity 14 608	quantity 17 088	sold / fee paid 7 451
21.20.13.60	Medicaments containing vitamins, provitamins, derivatives and intermixtures thereof, for therapeutic or prophylactic uses, put up in measured doses or for retail sale	0	kg	99 449	93 954	4 787
21.20.13.80	Other medicaments of mixed or unmixed products, p.r.s., n.e.c.	0	kg	4 194 528	4 231 961	173 550
21.20.2	Other pharmaceutical prepara	tions			I	
21.20.23	Diagnostic reagents and other	, pharmaceu	itical prepara	ntions		
21.20.23.40	Opacifying preparations for X-ray examinations; diagnostic reagents designed to be administered to the patient	0	kg	0	69	C
21.20.24	Adhesive dressings, catgut and	d similar ma	terials; first-a	aid boxes		
21.20.24.20	Adhesive dressings or similar articles; impregnated or coated with pharmaceutical substances; or put up in forms for retail sale	0	kg	1 234	1 234	38
21.20.24.60	First-aid boxes and kits	0	kg	19 759	19 759	243
22	Rubber and plastic products		I I		I	
22.1	Rubber products					
22.11	Rubber tyres and tubes; retrea	ding and re	building of r	ubber tyres		
22.11.2	Retreaded pneumatic tyres, of	rubber				
22.11.20	Retreaded pneumatic tyres, of	rubber				
22.11.20.30	Retreaded tyres of rubber of a kind used on motor cars	0+1	p/st	15 760	15 920	901
22.11.20.30	Retreaded tyres of rubber of a kind used on motor cars	0	p/st	14 100	14 260	608
22.11.20.30	Retreaded tyres of rubber of a kind used on motor cars	1	p/st	1 660	1 660	293
22.11.20.50	Retreaded tyres of rubber of a kind used on buses and lorries	0+1	p/st	17 655	11 365	1 717
22.11.20.50	Retreaded tyres of rubber of a kind used on buses and lorries	0	p/st	15 575	9 275	1 343
22.11.20.50	Retreaded tyres of rubber of a kind used on buses and lorries	1	p/st	2 080	2 090	374
22.19	Other rubber products					
22.19.2	Unvulcanised rubber and artic plates, sheets, strip, rods and p			ubber, other tha	n hard rubber, in	thread, cord,
22.19.20	Unvulcanised rubber and artic plates, sheets, strip, rods and p			ubber, other tha	n hard rubber, in	thread, cord,
22.19.20.30	Forms and articles of unvulcanised rubber (including rods; tubes; profile shapes; discs and rings) (excluding camel- back; strips for retreading tyres)	0	kg	257 900	272 438	3 118

Code	Product and activity	Type of production	Measuring unit	Production quantity	Sold/delivered quantity	Production value sold / fee paid		
22.19.3	Tubes, pipes and hoses, of vul	•			quantity			
22.19.30	Tubes, pipes and hoses, of vul	canised rubl	ber other tha	n hard rubber				
22.19.30.30	Rubber tubing not reinforced	0	kg	226	267	22		
22.19.30.55	Rubber hose reinforced with metal	0	kg	18 686	0	0		
22.19.6	Articles of apparel and clothin	g accessorie	s, of vulcani	sed rubber other	r than hard rubbe	r		
22.19.60	Articles of apparel and clothin	Articles of apparel and clothing accessories, of vulcanised rubber other than hard rubber						
22.19.60.00	Articles of apparel and clothing accessories (including gloves, mittens and mitts), for all purposes, of vulcanised rubber other than hard rubber	0	kg	18 501	17 392	304		
22.19.7	Articles of vulcanised rubber r	n.e.c.; hard r	ubber; article	es of hard rubbe	r			
22.19.73	Other articles of vulcanised ru mats, of vulcanised cellular ru	-	hard rubber	in all forms and a	articles thereof; fl	oor coverings and		
22.19.73.45	Rubber-to-metal bonded articles for tractors and motor vehicles	0	kg	2 857	2 787	977		
22.19.73.50	Outer soles and heels, of rubber	0	p/st	2 044 746	2 044 746	6 703		
22.19.73.79	Hard rubber in all forms incl. waste and scrap; articles of hard rubber, n.e.s.	0	kg	14 027	14 027	421		
22.2	Plastic products							
22.21	Plastic plates, sheets, tubes an	d profiles						
22.21.1	Monofilament > 1 mm, rods, s	ticks and pro	ofile shapes,	of plastics				
22.21.10	Monofilament > 1 mm, rods, s	ticks and pro	ofile shapes,	of plastics				
22.21.10.50	Monofilament with any cross- sectional dimension > 1 mm, rods, sticks, profile shapes, of polymers of ethylene (including surface worked but not otherwise worked)	0	kg	198 492	198 492	1 378		
22.21.10.70	Monofilament with any cross- sectional dimension > 1 mm, rods, sticks, profile shapes, of polymers of vinyl chloride (including surface worked but not otherwise worked)	1	kg	14 111 198	14 214 199	26 237		
22.21.2	Tubes, pipes and hoses and fit	tings thereo	f, of plastics					
22.21.21	Artificial guts, of hardened pro	oteins or of c	ellulosic ma	terials; tubes, pi	pes and hoses, rig	jid, of plastics		
22.21.21.53	Rigid tubes, pipes and hoses of polymers of ethylene	0	kg	5 766 490	5 813 985	24 824		
22.21.21.55	Rigid tubes, pipes and hoses of polymers of propylene	0	kg	468 593	471 281	16 857		
22.21.21.57	Rigid tubes, pipes and hoses of polymers of vinyl chloride	0	kg	46 934	40 934	155		

**PRODCOM results, 2020** 

Code	Product and activity	Type of production	Measuring unit	Production quantity	Sold/delivered quantity	Production value sold / fee paid
22.21.29.20	Flexible tubes, pipes and hoses of plastics, with a burst pressure >= 27,6 MPa		kg	799 981	785 466	1 987
22.21.29.35	Flexible tubes, pipes and hoses of plastics, not reinforced or otherwise combined with other materials, without fittings	0	kg	130 032	130 032	426
22.21.29.70	Fittings, e.g. joints, elbows, flanges, of plastics, for tubes, pipes and hoses	0	kg	270 086	267 524	1 200
22.21.3	Plates, sheets, film, foil and st	rip, of plastic	s, not suppo	orted or similarly	combined with a	other materials
22.21.30	Plates, sheets, film, foil and st	rip, of plastic	s, not suppo	orted or similarly	combined with o	ther materials
22.21.30.10	Other plates, of polymers of ethylene, not reinforced, thickness <= 0,125 mm	0	kg	4 472 732	4 514 033	16 957
22.21.30.17	Other plates, of polymers of ethylene, not reinforced, etc., thickness > 0,125 mm	0	kg	10 046 254	10 486 621	31 815
22.21.30.26	Other plates, of non-cellular polymers of propylene, thickness > 0,10 mm, n.e.c.	0	kg	5 334 050	5 329 076	14 555
22.21.30.30	Other plates, of polymers of styrene, not reinforced, etc.	0	kg	55 125	56 208	330
22.21.30.53	Plates, of polymethyl methacrylate, not reinforced, etc.	0	kg	47 304	47 304	664
22.21.30.61	Plates, sheets, film, foil, strip of polycarbonates, non-cellular excluding floor, wall, ceiling coverings - self-adhesive, reinforced, laminated, supported/similarly combined with other materials	0	kg	8 500	7 812	24
22.21.30.65	Plates, sheets, film, foil, strip, of polyethylene terephthalate, not reinforced, etc., of a thickness <= 0,35 mm	0	kg	30 067	30 067	123
22.21.30.86	Plates, sheets, film, foil and strip, of non-cellular poly(vinyl butyral), amino-resins, phenolic resins or polymerisation products, not reinforced, laminated, supported or similarly combined with other materials (excluding self-adhesive products as well as and floor, wall and ceiling coverings of HS 3918)	0	kg	453 026	455 906	2 379
22.21.30.90	Plates, sheets, film, foil and strip, of non-cellular plastics, n.e.c., not reinforced, laminated, supported or similarly combined with other materials (excluding self-adhesive products, floor, wall and ceiling coverings of HS 3918 and sterile surgical or dental adhesion barriers of CN 3006 10 30)	0	kg	561 409	663 119	1 623

Code	Product and activity	Type of production	Measuring unit	Production quantity	Sold/delivered quantity	Production value sold / fee paid		
22.21.4	Other plates, sheets, film, foil a			quartery	quartery			
22.21.41	Other plates, sheets, film, foil a	and strip, of	plastics, cellu	ular				
22.21.41.20	Plates, sheet, film, foil and strip of cellular polymers of styrene	0	kg	383 467	380 951	1 360		
22.21.41.50	Plates, sheets, film, foil and strip of cellular polyurethanes	0	kg	318 062	331 495	3 381		
22.21.42	Other plates, sheets, film, foil and strip, of plastics, non-cellular							
22.21.42.79	Other plates, sheets, films, foil and strip, of polymerisation products	0	kg	140 758	141 852	329		
22.22	Plastic packing goods							
22.22.1	Plastic packing goods							
22.22.11	Sacks and bags (including con	es), of polyr	ners of ethyle	ene				
22.22.11.00	Sacks and bags of polymers of ethylene (including cones)	0	kg	10 699 730	10 758 381	54 392		
22.22.12	Sacks and bags (including cones), of other plastics than polymers of ethylene							
22.22.12.00	Plastic sacks and bags (including cones) (excluding of polymers of ethylene)	0+1	kg	427 543	444 924	2 033		
22.22.12.00	Plastic sacks and bags (including cones) (excluding of polymers of ethylene)	0	kg	348 314	365 871	1 803		
22.22.12.00	Plastic sacks and bags (including cones) (excluding of polymers of ethylene)	1	kg	79 229	79 053	229		
22.22.13	Boxes, cases, crates and simila	r articles of	plastics					
22.22.13.00	Plastic boxes, cases, crates and similar articles for the conveyance or packing of goods	0+1	kg	8 047 482	7 929 626	44 748		
22.22.13.00	Plastic boxes, cases, crates and similar articles for the conveyance or packing of goods	0	kg	7 750 287	7 632 431	44 055		
22.22.13.00	Plastic boxes, cases, crates and similar articles for the conveyance or packing of goods	1	kg	297 195	297 195	693		
22.22.14	Carboys, bottles, flasks and sin	nilar article	s of plastics					
22.22.14.50	Plastic carboys, bottles, flasks and similar articles for the conveyance or packing of goods, of a capacity <= 2 litres	0	p/st	424 764 039	419 328 896	22 198		
22.22.14.70	Plastic carboys, bottles, flasks and similar articles for the conveyance or packing of goods, of a capacity > 2 litres	0	p/st	3 725 812	3 530 017	2 319		
22.22.19	Other plastic packing goods		, I.					
22.22.19.25	Plastic stoppers, lids, caps, capsules and other closures	0	kg	241 578	241 097	6 187		

 $^{\rm D}$  Volume sold for regular production | Volume delivered for production under contract  $^{\rm 2}$  Sold value for regular production | Value of provision paid for production under contract

**PRODCOM results, 2020** 

Code	Product and activity	Type of	Measuring	Production	Sold/delivered	Production value
22.22.19.50	Articles for the conveyance or packaging of goods, of plastics (excluding boxes, cases, crates and similar articles; sacks and bags, including cones; carboys, bottles, flasks and similar articles; spools, spindles, bobbins and similar supports; stoppers, lids, caps and other closures)	production 0+1	unit kg	<b>quantity</b> 1 413 085	<b>quantity</b> 1 409 931	sold / fee paid 7 125
22.22.19.50	Articles for the conveyance or packaging of goods, of plastics (excluding boxes, cases, crates and similar articles; sacks and bags, including cones; carboys, bottles, flasks and similar articles; spools, spindles, bobbins and similar supports; stoppers, lids, caps and other closures)	0	kg	699 784	696 630	4 272
22.22.19.50	Articles for the conveyance or packaging of goods, of plastics (excluding boxes, cases, crates and similar articles; sacks and bags, including cones; carboys, bottles, flasks and similar articles; spools, spindles, bobbins and similar supports; stoppers, lids, caps and other closures)	1	kg	713 301	713 301	2 853
22.23	Builders' ware of plastic		11			
22.23.1	Builders' ware of plastic; linole	um and har	d non-plastic	: surface floor co	verings	
22.23.11	Floor, wall or ceiling coverings	of plastics,	in rolls or in t	the form of tiles		
22.23.11.59	Other floor, wall, ceiling coverings of polymers of vinyl chloride	0	m²	5 930	5 745	1 897
22.23.12	Baths, wash-basins, lavatory p	ans and cov	ers, flushing	cisterns and sim	ilar sanitary ware	e, of plastics
22.23.12.50	Plastic baths, shower-baths, sinks and wash-basins	0	p/st	10 903	10 903	3 893
22.23.12.70	Plastic lavatory seats and covers	0	p/st	153 703	148 654	3 007
22.23.12.90	Plastic bidets, lavatory pans, flushing cisterns and similar sanitary ware (excluding baths, showers-baths, sinks and wash-basins, lavatory seats and	0	p/st	220 413	219 193	2 889
22.23.12.90	covers)			> 200 L of placti	cs	
22.23.12.50	Reservoirs, tanks, vats and sim	ilar contain	ers, capacity	> 500 i, oi piasu		
		<b>ilar contain</b> 0	<b>ers, capacity</b> kg	163 510	163 510	3 502

Code	Product and activity	Type of	Measuring	Production	Sold/delivered	<b>Production value</b>
coue		production	unit	quantity	quantity	sold / fee paid
22.23.14.50	Plastic doors, windows and their frames and thresholds for doors	0+1	p/st	709 521	734 461	230 757
22.23.14.50	Plastic doors, windows and their frames and thresholds for doors	0	p/st	708 743	733 683	225 457
22.23.14.50	Plastic doors, windows and their frames and thresholds for doors	1	p/st	778	778	5 300
22.23.14.70	Plastic shutters, blinds and similar articles and parts thereof	0	kg	879 558	716 357	3 506
22.23.19	Builders' ware of plastics n.e.c	•				
22.23.19.50	Builder's fittings and mountings intended for permanent installation of plastics	0	kg	1 983 683	1 918 469	14 232
22.23.19.90	Builders' ware for the manufacture of flooring, walls, partition walls, ceilings, roofing, etc., guttering and accessories, banisters, fences and the like, fitted shelving for shops, factories, warehouses, storerooms, etc., architectural ornaments such as fluting, vaulting and friezes, of plastics, n.e.c.	0	kg	314 354	310 301	3 353
22.29	Other plastic products					
22.29.1	Apparel and clothing accesso	ries (includin	a aloves), of	plastics		
22.29.10	Apparel and clothing accesso			-		
22.29.10	Plastic articles of apparel and clothing accessories (including headgear, gloves, raincoats, aprons, belts and babies' bibs) (excluding safety headgear)	0	kg	1 040	1 040	8
22.29.2	Other plastic products n.e.c.	1				
22.29.21	Self-adhesive plates, sheets, f	lm, foil, tape	es, strip and	other flat shapes	of plastics, in rol	ls of width <= 20
22.29.21.30	<b>cm</b> Self-adhesive strips of plastic with a coating consisting of unvulcanised natural or synthetic rubber, in rolls of a width <= 20 cm	0	kg	321 250	315 916	2 990
22.29.22	Other self-adhesive plates, sh	eets, film, fo	il, tapes, stri	p and other flat s	hapes of plastics	
22.29.22.40	Self-adhesive plates, sheets, film, foil, tape, strip and other flat shapes, of plastics, whether or not in rolls > 20 cm wide (excluding floor, wall and ceiling coverings of HS 3918)	0	kg	577 585	577 585	4 185
22.29.23	Tableware, kitchenware, othe	r household	articles and	toilet articles, of	plastics	

 $^{\rm D}$  Volume sold for regular production | Volume delivered for production under contract  $^{\rm 2}$  Sold value for regular production | Value of provision paid for production under contract

**PRODCOM results, 2020** 

Code	Product and activity	Type of	Measuring	Production	Sold/delivered	Production value
coue		production	unit	quantity	quantity	sold / fee paid
22.29.23.40	Household articles and toilet articles, of plastics (excluding tableware, kitchenware, baths, shower-baths, washbasins, bidets, lavatory pans, seats and covers, flushing cisterns and similar sanitary ware)	0	kg	395 854	394 506	17 256
22.29.24	Parts n.e.c. for lamps and light	ing fitting, i	lluminated n	ame-plates and	the like, of plastic	cs
22.29.24.00	Plastic parts for lamps, lighting fittings and illuminated signs and name-plates	0	kg	590	590	784
22.29.26	Fittings for furniture, coachwo	rk or the lik	e, of plastics;	statuettes and	other ornamental	articles, of plastics
22.29.26.10	Plastic fittings for furniture, coachwork or the like	0	kg	957 813	932 004	34 788
22.29.29	Other articles of plastics					
22.29.29.50	Other articles made from sheet	0	kg	281 308	280 419	4 711
22.29.29.96	Other articles of plastic n.e.c (excluding protective face shields/visors and appliances identifiable for ostomy use)	0+1	p/st	26 239 123	26 241 546	17 877
22.29.29.96	Other articles of plastic n.e.c (excluding protective face shields/visors and appliances identifiable for ostomy use)	0	p/st	21 905 277	21 907 700	4 354
22.29.29.96	Other articles of plastic n.e.c (excluding protective face shields/visors and appliances identifiable for ostomy use)	1	p/st	4 333 846	4 333 846	13 523
22.29.9	Manufacturing services of othe other plastic products	er plastic pr	oducts; sub-o	contracted opera	ations as part of n	nanufacturing of
22.29.91	Manufacturing services of othe	er plastic pr	oducts			
22.23.31	Plastic parts for machinery		June			
22.29.91.10	and mechanical appliances, excluding internal combustion piston engines, gas turbines	0	kg	192 109	192 109	474
22.29.91.60	Plastic parts and accessories for all land vehicles (excluding for locomotives or rolling stock)	0	kg	1 747 525	1 747 808	58 746
23	Other non-metallic mineral pro	oducts				
23.1	Glass and glass products					
23.12	Shaped and processed flat glas	55	·			
23.12.1	Shaped and processed flat glas	55				
23.12.11	Glass in sheets, bent, edge-wo mounted		ved, drilled, e	enamelled or ot	nerwise worked, k	out not framed or
23.12.11.90	Other glass of HS 7003, 7004 or 7005, bent, edge-worked, engraved, etc.	0	kg	736 865	736 865	1 560

Code	Product and activity	Type of production	Measuring unit	Production	Sold/delivered quantity	Production value sold / fee paid		
23.12.12.10	Toughened (tempered) safety glass, of size and shape suitable for incorporation in motor vehicles, aircraft, spacecraft, vessels and other vehicles	0	m²	quantity 99 630	99 630	9 266		
23.12.12.30	Toughened (tempered) safety glass, n.e.c.	0	m²	16 688	16 688	707		
23.12.12.70	Laminated safety glass, n.e.c.	0	m²	19 367	19 367	2 921		
23.12.13	Glass mirrors; multiple walled	insulating u	inits of glass					
23.12.13.30	Multiple-walled insulating units of glass	0+1	m²	454 902	454 902	39 290		
23.12.13.30	Multiple-walled insulating units of glass	0	m²	453 302	453 302	39 230		
23.12.13.30	Multiple-walled insulating units of glass	1	m²	1 600	1 600	60		
23.12.13.50	Glass rear-view mirrors for vehicles	0	p/st	139	139	1		
23.12.13.90	Other glass mirrors, whether or not framed	0	kg	183 701	183 701	3 263		
23.13	Hollow glass							
23.13.1	Hollow glass							
23.13.13	Glassware of a kind used for table or kitchen purposes, for toilet, office, indoor decorations and the like							
23.13.13.50	Table/kitchen glassware with linear coefficient of expansion <= 5 x 10-6/K, temperature range of 0 °C to 300 °C excluding of glass-ceramics, lead crystal/toughened glass, drinking glasses	0	p/st	158 886	222 182	353		
23.19	Other processed glass, includi	ng technical	lglassware					
23.19.2	Technical and other glass							
23.19.26	Articles of glass n.e.c.							
23.19.26.70	Glass smallware (including beads, imitation pearls/stones, etc.)	0	kg	2 970	2 970	90		
23.3	Clay building materials							
23.31	Ceramic tiles and flags							
23.31.1	Ceramic tiles and flags							
23.31.10	Ceramic tiles and flags							
23.31.10.00	Ceramic tiles and flags	0	m²	1 906	1 906	93		
23.32	Bricks, tiles and construction p	products, in	baked clay					
23.32.1	Bricks, tiles and construction p	products, in	baked clay					
23.32.11	Non-refractory ceramic building	ng bricks, flo	oring blocks	, support or fille	r tiles and the like	2		
	Non-refractory clay building bricks (excluding of siliceous	0	m <sup>3</sup>	363 473	334 480	19 105		

 $^{\rm D}$  Volume sold for regular production | Volume delivered for production under contract  $^{\rm 2}$  Sold value for regular production | Value of provision paid for production under contract

Code	Product and activity	Type of	Measuring	Production	Sold/delivered	Production value			
22.22.42		production	unit	quantity	quantity	sold / fee paid			
23.32.13	<b>Ceramic pipes, conduits, gutte</b> Ceramic pipes, conduits,	ering and pip	e fittings						
23.32.13.00	guttering and pipe fittings: drain pipes and guttering with fittings	0	kg	216 000	217 000	47			
23.4	Other porcelain and ceramic p	oroducts							
23.43	Ceramic insulators and insula	ting fittings							
23.43.1	Electrical insulators of ceramic ceramics	cs; insulating	y fittings, for	electrical machi	nes, appliances o	r equipment, of			
23.43.10	Electrical insulators of ceramic ceramics	cs; insulating	y fittings, for	electrical machi	nes, appliances o	r equipment, of			
23.43.10.30	Electrical insulators of ceramics (excluding insulating fittings)	0	kg	1 589	1 589	51			
23.44	Other technical ceramic produ	ıcts							
23.44.1	Other technical ceramic produ	ıcts							
23.44.11	Ceramic wares for laboratory, chemical or other technical uses, of porcelain or china								
23.44.11.00	Ceramic wares for laboratory, chemical, technical use, of porcelain or china	0	kg	9 304	9 575	160			
23.44.12	eramic wares for laboratory, chemical or other technical uses, other than of porcelain or china								
23.44.12.10	Ceramic wares for laboratory, chemical, technical use, other material than porcelain or china	0	kg	92 960	93 146	4 484			
23.44.12.30	Permanent magnets and articles intended to become permanent magnets (excluding of metal)	0	kg	13 067	13 067	462			
23.5	Cement, lime and plaster								
23.51	Cement								
23.51.1	Cement								
23.51.11	Cement clinkers								
23.51.11.00	Cement clinker	0	kg	424 910 000	69 346 400	6 636			
23.51.12	Portland cement, aluminous c	ement, slag	cement and	similar hydraulio	cements				
23.51.12.10	Portland cement	0	kg	1 126 489 500	1 111 414 440	153 582			
23.52	Lime and plaster				I				
23.52.1	Quicklime, slaked lime and hy	draulic lime							
23.52.10	Quicklime, slaked lime and hy	draulic lime							
23.52.10.33	Quicklime	0	kg	454 171 268	162 253 000	18 639			
23.52.10.35	Slaked lime	0	kg	46 876 000	45 580 000	6 276			
23.52.2	Plaster								

Code	Product and activity	Type of	Measuring	Production	Sold/delivered	<b>Production value</b>		
Code		production	unit	quantity	quantity	sold / fee paid		
23.52.20.00	Plasters consisting of calcined gypsum or calcium sulphate (including for use in building, for use in dressing woven fabrics or surfacing paper, for use in dentistry)	0	kg	17 110 075	17 378 294	2 909		
23.6	Articles of concrete, cement a	nd plaster						
23.61	Concrete products for construction purposes							
23.61.1	Concrete products for construction							
23.61.11	Tiles, flagstones, bricks and similar articles, of cement, concrete or artificial stone							
23.61.11.30	Building blocks and bricks of cement, concrete or artificial stone	0	kg	75 116 207	74 168 270	8 771		
23.61.11.50	Tiles, flagstones and similar articles of cement, concrete or artificial stone (excluding building blocks and bricks)	0	kg	54 058 794	52 625 265	7 670		
23.61.12	Prefabricated structural comp stone	onents for b	ouilding or civ	vil engineering,	of cement, concre	ete or artificial		
23.61.12.00	Prefabricated structural components for building or civil engineering, of cement, concrete or artificial stone	0	kg	159 580 322	164 157 485	40 024		
23.63	Ready-mixed concrete							
23.63.1	Ready-mixed concrete							
23.63.10	Ready-mixed concrete							
23.63.10.00	Ready-mixed concrete	0+1	kg	2 169 203 546	1 993 276 373	93 758		
23.63.10.00	Ready-mixed concrete	0	kg	2 123 865 546	1 947 938 373	91 522		
23.63.10.00	Ready-mixed concrete	1	kg	45 338 000	45 338 000	2 236		
23.64	Mortars		11		1			
23.64.1	Mortars							
23.64.10	Mortars							
23.64.10.00	Factory made mortars	0	kg	115 154 065	116 976 499	20 758		
23.65	Fibre cement	1	· · · · · · · · · · · · · · · · · · ·					
23.65.1	Articles of fibre cement							
23.65.12	Articles of asbestos-cement, c	ellulose fibr	e-cement or	the like				
23.65.12.20	Articles of asbestos-cement, of cellulose fibre-cement or similar mixtures of fibres (asbestos, cellulose or other vegetable fibres, synthetic polymer, glass or metallic fibres, etc.) and cement or other hydraulic binders, containing asbestos	0	kg	8 097 917	8 091 771	3 059		

 $^{\rm D}$  Volume sold for regular production | Volume delivered for production under contract  $^{\rm 2}$  Sold value for regular production | Value of provision paid for production under contract

continued in 000 KM Sold/delivered **Production value** Measuring Production Type of Code **Product and activity** production quantity sold / fee paid unit quantity Other articles of concrete, plaster and cement 23.69 23.69.1 Other articles of concrete, plaster and cement 23.69.11 Other articles of plaster or compositions based on plaster n.e.c. Articles of plaster or 23.69.11.00 compositions based on plaster, 0 38 623 38 623 140 kg n.e.c. 23.69.19 Articles of cement, concrete or artificial stone n.e.c. Pipes of cement, concrete or 23.69.19.30 0 36 638 024 36 049 595 5 0 0 6 kg artificial stone Articles of cement, concrete or artificial stone for nonconstructional purposes 23.69.19.80 (including vases, flower 5 4 5 6 1 9 7 5 567 871 1 8 1 0 0+1ka pots, architectural or garden ornaments, statues and ornamental goods) Articles of cement, concrete or artificial stone for nonconstructional purposes 23.69.19.80 (including vases, flower 0 kg 5 427 275 5 424 274 1775 pots, architectural or garden ornaments, statues and ornamental goods) Articles of cement, concrete or artificial stone for nonconstructional purposes 23.69.19.80 28 922 (including vases, flower 1 kg 143 597 35 pots, architectural or garden ornaments, statues and ornamental goods) 23.7 Cut, shaped and finished stone 23.70 Cut, shaped and finished stone 23.70.1 Cut, shaped and finished stone Marble, travertine, alabaster, worked, and articles thereof (except setts, curbstones, flagstones, tiles, 23.70.11 cubes and similar articles); artificially coloured granules, chippings and powder of marble, travertine and alabaster Worked monumental/building stone and articles thereof, in marble, travertine and alabaster (excluding tiles, cubes/similar 23.70.11.00 articles, largest surface area 0 ka 2 551 402 2 493 712 4132 of which is capable of being enclosed in a square the side of which is < 7 cm, setts, kerbstones, flagstones) Other worked ornamental or building stone and articles thereof; other artificially coloured granules and 23.70.12 powder of natural stone; articles of agglomerated slate Natural stone setts, kerbstones 11 359 008 23.70.12.10 and flagstones (excluding of 0 kg 10 337 649 2 2 2 9 slate)

Code	Product and activity	Type of	Measuring	Production	Sold/delivered	<b>Production value</b>		
Code		production	unit	quantity	quantity	sold / fee paid		
23.70.12.60	Worked monumental or building stone and articles thereof, of granite (excluding tiles, cubes and similar articles, of which the largest surface area is capable of being enclosed in a square the side of which is < 7 cm, setts, kerbstones and flagstones)	0	kg	16 230 210	15 841 642	11 783		
23.70.12.70	Worked monumental or building stone and articles thereof (excluding of granite or slate, tiles; cubes and similar articles; of which the largest surface area is capable of being enclosed in a square the side of which is < 7 cm)	0	kg	2 518 140	2 518 340	2 020		
23.9	Other non-metallic mineral products							
23.91	Abrasive products							
23.91.1	Abrasive products							
23.91.12	Abrasive powder or grain, on a base of textile fabric, paper or paperboard							
23.91.12.30	Natural or artificial abrasive powder or grain, on a base of woven textile fabric only	0	m²	438	610	11		
23.99	Other non-metallic mineral products n.e.c.							
23.99.1	Other non-metallic mineral products n.e.c.							
23.99.12	Articles of asphalt or of simila	r material						
23.99.12.55	Articles of asphalt or of similar materials, e.g. petroleum bitumen or coal tar pitch, in rolls	0	m²	511 003	580 265	1 103		
23.99.13	Bituminous mixtures based or related substances as a binder		artificial sto	one materials and	d bitumen, natura	al asphalt or		
23.99.13.10	Bituminous mixtures based on natural and artificial aggregate and bitumen or natural asphalt as a binder	0	kg	708 229 449	652 613 489	73 232		
23.99.19	Non-metallic mineral product	s n.e.c.						
23.99.19.20	Exfoliated vermiculite, expanded clays, foamed slag and similar expanded mineral materials and mixtures thereof	0	kg	20 314 550	20 356 331	7 381		
23.99.19.70	Non-electrical articles of graphite or other carbon	0	kg	3 032	3 032	3 189		
24	Basic metals							
24.1	Basic iron and steel and ferro-alloys							
24.10	Basic iron and steel and ferro-alloys							
	Primary materials of iron and steel							

**Type of production: 0** - Regular production | **1** - Production under contract

Code	Product and activity	Type of	Measuring	Production	Sold/delivered	Production value			
		production	unit	quantity	quantity	sold / fee paid			
24.10.11	Pig iron and spiegeleisen in pi	gs, blocks o	r other prima	ary forms					
24.10.11.00	Pig iron and spiegeleisen in pigs, blocks or other primary forms	0	kg	739 058 400	0	C			
24.10.12	Ferro-alloys								
24.10.12.95	Other ferro alloys nowhere else specified or included	0	kg	14 640 681	20 777 715	64 747			
24.10.14	Granules and powders, of pig iron and spiegeleisen, or steel								
24.10.14.20	Remelting scrap ingots of iron or steel (excluding products whose chemical composition conforms to the definitions of pig iron, spiegeleisen, or ferro- alloys)	0	kg	484 738 551	367 542 167	6 631			
24.10.2	Crude steel	· · · · · · · · · · · · · · · · · · ·							
24.10.21	Non alloy steel in ingots or other primary forms and semi-finished products of non alloy steel								
24.10.21.22	Other ingots, primary forms and long semi-finished products including blanks (of non-alloy steel)	0	kg	740 194 120	5 195 880	3 150			
24.10.3	Flat rolled products of steel, not further worked than hot rolled								
24.10.32	Flat rolled products of non alloy steel, not further worked than hot rolled, of a width of < 600 mm								
24.10.32.30	Flat-rolled products of iron or non-alloy steel, of a width < 600 mm, simply hot-rolled, not clad, plated or coated (excluding 'wide flats')		kg	398 992 416	322 037 482	266 995			
24.10.5	Flat rolled products of steel, cl silicon-electrical steel	ad, plated o	r coated and	flat rolled produ	ucts of high speed	l steel and of			
24.10.55	Flat rolled products of high sp	eed steel, of	a width of <	600 mm					
24.10.55.00	Flat rolled products of high speed steel, of a width < 600 mm	0	kg	3 234 996	3 227 911	5 229			
24.10.6	Hot processed bars and rods o	f steel							
24.10.61	Bars and rods, hot rolled, in irr	egularly wo	und coils, of	non alloy steel					
24.10.61.10	Ribbed or other deformed wire rod (of non-alloy steel)	0	kg	3 944 899	3 943 799	5 638			
24.10.61.30	Wire rod used for concrete reinforcing (mesh/cold ribbed bars)	0	kg	26 836 338	26 540 843	25 728			
24.10.62	Other bars and rods of steel, n including those twisted after r		orked than f	orged, hot rolled	l, hot-drawn or ex	ctruded, but			
24.10.62.10	Hot-rolled concrete reinforcing bars	0	kg	293 916 286	297 436 000	248 369			
24.10.62.50	Forged bars of steel and hot- rolled bars (excluding hollow drill bars and rods) of non-alloy steel (of other than of free- cutting steel)	0	kg	267 433	266 393	26			

Code	Product and activity	Type of production	Measuring	Production	Sold/delivered	Production value sold / fee paid			
24.10.7	Hot processed open sections of		unit t piling of ste	quantity eel and railway o	quantity or tramway track o				
	material, of steel								
24.10.75	Railway or tramway track cons	struction ma	terial of stee	1					
24.10.75.00	Railway material (of steel)	0	kg	37 072	37 072	302			
24.2	Tubes, pipes, hollow profiles a	nd related fi	ttings, of ste	el					
24.20	Tubes, pipes, hollow profiles and related fittings, of steel								
24.20.1	Tubes, pipes and hollow profiles, seamless, of steel								
24.20.14	Tubes and pipes, of non-circular cross-section and hollow profiles, of steel								
24.20.14.00	Tubes and pipes, of non-circular cross-section, seamless, and hollow profiles, seamless, of steel	0	kg	12 815	12 815	206			
24.20.2	Tubes and pipes, welded, of circular cross-section, of an external diameter of > 406,4 mm, of steel								
24.20.23	Other tubes and pipes, of circo	ular cross see	ction, welded	l, of an external	diameter of > 406	5,4 mm, of steel			
24.20.23.00	Tubes and pipes, welded, of an external diameter > 406,4 mm, of steel (excluding line pipe of a kind used for oil or gas pipelines and casing used for oil or gas drilling)	0	kg	89 446	89 446	299			
24.20.3	Tubes and pipes, of an external diameter of <= 406,4 mm, welded, of steel								
24.20.31	Line pipe of a kind used for oil	l or gas pipel	lines, welded	, of an external	diameter of <= 40	6,4 mm, of steel			
24.20.31.10	Line pipe, of a kind used for oil or gas pipelines, longitudinally or spirally welded, of an external diameter <= 406,4 mm, of stainless steel	0	kg	72 000	70 000	300			
24.20.31.50	Line pipe, of a kind used for oil or gas pipelines, longitudinally or spirally welded, of an external diameter <= 406,4 mm, of steel other than stainless steel	0	kg	7 651 518	7 526 973	8 844			
24.20.33	Other tubes and pipes, of circo	ular cross see	ction, welded	l, of an external	diameter of <= 40	06,4 mm, of steel			
24.20.33.10	Tubes and pipes, of circular cross-section, welded, of an external diameter <= 406,4 mm, of stainless steel (excluding line pipe of a kind used for oil or gas pipelines, and casing and tubing used for oil or gas drilling)	0	kg	157 214	141 564	818			
24.20.34	Tubes and pipes, of non-circul	ar cross-sect	tion, welded,	of an external d	iameter of <= 40	6,4 mm, of steel			
24.20.34.30	Tubes and pipes, of square or rectangular cross-section, of a wall thickness <= 2 mm, hot- or cold-formed and welded, of	0	kg	1 197 743	1 477 205	1 643			

 $^{\rm 0}$  Volume sold for regular production | Volume delivered for production under contract  $^{\rm 2}$  Sold value for regular production | Value of provision paid for production under contract

continued in 000 KM Sold/delivered **Production value** Measuring Production Type of Code **Product and activity** production quantity sold / fee paid unit quantity 24.20.4 Tube or pipe fittings of steel, not cast 24.20.40 Tube or pipe fittings of steel, not cast Elbows, bends, couplings, sleeves and other threaded 24.20.40.30 0 108 947 110 246 1731 kg tube or pipe fittings, of steel (excluding cast fittings) 24.3 Other products of the first processing of steel 24.33 **Cold formed or folded products** 24.33.1 **Open sections cold formed or folded** 24.33.11 Open sections cold formed or folded of non alloy steel Cold-formed sections, obtained 24.33.11.10 from flat products, of non-alloy 0 12 243 12 243 686 kg steel, not coated Cold-formed sections, obtained from flat products, of non-alloy 0 399 24.33.11.30 173 745 173 745 kg steel, coated with zinc 24.33.2 Ribbed sheets of non alloy steel 24.33.20 **Ribbed sheets of non alloy steel** Cold-profiled (ribbed) sheets, of 627 793 627 793 24.33.20.00 0 kg 1 352 non-alloy steel 24.33.3 Sandwich panels of coated steel sheet 24.33.30 Sandwich panels of coated steel sheet Structures, solely or principally of iron or steel sheet comprising two walls of 24.33.30.00 0 5 801 855 5 807 480 13 090 kg profiled (ribbed) sheet with an insulating core (excluding prefabricated buildings) 24.34 Cold drawn wire 24.34.1 Cold drawn wire 24.34.11 Cold drawn wire of non alloy steel Iron or non-alloy steel wire containing 0,25-0,6 % of carbon including crimped 24.34.11.50 19818 wire excluding stranded wire, 0 kg 28 552 34 barbed wire used for fencing, duplex wire, saw-tooth wire, insulated electric wire 24.4 Basic precious and other non-ferrous metals 24.42 Aluminium 24.42.1 Aluminium, unwrought; aluminium oxide Aluminium oxide, excluding artificial corundum 24.42.12 Aluminium oxide (excluding 24.42.12.00 0 kg 122 241 000 133 170 742 82 484 artificial corundum)

**PRODCOM results, 2020** 

Code	Product and activity	Type of	Measuring	Production	Sold/delivered	<b>Production value</b>		
Code	Product and activity	production	unit	quantity	quantity	sold / fee paid		
24.42.2	Semi-finished products of alur	ninium or al	uminium all	oys				
24.42.22	Aluminium bars, rods and pro	files						
24.42.22.50	Aluminium alloy bars, rods, profiles and hollow profiles (excluding rods and profiles prepared for use in structures)	0+1	kg	17 857 660	16 831 389	187 568		
24.42.22.50	Aluminium alloy bars, rods, profiles and hollow profiles (excluding rods and profiles prepared for use in structures)	0	kg	17 150 185	16 123 914	187 101		
24.42.22.50	Aluminium alloy bars, rods, profiles and hollow profiles (excluding rods and profiles prepared for use in structures)	1	kg	707 475	707 475	467		
24.42.25	Aluminium foil, of a thickness	<= 0,2 mm						
24.42.25.00	Aluminium foil of a thickness (excluding any backing) <= 0,2 mm	0	kg	101 552	93 617	1 144		
24.43	Lead, zinc and tin							
24.43.1	Lead, zinc and tin, unwrought							
24.43.11	Lead, unwrought							
24.43.11.30	Refined unwrought lead (excluding lead powders or flakes)	0	kg	0	0	0		
24.43.11.50	Unwrought lead containing antimony (excluding lead powders or flakes)	0	kg	0	0	0		
24.43.2	Semi-finished products of lead	l, zinc and ti	n or their all	oys				
24.43.21	Lead plates, sheets, strip and f	oil; lead pov	vders and fla	ikes				
24.43.21.00	Lead plates, sheets, strip and foil; lead powders and flakes (excluding lead powders or flakes prepared as colours; paints or the like, insulated electric strip)	1	kg	837	837	1		
24.43.24	Tin bars, rods, profiles and wir	e						
24.43.24.00	Tin bars, rods, profiles and wires	0+1	kg	696	733	4		
24.43.24.00	Tin bars, rods, profiles and wires	0	kg	4	41	1		
24.43.24.00	Tin bars, rods, profiles and wires	1	kg	692	692	3		
24.44	Copper							
24.44.2	Semi-finished products of cop	per or coppe	er alloys					
24.44.22	Copper bars, rods and profiles							
24.44.22.00	Copper and copper alloy bars, rods, profiles and hollow profiles (excluding bars and rods obtained by casting or sintering, copper wire rod in coils)	0+1	kg	5 436	5 474	41		

 $^{\rm 0}$  Volume sold for regular production | Volume delivered for production under contract  $^{\rm 2}$  Sold value for regular production | Value of provision paid for production under contract

**PRODCOM results, 2020** 

Code	Product and activity	Type of	Measuring	Production	Sold/delivered	Production value		
coue		production	unit	quantity	quantity	sold / fee paid		
24.44.22.00	Copper and copper alloy bars, rods, profiles and hollow profiles (excluding bars and rods obtained by casting or sintering, copper wire rod in	0	kg	138	176	12		
	coils) Copper and copper alloy							
24.44.22.00	bars, rods, profiles and hollow profiles (excluding bars and rods obtained by casting or sintering, copper wire rod in coils)	1	kg	5 298	5 298	29		
24.44.23	Copper wire							
24.44.23.50	Copper wire with cross- sectional dimension > 0,5 mm, <= 6 mm (excluding twine or cord reinforced with wire, stranded wire and cables)	0	kg	0	0	C		
24.5	Casting services of metals							
24.51	Casting services of iron							
24.51.1	Casting services of cast iron							
24.51.12	Casting services of spheroidal	cast iron						
24.51.12.90	Ductile iron castings for locomotives/rolling stock/ parts, used other than in land vehicles, bearing housings, plain shaft bearings, engines, gearing, pulleys, clutches, machinery	0	kg	4 246 000	4 246 000	12 424		
24.51.13	Casting services of grey cast ir	on	I					
24.51.13.90	Grey iron castings for locomotives/rolling stock/ parts, used other than in land vehicles, bearing housings, plain shaft bearings, engines, gearing, pulleys, clutches, machinery	0	kg	3 240 563	3 240 204	5 401		
24.52	Casting services of steel							
24.52.1	Casting services of steel							
24.52.10	Casting services of steel							
24.52.10.90	Steel castings for locomotives/ rolling stock/parts, use other than in land vehicles, bearing housings, plain shaft bearings, engines, gearing, pulleys, clutches, machinery	0	kg	1 136 114	1 135 345	8 337		
24.53	Casting services of light metals							
24.53.1	Casting services of light metals							
	Casting services of light metals							

in 000 KM continued Sold/delivered Production value Measuring Production Type of Code **Product and activity** production unit quantity quantity sold / fee paid Light metal castings for land vehicles excluding for 24.53.10.10 0 kg 8 841 866 8 810 166 78 488 locomotives or rolling stock, construction industry vehicles Light metal castings for machinery and mechanical appliances excluding for 24.53.10.50 engines, turbojets, gas turbines, 0 273 465 300 514 2 5 1 4 kg lifting or handling equipment, construction industry machinery/vehicles 24.54 Casting services of other non-ferrous metals 24.54.1 Casting services of other non-ferrous metals 24.54.10 Casting services of other non-ferrous metals 24.54.10.90 Parts for other utilisation 0 27 252 27 252 1 273 kg 25 Fabricated metal products, except machinery and equipment 25.1 Structural metal products 25.11 Metal structures and parts of structures 25.11.1 Prefabricated buildings of metal 25.11.10 Prefabricated buildings of metal Prefabricated buildings, of iron 25.11.10.30 0 + 124 258 023 24 252 424 90 882 kg or steel Prefabricated buildings, of iron 25.11.10.30 0 kg 23 755 254 23 749 654 88 568 or steel Prefabricated buildings, of iron 25.11.10.30 1 502 769 502 770 2 3 1 3 kg or steel 25.11.2 Structural metal products and parts thereof 25.11.21 Bridges and bridge-sections of iron or steel Iron or steel bridges and 25.11.21.00 0 kg 7 104 0 0 bridge-sections 25.11.22 Towers and lattice masts of iron or steel Iron or steel towers and lattice 25.11.22.00 ٥ 213 455 213 455 928 ka masts Other structures and parts of structures, plates, rods, angles, shapes and the like, of iron, steel or 25.11.23 aluminium Iron or steel equipment for scaffolding, shuttering, propping/pit-propping including pit head frames and 25.11.23.10 0+1kg 4 448 358 3 608 144 13 156 superstructures, extensible coffering beams, tubular scaffolding and similar equipment Iron or steel equipment for scaffolding, shuttering, propping/pit-propping including pit head frames and 25.11.23.10 0 kg 4 446 999 3 606 785 13 148 superstructures, extensible coffering beams, tubular scaffolding and similar equipment

<sup>1)</sup> Volume sold for regular production | Volume delivered for production under contract <sup>2)</sup> Sold value for regular production | Value of provision paid for production under contract Type of production:

0 - Regular production | 1 - Production under contract

**PRODCOM results, 2020** 

Code	Product and activity	Type of production	Measuring unit	Production quantity	Sold/delivered quantity	Production value sold / fee paid
25.11.23.10	Iron or steel equipment for scaffolding, shuttering, propping/ pit-propping including pit head frames and superstructures, extensible coffering beams, tubular scaffolding and similar equipment	1	kg	1 359	1 359	8
25.11.23.50	Other structures principally of sheet: other	0+1	kg	92 927 230	85 784 490	246 577
25.11.23.50	Other structures principally of sheet: other	0	kg	89 600 151	82 486 724	237 568
25.11.23.50	Other structures principally of sheet: other	1	kg	3 327 079	3 297 766	9 009
25.11.23.55	Weirs, sluices, lock-gates, landing stages, fixed docks and other maritime and waterway structures, of iron or steel, Structures and parts of structures of iron or steel, n.e.s. (excluding bridges and bridge-sections; towers; lattice masts; gates; doors, windows and their frames and thresholds; equipment for scaffolding, shuttering, propping or pit-propping, and structures and parts of structures not manufactured exclusively or mainly from plate)	0+1	kg	6 438 897	6 446 179	30 764
25.11.23.55	Weirs, sluices, lock-gates, landing stages, fixed docks and other maritime and waterway structures, of iron or steel, Structures and parts of structures of iron or steel, n.e.s. (excluding bridges and bridge-sections; towers; lattice masts; gates; doors, windows and their frames and thresholds; equipment for scaffolding, shuttering, propping or pit-propping, and structures and parts of structures not manufactured exclusively or mainly from plate)	0	kg	6 388 897	6 396 179	30 516
25.11.23.55	Weirs, sluices, lock-gates, landing stages, fixed docks and other maritime and waterway structures, of iron or steel, Structures and parts of structures of iron or steel, n.e.s. (excluding bridges and bridge-sections; towers; lattice masts; gates; doors, windows and their frames and thresholds; equipment for scaffolding, shuttering, propping or pit-propping, and structures and parts of structures not manufactured exclusively or mainly from plate)	1	kg	50 000	50 000	248

in 000 KM continued Production Sold/delivered Production value Measuring Type of Code **Product and activity** production unit quantity sold / fee paid quantity Aluminium structure and parts 25.11.23.70 0+1718 312 720 749 kg 21 456 of structures..., n.e.c. Aluminium structure and parts 25.11.23.70 0 717 532 719 936 21 074 kg of structures..., n.e.c. Aluminium structure and parts 25.11.23.70 780 813 382 1 kg of structures..., n.e.c. 25.12 Doors and windows of metal 25.12.1 Doors, windows and their frames and thresholds for doors, of metal Doors, windows and their frames and thresholds for doors, of metal 25.12.10 Iron or steel doors, thresholds 25.12.10.30 for doors, windows and their 0 p/st 8 4 2 4 8 4 2 4 11 413 frames Aluminium doors, thresholds 25.12.10.50 for doors, windows and their 88 630 92 877 0+1p/st 115 535 frames Aluminium doors, thresholds for 0 87 584 91 633 25.12.10.50 p/st 114 632 doors, windows and their frames Aluminium doors, thresholds 25.12.10.50 for doors, windows and their 1 1 0 4 6 903 p/st 1 2 4 4 frames 25.2 Tanks, reservoirs and containers of metal 25.21 Central heating radiators and boilers 25.21.1 **Central heating radiators and boilers** Central heating radiators, not electrically heated, of iron or steel 25.21.11 Radiators for central heating, 25.21.11.00 not electrically heated, and 0 204 649 226 369 1 0 9 7 kq parts thereof, of iron or steel 25.21.12 Central heating boilers, for producing hot water or low pressure steam Boilers for central heating other 25.21.12.00 0 20 601 20 21 1 p/st 56 600 than those of HS 8402 25.21.13 Parts for central heating boilers Parts of boilers for central 25.21.13.00 1 kg 1 488 977 1 488 977 3 681 heating 25.29 Other tanks, reservoirs and containers of metal 25.29.1 Other tanks, reservoirs and containers of metal Reservoirs, tanks, vats and similar containers (other than for compressed or liquefied gas), of iron, steel or 25.29.11 aluminium, of a capacity > 300 litres, not fitted with mechanical or thermal equipment) Iron or steel reservoirs, tanks, vats and similar containers for gases, of a capacity > 300 25.29.11.10 litres (excluding compressed 0 kg 953 400 903 700 1 894 or liquefied gas, fitted with mechanical or thermal equipment) Iron or steel reservoirs, tanks, vats and similar containers lined or heat-insulated. 25.29.11.20 for liquids, of a capacity > 0 kg 1 600 568 1 605 331 5842 300 litres (excluding fitted with mechanical or thermal equipment)

<sup>1)</sup> Volume sold for regular production | Volume delivered for production under contract <sup>2)</sup> Sold value for regular production | Value of provision paid for production under contract Type of production:

0 - Regular production | 1 - Production under contract

**PRODCOM results, 2020** 

Code	Product and activity	Type of	Measuring	Production	Sold/delivered	<b>Production value</b>
Code	Product and activity	production	unit	quantity	quantity	sold / fee paid
25.29.11.30	Iron or steel reservoirs, tanks, vats and similar containers for liquids, of a capacity > 300 litres (excluding fitted with mechanical or thermal equipment, lined or heat insulated)	0	kg	15 550	15 550	426
25.29.11.50	Iron or steel reservoirs, tanks, vats and similar containers for solids, of a capacity > 300 litres (excluding fitted with mechanical or thermal equipment)	0	kg	143 678	151 938	591
25.29.12	Containers for compressed or	liquefied ga	s, of metal			
25.29.12.00	Containers for compressed or liquefied gas, of metal	0	kg	1 418 038	1 418 038	1 843
25.3	Steam generators, except cent	ral heating	hot water bo	ilers		
25.30	Steam generators, except cent	ral heating	hot water bo	ilers		
25.30.1	Steam generators and parts th	ereof				
25.30.13	Parts of steam generators					
25.30.13.30	Parts of vapour generating boilers and super-heater water boilers	0	kg	490	490	2
25.4	Weapons and ammunition					
25.40	Weapons and ammunition					
25.40.1	Weapons and ammunition and	parts there	eof			
25.40.13	Bombs, missiles and similar m thereof	unitions of v	war; cartridge	es, other ammur	nition and project	iles and parts
25.40.13.00	Cartridges and other ammunition and projectiles and parts thereof, including shot and cartridge wads (excluding for military purposes)	0	kg	998 684	993 500	22 176
25.40.14	Parts of military weapons and	other arms				
25.40.14.00	Parts and accessories for revolvers, pistols, non-military firearms and similar devices	0	kg	140 668	109 419	5 364
25.5	Forging, pressing, stamping a	nd roll-form	ing services o	of metal; powde	r metallurgy	
25.50	Forging, pressing, stamping a	nd roll-form	ing services o	of metal; powde	r metallurgy	
25.50.1	Forging, pressing, stamping a	nd roll form	ing services o	of metal		
25.50.11	Forging services of metal					
25.50.11.52	Cold extrusion steel parts for transmission shafts, camshafts, crankshafts and cranks	0	kg	9 543 865	10 045 370	31 259
25.50.11.57	Works of HS 7326; parts of vehicles and apparatus for fixture tracks and land vehicles	0	kg	362 964	362 964	3 082

in 000 KM

Code	Product and activity	Type of production	Measuring unit	Production quantity	Sold/delivered quantity	Production value sold / fee paid
25.50.12	Stamping services of metal		1			
25.50.12.10	Drop forged (and precision forged) steel parts for land vehicles excluding locomotives and rolling stock	0	kg	113 543	113 543	352
25.50.12.30	Parts of piston engines and mechanical engineering of HS 8483 (drop forging of steel)	0	kg	2 164 487	2 185 193	15 271
25.50.12.50	Drop forged steel parts for pulley tackle and hoists, winches and capstans, jacks, fork-lift trucks, other trucks fitted with lifting/handling equipment, lifts, escalators, conveyors and teleferics	0+1	kg	3 624 243	3 624 243	17 461
25.50.12.50	Drop forged steel parts for pulley tackle and hoists, winches and capstans, jacks, fork-lift trucks, other trucks fitted with lifting/handling equipment, lifts, escalators, conveyors and teleferics	0	kg	0	0	0
25.50.12.50	Drop forged steel parts for pulley tackle and hoists, winches and capstans, jacks, fork-lift trucks, other trucks fitted with lifting/handling equipment, lifts, escalators, conveyors and teleferics	1	kg	3 624 243	3 624 243	17 461
25.50.12.60	Parts of mechanical engineering and apparatus of HS 8426, 8429, 8430 (drop forging of steel)	1	kg	102 000	102 000	947
25.50.12.80	Drop forged steel parts for locomotives or rolling stock, aircraft, spacecraft, electrical machinery and equipment, optical, photographic, cinematographic, measuring, checking or precision apparatus	0	kg	18 507	24 457	168
25.50.12.90	Parts of machineries, apparatus and vehicles of HS 84, 85, 86, 87, 88, 90 (drop forging of non- ferrous metal)	0	kg	4 067	4 067	287
25.50.13	Other forming services of met	al				
25.50.13.30	Steel sheet forming parts for machinery and mechanical appliances excluding for piston engines	0+1	kg	88 980	88 980	1 187
25.50.13.30	Steel sheet forming parts for machinery and mechanical appliances excluding for piston engines	0	kg	86 301	86 301	1 155

continued

 $^{\rm D}$  Volume sold for regular production | Volume delivered for production under contract  $^{\rm 2}$  Sold value for regular production | Value of provision paid for production under contract

**PRODCOM results, 2020** 

Code	Product and activity	Type of production	Measuring unit	Production quantity	Sold/delivered quantity	Production value sold / fee paid
25.50.13.30	Steel sheet forming parts for machinery and mechanical appliances excluding for piston engines	1	kg	2 679	2 679	32
25.50.13.40	Sheet metal forming of steel as parts for electrical machinery and equipment, for sound recorders and reproducers, television image and sound recorders and reproducers	0+1	kg	60 474	60 474	8 081
25.50.13.40	Sheet metal forming of steel as parts for electrical machinery and equipment, for sound recorders and reproducers, television image and sound recorders and reproducers	0	kg	53 249	53 249	7 460
25.50.13.40	Sheet metal forming of steel as parts for electrical machinery and equipment, for sound recorders and reproducers, television image and sound recorders and reproducers	1	kg	7 225	7 225	621
25.50.13.50	Articles of HS 7323, 7326; parts of furniture of HS 9403; parts of land vehicles and track fixtures of 86; apparatus of 90 (sheet metal formings of non-ferrous metal)	0	kg	626 313	626 313	4 982
25.50.2	Powder metallurgy					
25.50.20	Powder metallurgy					
25.50.20.20	Products of steel powder metallurgy	0	kg	4 049 016	4 170 936	28 611
25.6	Treatment and coating service	es of metals;	machining			
25.61	Treatment and coating service	es of metals				
25.61.1	Coating services of metal					
25.61.11	Metallic coating services of m	etal				
25.61.11.30	Metallic coating by immersion in molten metals (zinc galvanising or tin dipping)	1	ef. hrs	579 248	579 248	10 222
25.61.11.70	Metallic coating in zinc by electrolysis	0+1	ef. hrs	267 083	267 083	8 608
25.61.11.70	Metallic coating in zinc by electrolysis	0	ef. hrs	179 627	179 627	7 009
25.61.11.70	Metallic coating in zinc by electrolysis	1	ef. hrs	87 456	87 456	1 599
25.61.11.90	Metallic coating by electrolysis or chemical treatments of metals other than zinc (including nickel, copper, chromium, precious metals, etc.)	0+1	ef. hrs	74 168	75 871	4 113

Code	Product and activity	Type of	Measuring	Production	Sold/delivered	Production value
	Metallic coating by electrolysis	production	unit	quantity	quantity	sold / fee paid
25.61.11.90	or chemical treatments of metals other than zinc (including nickel, copper,	0	ef. hrs	11 353	10 636	353
25.61.11.90	chromium, precious metals, etc.) Metallic coating by electrolysis or chemical treatments of metals other than zinc (including nickel, copper, chromium, precious metals, etc.)	1	ef. hrs	62 815	65 235	3 760
25.61.12	Non-metallic coating services	of metal				
25.61.12.30	Plastic coating of metals (including powder coating)	0	ef. hrs	108 725	108 725	2 455
25.61.2	Other treatment services of m	etal				
25.61.21	Heat treatment services of me	tal, other th	an metallic c	oating		
25.61.21.00	Heat treatment of metals (excluding metallic coating, plastic coating)	0	ef. hrs	81 243	81 243	1 646
25.61.22	Other surface treatment servi	ces of metal				
25.61.22.30	Wet painting and varnishing of metals	0	ef. hrs	459	459	16
25.61.22.90	Other metallic surface treatments	0+1	ef. hrs	411 662	411 941	11 314
25.61.22.90	Other metallic surface treatments	0	ef. hrs	277 089	277 089	6 547
25.61.22.90	Other metallic surface treatments	1	ef. hrs	134 573	134 852	4 767
25.62	Machining services					
25.62.1	Turning services of metal part	S				
25.62.10	Turning services of metal part	s				
25.62.10.03	Turned metal parts for machinery and mechanical appliances	0+1	kg	4 189 332	4 246 399	53 849
25.62.10.03	Turned metal parts for machinery and mechanical appliances	0	kg	3 953 030	4 010 097	51 445
25.62.10.03	Turned metal parts for machinery and mechanical appliances	1	kg	236 302	236 302	2 405
25.62.10.05	Turned metal parts for land vehicles (excluding for locomotives or rolling stock, made by casting, forging, pressing, stamping, roll forming or powder metallurgy)	0	kg	4 653 744	4 706 331	24 114
25.62.10.09	Turned metal parts for electrical machinery and equipment, sound recorders and reproducers, television image and sound recorders and reproducers	0+1	kg	358 690	358 690	3 803

 $^{\rm D}$  Volume sold for regular production | Volume delivered for production under contract  $^{\rm 2}$  Sold value for regular production | Value of provision paid for production under contract

**PRODCOM results, 2020** 

Code	Product and activity	Type of	Measuring	Production	Sold/delivered	Production value
	Turned metal parts for	production	unit	quantity	quantity	sold / fee paid
	electrical machinery and					
25.62.10.09	equipment, sound recorders	0	kg	0	0	(
	and reproducers, television image and sound recorders and	-		-		
	reproducers					
	Turned metal parts for					
	electrical machinery and equipment, sound recorders					
25.62.10.09	and reproducers, television	1	kg	358 690	358 690	3 803
	image and sound recorders and					
	reproducers					
	Turned metal parts for optical, photographic,					
25.62.10.11	cinematographic, measuring,	0	kg	2 685	2 685	162
	checking or precision					
	instruments and apparatus Turned metal parts for articles					
	of HS 7326, 7419, 7616; turned					
25.62.10.13	metal parts for vehicles and	0	kg	25 019	25 019	733
	apparatus for fixing railway track of HS 86					
25.62.2	Other machining services		1			
25.62.20	Other machining services					
25.62.20.00	Metal parts (excluding turned	0+1	kg	13 194 875	13 400 801	54 589
	metal parts) Metal parts (excluding turned					
25.62.20.00	metal parts)	0	kg	9 766 072	9 971 998	47 754
25.62.20.00	Metal parts (excluding turned metal parts)	1	kg	3 428 803	3 428 803	6 835
25.7	Cutlery, tools and general hard	dware				
25.72	Locks and hinges					
25.72.1	Locks and hinges					
25.72.11	Padlocks, locks used for moto	r vehicles an	d for furnitu	re, of base metal		
25.72.11.70	Base metal furniture locks	0	p/st	97 500	97 500	73
25.72.11.70 <b>25.72.13</b>	Base metal furniture locks Clasps and frames with clasps				97 500	73
					97 500	73
25.72.13	<b>Clasps and frames with clasps</b> Base metal keys presented separately (including roughly	, incorporati	ng locks; par	ts		
	<b>Clasps and frames with clasps</b> Base metal keys presented separately (including roughly cast, forged or stamped blanks,				97 500	73
25.72.13	<b>Clasps and frames with clasps</b> Base metal keys presented separately (including roughly cast, forged or stamped blanks, skeleton keys)	, incorporati	ng locks; par	ts		
<b>25.72.13</b> 25.72.13.50	<b>Clasps and frames with clasps</b> Base metal keys presented separately (including roughly cast, forged or stamped blanks,	, incorporati	ng locks; par	ts		16
<b>25.72.13</b> 25.72.13.50	Clasps and frames with clasps, Base metal keys presented separately (including roughly cast, forged or stamped blanks, skeleton keys) Base metal parts for padlocks, locks and for clasps and frames with locks	, <b>incorporati</b> 0 1	n <b>g locks; par</b> kg kg	<b>ts</b> 49 2 191 952	49 2 191 952	16 45 539
25.72.13	Clasps and frames with clasps, Base metal keys presented separately (including roughly cast, forged or stamped blanks, skeleton keys) Base metal parts for padlocks, locks and for clasps and frames	, <b>incorporati</b> 0 1	n <b>g locks; par</b> kg kg	<b>ts</b> 49 2 191 952	49 2 191 952	16 45 539
<b>25.72.13</b> 25.72.13.50 25.72.13.70	Clasps and frames with clasps, Base metal keys presented separately (including roughly cast, forged or stamped blanks, skeleton keys) Base metal parts for padlocks, locks and for clasps and frames with locks Hinges, mountings, fittings and the like, of base metal	, <b>incorporati</b> 0 1	n <b>g locks; par</b> kg kg	<b>ts</b> 49 2 191 952	49 2 191 952	16 45 539
<b>25.72.13</b> 25.72.13.50 25.72.13.70	Clasps and frames with clasps, Base metal keys presented separately (including roughly cast, forged or stamped blanks, skeleton keys) Base metal parts for padlocks, locks and for clasps and frames with locks Hinges, mountings, fittings an the like, of base metal Base metal mountings, fittings and similar articles suitable for	, <b>incorporati</b> 0 1	n <b>g locks; par</b> kg kg	<b>ts</b> 49 2 191 952	49 2 191 952	16 45 539
<b>25.72.13</b> 25.72.13.50 25.72.13.70	Clasps and frames with clasps, Base metal keys presented separately (including roughly cast, forged or stamped blanks, skeleton keys) Base metal parts for padlocks, locks and for clasps and frames with locks Hinges, mountings, fittings an the like, of base metal Base metal mountings, fittings and similar articles suitable for buildings (excluding hinges,	, <b>incorporati</b> 0 1	n <b>g locks; par</b> kg kg	<b>ts</b> 49 2 191 952	49 2 191 952	16 45 539
<b>25.72.13</b> 25.72.13.50 25.72.13.70 <b>25.72.14</b>	Clasps and frames with clasps, Base metal keys presented separately (including roughly cast, forged or stamped blanks, skeleton keys) Base metal parts for padlocks, locks and for clasps and frames with locks Hinges, mountings, fittings an the like, of base metal Base metal mountings, fittings and similar articles suitable for	, incorporati 0 1 d similar art	ng locks; par kg kg icles, suitabl	ts 49 2 191 952 e for motor vehi	49 2 191 952 cles, doors, winde	14 45 53 <b>ows, furniture and</b>

Code	Product and activity	Type of	Measuring	Production	Sold/delivered	Production value
couc		production	unit	quantity	quantity	sold / fee paid
25.72.14.50	Base metal mountings, fittings and similar articles suitable for furniture (excluding hinges, castors, locks and keys)	0	kg	525	552	14
25.72.14.60	Other base metal mountings, fittings and similar articles (excluding for motor vehicles, buildings or furniture)	0	kg	108 782	108 782	976
25.73	Tools					
25.73.1	Hand tools of a kind used in a	griculture, h	orticulture o	r forestry		
25.73.10	Hand tools of a kind used in a	griculture, h	orticulture o	r forestry		
25.73.10.10	Spades and shovels	0	kg	11 950	12 485	206
25.73.10.30	Mattocks, picks, hoes and rakes	0	kg	59 000	59 000	413
25.73.10.40	Axes, bill hooks and similar hewing tools (excluding ice axes)	0	kg	27 000	27 000	216
25.73.10.55	Forks and other hand tools (excluding clasp knives) for agriculture, horticulture or forestry	0	kg	735	1 400	36
25.73.2	Hand saws; blades for saws of	all kinds				
25.73.20	Hand saws; blades for saws of	all kinds				
25.73.20.20	Band saw blades	0	kg	42 927	42 927	629
25.73.3	Other hand tools					
25.73.30	Other hand tools					
25.73.30.53	Drilling, threading or tapping hand tools excluding interchangeable hand tools, machine-tools or power-operated hand tools, pneumatic tools or hand tools with a self-contained motor	0	kg	2 966	2 966	1 741
25.73.30.55	Hammers and sledge hammers with working part of metal	0	kg	24 000	24 000	144
25.73.30.65	Household hand tools	0	kg	5 830	6 505	1 010
25.73.30.73	Other tools for masons, moulders, cement workers, plasterers and painters	0	kg	151 560	25 895	692
25.73.30.77	Other hand tools (including cartridge operated riveting) wallplugging and similar hand tools	0	kg	12 620	12 620	308
25.73.4	Interchangeable tools for han	d tools, whe	ther or not p	ower-operated,	or for machine to	ols
25.73.40	Interchangeable tools for han	d tools, whe	ther or not p	ower-operated,	or for machine to	ols
25.73.40.14	Tapping tools for working metal	0	kg	61 698	58 143	3 960
25.73.40.16	Threading tools for working metal	0	kg	9 409	8 636	253

 $^{\rm D}$  Volume sold for regular production | Volume delivered for production under contract  $^{\rm 2}$  Sold value for regular production | Value of provision paid for production under contract

**PRODCOM results, 2020** 

Code	Product and activity	Type of production	Measuring unit	Production quantity	Sold/delivered quantity	Production value sold / fee paid
25.73.40.19	Tapping or threading tools (excluding work and tool holders for machines or hand tools, for working metal)	0	kg	743	793	566
25.73.40.27	Drilling tools with working part of sintered metal carbide, for working metal excluding unmounted sintered metal carbide plates, sticks, tips and the like for tools	0	kg	686	791	102
25.73.40.33	Tools for drilling metal, interchangeable, with working parts of materials other than diamond, agglomerated diamond, sintered metal carbide, cermets or high speed steel (excl. tools for tapping)	0	kg	108 519	111 534	5 207
25.73.40.69	Milling tools (excluding for working metal)	0	kg	0	0	0
25.73.40.71	Turning tools with working part of sintered metal carbide, for working metal excluding unmounted sintered metal carbide plates, sticks, tips and the like for tools	0	kg	12 796	13 419	190
25.73.40.89	Interchangeable tools in other materials	0	kg	64 466	62 642	2 145
25.73.5	Moulds; moulding boxes for n	netal foundr	y; mould bas	es; moulding pa	tterns	
25.73.50	Moulds; moulding boxes for n	netal foundr	y; mould bas	es; moulding pa	tterns	
25.73.50.70	Injection or compression type moulds for rubber or plastics	0	p/st	56 871	56 871	6 522
25.73.50.80	Moulds for rubber or plastics (excluding injection or compression types)	0+1	p/st	144	144	5 688
25.73.50.80	Moulds for rubber or plastics (excluding injection or compression types)	0	p/st	0	0	0
25.73.50.80	Moulds for rubber or plastics (excluding injection or compression types)	1	p/st	144	144	5 688
25.73.6	Other tools					
	Other tools					
25.73.60						
<b>25.73.60</b> 25.73.60.33	Pressing, stamping or punching tools for working metal (excluding work and tool holders for machines or hand tools)	0	kg	100 250	100 250	3 209
	tools for working metal (excluding work and tool holders for machines or hand	0	kg	100 250 4 717	100 250 4 717	3 209 641

 $^{\rm 1)}$  Volume sold for regular production | Volume delivered for production under contract  $^{\rm 2)}$  Sold value for regular production | Value of provision paid for production under contract

Code	Product and activity	Type of	Measuring unit	Production	Sold/delivered	Production value	
	Knives and cutting blades for	production	unit	quantity	quantity	sold / fee paid	
25.73.60.45	machines or for mechanical	0	kg	63 838	63 838	1 526	
	appliances for working wood		5				
	Knives and cutting blades for						
	agricultural, horticultural or						
25.73.60.63	forestry machines (excluding	0	kg	16 131	16 131	128	
	coulters for ploughs, discs for harrows)						
25.9	Other fabricated metal produ	cts					
25.91	Steel drums and similar conta	iners					
25.91.1	Steel drums and similar conta	iners					
25.91.11	Tanks, casks, drums, cans, boxes and similar containers, for any material (excluding gas), of iron or steel, of						
25.91.11	a capacity >= 50 l but <= 300 l		ith mechanio	cal or thermal eq	Juipment		
	Tanks, casks, drums, cans, boxes						
	and similar containers, for any						
25.91.11.00	material (excluding gas), of iron or steel, of a capacity >=	0	p/st	19 951	18 896	6 827	
23.91.11.00	50 l but <= 300 l, not fitted	0	p/ 31	12221	10 0 90	0.027	
	with mechanical or thermal						
	equipment						
	Tanks, casks, drums, cans (exc						
25.91.12	containers, for any material (e or thermal equipment	excluding gas	s), of iron or s	steel, of a capaci	ty < 50 l, not fitte	d with mechanical	
	Tanks, casks, drums, cans						
	(except those to be closed by						
	soldering or crimping), boxes and similar containers, for any						
25.91.12.00	material (excluding gas), of	0	p/st	3	3	320	
	iron or steel, of a capacity < 50						
	l, not fitted with mechanical or						
	thermal equipment						
25.92	Light metal packaging						
25 02 1	Light metal packaging						
23.92.1							
25.92.1 25.92.11	Cans, of iron or steel, to be clo	sed by solde	ring or crimp	oing, of a capacit	ty < 50 l		
	<b>Cans, of iron or steel, to be clo</b> Cans other than for preserving	osed by solde	ring or crimp	ping, of a capacit	ty < 50 l		
	Cans other than for preserving food and drink of iron or steel,	osed by solde	ring or crimp p/st	oing, of a capacit 3 346 048	<b>xy &lt; 50 l</b> 3 353 012	2 270	
25.92.11	Cans other than for preserving	-			-	2 270	
25.92.11	Cans other than for preserving food and drink of iron or steel,	0			-	2 270	
<b>25.92.11</b> 25.92.11.50	Cans other than for preserving food and drink of iron or steel, < 50 l	0 ngs			-	2 270	
<b>25.92.11</b> 25.92.11.50 <b>25.93</b> <b>25.93.1</b>	Cans other than for preserving food and drink of iron or steel, < 50 I Wire products, chain and sprin	0 ngs	p/st	3 346 048	3 353 012		
<b>25.92.11</b> 25.92.11.50 <b>25.93</b>	Cans other than for preserving food and drink of iron or steel, < 50 l Wire products, chain and sprin Wire products, chain and sprin Stranded wire, cables, plaited Stranded wire, ropes and	0 ngs	p/st	3 346 048	3 353 012		
25.92.11 25.92.11.50 25.93 25.93.1	Cans other than for preserving food and drink of iron or steel, < 50 I Wire products, chain and sprin Wire products, chain and sprin Stranded wire, cables, plaited Stranded wire, ropes and cables, of iron or steel (excl.	0 ngs	p/st	3 346 048 e, of iron or steel	3 353 012		
25.92.11 25.92.11.50 25.93 25.93.1	Cans other than for preserving food and drink of iron or steel, < 50 I Wire products, chain and sprin Wire products, chain and sprin Stranded wire, cables, plaited Stranded wire, ropes and cables, of iron or steel (excl. electrically insulated products	0 ngs	p/st	3 346 048	3 353 012		
25.92.11 25.92.11.50 25.93 25.93.1 25.93.11	Cans other than for preserving food and drink of iron or steel, < 50 l Wire products, chain and sprin Wire products, chain and sprin Stranded wire, cables, plaited Stranded wire, ropes and cables, of iron or steel (excl. electrically insulated products and twisted fencing wire and	0 ngs ngs bands, sling	p/st s and the like	3 346 048 e, of iron or steel	3 353 012	insulated	
25.92.11 25.92.11.50 25.93 25.93.1 25.93.11	Cans other than for preserving food and drink of iron or steel, < 50 I Wire products, chain and sprin Wire products, chain and sprin Stranded wire, cables, plaited Stranded wire, ropes and cables, of iron or steel (excl. electrically insulated products and twisted fencing wire and barbed wire)	0 ngs bands, sling 0	p/st s and the like kg	3 346 048 e, of iron or steel 1 129 986	3 353 012 , not electrically i 1 060 288	insulated 5 439	
<b>25.92.11</b> 25.92.11.50 <b>25.93 25.93.1 25.93.11</b> 25.93.11.30	Cans other than for preserving food and drink of iron or steel, < 50 I Wire products, chain and sprin Wire products, chain and sprin Stranded wire, cables, plaited Stranded wire, ropes and cables, of iron or steel (excl. electrically insulated products and twisted fencing wire and barbed wire) Barbed wire, of iron or steel; s	0 ngs bands, sling 0	p/st s and the like kg	3 346 048 e, of iron or steel 1 129 986	3 353 012 , not electrically i 1 060 288	insulated 5 439	
25.92.11 25.92.11.50 25.93 25.93.1 25.93.11	Cans other than for preserving food and drink of iron or steel, < 50 l Wire products, chain and sprin Wire products, chain and sprin Stranded wire, cables, plaited Stranded wire, ropes and cables, of iron or steel (excl. electrically insulated products and twisted fencing wire and barbed wire) Barbed wire, of iron or steel; s electrically insulated	0 ngs bands, sling 0	p/st s and the like kg	3 346 048 e, of iron or steel 1 129 986	3 353 012 , not electrically i 1 060 288	insulated 5 439	
<b>25.92.11</b> 25.92.11.50 <b>25.93 25.93.1 25.93.11</b> 25.93.11.30	Cans other than for preserving food and drink of iron or steel, < 50 I Wire products, chain and sprin Wire products, chain and sprin Stranded wire, cables, plaited Stranded wire, ropes and cables, of iron or steel (excl. electrically insulated products and twisted fencing wire and barbed wire) Barbed wire, of iron or steel; s	0 ngs bands, sling 0	p/st s and the like kg	3 346 048 e, of iron or steel 1 129 986	3 353 012 , not electrically i 1 060 288	insulated 5 43	

 $^{\rm D}$  Volume sold for regular production | Volume delivered for production under contract  $^{\rm 2}$  Sold value for regular production | Value of provision paid for production under contract

**PRODCOM results, 2020** 

Code	Product and activity	Type of production	Measuring unit	Production quantity	Sold/delivered quantity	Production value sold / fee paid
25.93.13	Cloth, grills, netting and fenci					
23.75.15	Welded grill, netting and	ing, or inon, st			a metal, of non, s	
25.93.13.20	fencing manufactured from wire of a diameter of $>= 3$ mm, with mesh size of $>= 100$ cm <sup>2</sup> including with a backing of paper as used in cementing and plastering	0	kg	157 494 170	154 023 836	145 440
25.93.13.30	Welded grill, netting and fencing, not classified in HS 7314 20	0+1	kg	69 404 608	68 781 450	78 669
25.93.13.30	Welded grill, netting and fencing, not classified in HS 7314 20	0	kg	69 404 608	68 781 450	78 669
25.93.13.30	Welded grill, netting and fencing, not classified in HS 7314 20	1	kg	0	0	0
25.93.13.43	Woven, not welded, wire mesh, grill, netting and fencing (excluding plastic coated)	0	kg	3 675 902	3 414 762	12 217
25.93.13.45	Woven, not welded, wire mesh, grill, netting and fencing, plastic coated	0	kg	259 523	259 523	322
25.93.13.50	Iron or steel expanded metal	0	kg	23 294 841	23 247 332	24 068
25.93.14	Nails, tacks, drawing pins, staj	oles and simi	lar articles			
25.93.14.00	Nails, tacks, drawing pins, corrugated nails, staples (other than those of HS 8305) and similar articles of iron, steel, copper, aluminium	0	kg	124 001	120 461	235
25.93.16	Springs and leaves for springs	, of iron or st	eel; copper s	springs		
25.93.16.33	Iron or steel cold-formed helical coil compression springs	0	kg	142 087	142 458	63
25.93.16.35	Iron or steel cold-formed helical coil tension springs	0	kg	277 076	274 268	560
25.93.16.55	Iron or steel discs springs	0	kg	218 390	132 525	806
25.93.16.60	Iron or steel springs (excluding leaf-springs and leaves therefor, helical springs, flat spiral springs, discs springs)	0	kg	43 075	44 075	1 146
25.93.17	Chain (except articulated link	chain) and pa	arts thereof			
25.93.17.10	Iron/steel stud-link chain excluding chains fitted with cutting, or other articles where chains play a subsidiary role, door guards finished with chains, surveying chains, imitation jewellery	0	kg	0	0	0
25.94	Fasteners and screw machine	products				
25.94.1	Fasteners and screw machine	products				
25.94.11	Threaded fasteners, of iron or	-41				

Type of production: 0 - Regular production | 1 - Production under contract

in 000 KM continued Production Sold/delivered Production value Type of Measuring Code **Product and activity** production unit quantity sold / fee paid quantity Screws and bolts without heads 25.94.11.16 0 1 0 8 4 1 084 7 kg in steel Other screws and bolts with 25.94.11.24 0 1 022 451 1 028 579 6 950 kg heads Iron or steel nuts (including 0 9 923 3 25.94.11.86 kg 6438 self-locking nuts) Threaded articles, n.e.c., of iron 25.94.11.90 0 kg 5 997 000 6 163 000 25 177 or steel 25.94.12 Non-threaded fasteners, of iron or steel, n.e.c. Iron or steel washers (excluding 25.94.12.30 spring washers and other lock 6 318 353 6 177 906 0 kg 35 109 washers) 25.94.13 Non-threaded and threaded fasteners, of copper Washers, rivets, cotters, cotter 25.94.13.10 pins and the like, not threaded, 0 kg 118 103 118 089 517 of copper 25.99 Other fabricated metal products n.e.c. 25.99.1 Metal articles for bathroom and kitchen 25.99.11 Sinks, wash-basins, baths and other sanitary ware, and parts thereof, of iron, steel, copper or aluminium Sanitary ware and parts of 25.99.11.31 66 922 66 922 1 5 2 0 0+1kg sanitary ware of iron or steel Sanitary ware and parts of 25.99.11.31 0 66 722 66 722 1 5 1 9 kg sanitary ware of iron or steel Sanitary ware and parts of 25.99.11.31 1 kg 200 200 1 sanitary ware of iron or steel 25.99.12 Table, kitchen or household articles and parts thereof, of iron, steel, copper or aluminium Table, kitchen or household articles and parts thereof of kg 25.99.12.45 iron other than cast iron, or 0 114 032 114 032 1 0 5 6 steel other than stainless (excl. enamelled) Iron or steel wool, pot scourers 25.99.12.80 and scouring or polishing pads, 0 ka 41 137 42 084 752 and gloves and the like 25.99.2 Other articles of base metal Paper trays, paper rests, pen trays, office-stamp stands and similar office or desk equipment, of base metal, 25.99.22 other than office furniture Filing cabinets, card-index cabinets, paper trays, paper rests, pen trays, office-stamp 25.99.22.00 stands and similar office or desk 0 kg 79 996 78 911 430 equipment, of base metal (excl. office furniture of heading 9403 and waste paper bins) 25.99.29 Other articles of base metal n.e.c. Iron or steel anchors, grapnels 25.99.29.11 and parts thereof (excluding 0 14 025 14 025 41 kq masonry anchors) Cast articles of iron or steel, 25.99.29.19 0 338 580 338 880 930 ka n.e.c.

Volume sold for regular production | Volume delivered for production under contract
 Sold value for regular production | Value of provision paid for production under contract

Type of production:

0 - Regular production | 1 - Production under contract

**PRODCOM results, 2020** 

Code	Product and activity		Measuring	Production	Sold/delivered	<b>Production value</b>
Code		production	unit	quantity	quantity	sold / fee paid
25.99.29.22	Forged or stamped articles of iron or steel, n.e.c.	0+1	kg	388 359	375 239	2 265
25.99.29.22	Forged or stamped articles of iron or steel, n.e.c.	0	kg	388 359	375 239	2 265
25.99.29.22	Forged or stamped articles of iron or steel, n.e.c.	1	kg	0	0	0
25.99.29.25	Finished products of iron/steel wire; snares, traps, etc., fodder ties, animal nose rings, mattress hooks, butchers' hooks, tile hangers, waste-paper baskets excluding lampshade frames	0	kg	24 701	24 701	101
25.99.29.33	Iron or steel pallets and similar platforms for handling goods	0	kg	6 467 908	6 549 471	24 223
25.99.29.35	Iron or steel reels for cables, piping and the like	0	kg	2 459	2 459	61
25.99.29.37	Iron or steel non-mechanical ventilators, guttering, hooks and similar articles used in the building industry (excluding forged or stamped)	0	kg	1 961 884	1 977 024	6 933
25.99.29.45	Articles of iron or steel, n.e.s.	0+1	kg	12 199 586	12 180 595	79 401
25.99.29.45	Articles of iron or steel, n.e.s.	0	kg	9 093 983	9 074 992	58 444
25.99.29.45	Articles of iron or steel, n.e.s.	1	kg	3 105 603	3 105 603	20 957
25.99.29.55	Articles of aluminium, n.e.c.	0+1	kg	1 463 907	1 455 848	13 298
25.99.29.55	Articles of aluminium, n.e.c.	0	kg	1 440 627	1 432 568	13 264
25.99.29.55	Articles of aluminium, n.e.c.	1	kg	23 280	23 280	34
25.99.29.58	Articles of copper, n.e.c.	0	kg	2 397	2 407	70
25.99.29.72	Articles of zinc, n.e.c.	0	kg	4 554 142	4 497 980	39 573
25.99.29.87	Base metal sign-plates, name- plates, address-plates and similar plates, numbers, letters and other symbols (excluding illuminated)	0	kg	83 848	83 848	2 246
26	Computer, electronic and opti	cal products				
26.1	Electronic components and bo	oards				
26.11	Electronic components					
26.11.2	Diodes and transistors					
26.11.22	Semiconductor devices; light-	emitting dio	des; mounte	d piezo-electric	crystals; parts the	ereof
26.11.22.40	Photosensitive semiconductor devices; solar cells, photo- diodes, photo-transistors, etc.	0	p/st	25	25	5 073
26.11.5	Bare printed circuit boards	'	'			
26.11.50	Bare printed circuit boards					
26.11.50.50	Printed circuits consisting only of conductor elements and contacts (excl. multiple printed circuits)	0	p/st	19 177	14 552	182

Type of production: 0 - Regular production | 1 - Production under contract

Code	Product and activity	Type of production	Measuring unit	Production quantity	Sold/delivered quantity	Production value sold / fee paid	
26.12	Loaded electronic boards	production	unit	quantity	quantity	sold / lee paid	
26.12.3	Smart cards						
26.12.30	Smart cards						
26.12.30.00	Smart cards	0	p/st	24	24	116	
<b>26.2</b>	Computers and peripheral equ		p/ st	27	27		
26.20	Computers and peripheral eq						
26.20.1		-	corios thora	~f			
	Computing machinery and pa				nusing at least a c	entral processing	
26.20.13	Digital automatic data processing machines, comprising in the same housing at least a central processing unit and an input and an output unit, whether or not combined						
26.20.13.00	Desk top PCs	0	p/st	7 579	7 573	4 557	
26.20.14	Digital automatic data processing machines presented in the form of systems						
26.20.14.00	Digital data processing machines: presented in the form of systems	0	p/st	9 328	8 159	2 642	
26.3	Communication equipment						
26.30	Communication equipment						
26.30.2	Electrical apparatus for line telephony or line telegraphy; videophones						
26.30.23	Other telephone sets and app apparatus for communication						
26.30.23.10	Base stations	0	p/st	32	32	17	
26.30.23.70	Other apparatus for the transmission or reception of voice, images or other data, including apparatus for communication in a wired or wireless network (such as a local or wide area network), other than transmission or reception apparatus of HS 8443, 8525, 8527 or 8528	0	p/st	1 230	1 257	126	
26.30.4	Aerials and aerial reflectors of apparatus and television cam		parts thereo	of; parts of radio	and television tra	ansmission	
26.30.40	Aerials and aerial reflectors of	all kind and	parts thereo	of; parts of radio	and television tra	ansmission	
26.30.40.35	apparatus and television came Outside aerials for radio or television reception via satellite (including rotor systems) (excluding aerial amplifiers and radio frequency oscillator units)	0	p/st	0	0	C	
26.30.40.39	Outside aerials for radio or television reception (including rotor systems) (excluding for reception via satellite, aerial amplifiers and radio frequency oscillator units)	0	p/st	110 845	110 845	1 63	
26.30.40.60	Other aerials and parts, suitable for use solely or principally with the apparatus of HS 8525 to 8528		kg	0	0	(	

 $^{\rm 0}$  Volume sold for regular production | Volume delivered for production under contract  $^{\rm 2}$  Sold value for regular production | Value of provision paid for production under contract

#### INDUSTRIAL PRODUCTION IN BOSNIA AND HERZEGOVINA PRODCOM results, 2020

continued in 000 KM **Production value** Production Sold/delivered Type of Measuring **Product and activity** Code production quantity sold / fee paid unit quantity 26.5 Measuring, testing and navigating equipment; watches and clocks 26.51 Measuring, testing and navigating equipment 26.51.1 Navigational, meteorological, geophysical and similar instruments and appliances 26.51.11 Direction-finding compasses; other navigational instruments and appliances Direction finding compasses (including magnetic, 26.51.11.20 0 p/st 21 21 116 gyroscopic, binnacle and position finding) Theodolites and tachymetres (tachometers); other surveying, hydrographic, oceanographic, hydrological, 26.51.12 meteorological or geophysical instruments and appliances Theodolites and tachymetres (tachometers); other surveying, hydrographic, oceanographic, 26.51.12.00 0 p/st 51 51 21 hydrological, meteorological or geophysical instruments and appliances 26.51.4 Instruments for measuring electrical quantities or ionising radiations 26.51.43 Instruments for measuring electrical quantities without a recording device Instruments for measuring 26.51.43.00 electrical quantities without a 926 926 532 1 p/st recording device 26.51.44 Instruments and apparatus for telecommunications Instruments and apparatus, for 26.51.44.00 0 p/st 34 34 98 telecommunications 26.51.6 Other measuring, checking and testing instruments and appliances 26.51.63 Gas, liquid or electricity supply or production meters Gas supply or production 26.51.63.30 1 1 5 6 1 1 5 5 0+1p/st 1519 meters (including calibrated) Gas supply or production 26.51.63.30 0 1 1 2 3 p/st 1 1 2 2 738 meters (including calibrated) Gas supply or production 26.51.63.30 1 781 p/st 33 33 meters (including calibrated) Electricity supply or production meters (including calibrated) 26.51.63.70 (excluding voltmeters, 0 137 813 131 492 16413 p/st ammeters, wattmeters and the like) 26.51.8 Parts and accessories for measuring, testing and navigating equipment 26.51.84 Parts and accessories for the goods of 26.51.63 and 26.51.64 Parts and accessories for 26.51.84.33 electricity supply or production 0 25 455 25 506 761 kg meters Parts and accessories for gas or liquid supply or production 26.51.84.35 0 p/st 372 372 35 meters excluding for pumps for liquids 26.7 **Optical instruments and photographic equipment** 

. . . . .

PRODCOM results, 2020

Code	Droduct and activity	Type of	Measuring	Production	Sold/delivered	<b>Production value</b>			
Code	Product and activity	production	unit	quantity	quantity	sold / fee paid			
26.70	Optical instruments and photo	ographic eq	uipment						
26.70.2	Other optical instruments and	parts there	of						
26.70.23	Liquid crystal devices; lasers, o	except laser	diodes; othe	r optical applian	ces and instrume	nts n.e.c.			
26.70.23.10	Telescopic sights for fitting to arms; periscopes; telescopes	0	p/st	355	355	552			
26.70.26	Parts and accessories of liquid instruments n.e.c.	crystal dev	ices, lasers (e	xcept laser diod	es), other optical	appliances and			
26.70.26.10	Parts and accessories of optical appliances and instruments of HS 9013	0	p/st	3	3	3			
27	Electrical equipment								
27.1	Electric motors, generators, transformers and electricity distribution and control apparatus								
27.11	Electric motors, generators and transformers								
27.11.1	Notors of an output <= 37,5 W; other DC motors; DC generators								
27.11.10	Motors of an output <= 37,5 W	Motors of an output <= 37,5 W; other DC motors; DC generators							
27.11.10.70	DC motors and generators of an output > 75 kW but <= 375 kW (excluding starter motors for internal combustion engines)	1	p/st	4 862	4 862	2 970			
27.11.2	Universal AC/DC motors of an	output > 37	,5 W; other A	C motors; AC ge	nerators (alternat	ors)			
27.11.24	AC motors, multi-phase, of an	output > 75	0 W but <= 7	5 kW					
27.11.24.03	Multi-phase AC motors of an output > 0,75 kW but <= 7,5 kW	0	p/st	5	5	3			
27.11.3	Electric generating sets and ro	otary conver	ters						
27.11.31	Generating sets with compres	sion-ignitio	n internal cor	nbustion piston	engines				
27.11.31.50	Generating sets with compression-ignition internal combustion piston engines of an output > 375 kVA but <= 750 kVA	0	p/st	190	191	3 115			
27.11.4	Electrical transformers								
27.11.42	Other transformers, having a	oower hand	ling capacity	<= 16 kVA					
27.11.42.40	Other transformers, n.e.c., having a power handling capacity <= 1 kVA	0	p/st	638 538	638 538	2 331			
	Ballasts for discharge lamps o	r tubes; oth	er inductors		· ·				
27.11.5	Ballasts for discharge lamps or tubes; other inductors								
	Ballasts for discharge lamps o	r tubes; oth							
<b>27.11.5</b> <b>27.11.50</b> 27.11.50.80	<b>Ballasts for discharge lamps o</b> Inductors (excluding induction coils, deflection coils for cathode-ray tubes, for discharge lamps and tubes)	r tubes; oth	p/st	450 494	450 494	2 301			
27.11.50	Inductors (excluding induction coils, deflection coils for cathode-ray tubes, for	0			450 494	2 301			

 $^{\rm D}$  Volume sold for regular production | Volume delivered for production under contract  $^{\rm 2}$  Sold value for regular production | Value of provision paid for production under contract

**PRODCOM results, 2020** 

Code	Product and activity	Type of	Measuring	Production	Sold/delivered	Production value		
Coue		production	unit	quantity	quantity	sold / fee paid		
27.11.61.10	Parts suitable for use solely or principally with electric motors and generators, electric generating sets and rotary converters, n.e.c. (excluding	0	kg	3 763 248	3 763 248	56 575		
	fuel cells)							
27.11.62	Parts of transformers, inducto	rs and static	converters					
27.11.62.03	Ferrite cores of transformers and inductors	0	kg	152 746	152 746	5 058		
27.11.62.05	Parts of transformers and inductors (excluding ferrite cores)	0	kg	1 386 408	1 386 408	10 304		
27.12	Electricity distribution and control apparatus							
27.12.1	Electrical apparatus for switch	ing or prote	cting electric	cal circuits, for a	voltage > 1 000 V	,		
27.12.10	Electrical apparatus for switch	ing or prote	cting electric	cal circuits, for a	voltage > 1 000 V	,		
27.12.10.30	Isolating switches and make- and-break switches >1kV	0	p/st	1 041 043	1 050 033	2 973		
27.12.10.90	Other apparatus for switching electrical circuits > 1 000 V	0	p/st	132 707	132 707	358		
27.12.2	Electrical apparatus for switching or protecting electrical circuits, for a voltage <= 1 000 V							
27.12.21	Fuses, for a voltage <= 1 000 V							
27.12.21.50	Fuses for a voltage <= 1 kV and for a current > 10 A but <= 63 A	0	p/st	380	380	1		
27.12.21.70	Fuses for a voltage <= 1 kV and for a current > 63 A	0	p/st	4 050	4 050	117		
27.12.23	Apparatus for protecting elect	rical circuits	s n.e.c., for a	voltage <= 1 000	V			
27.12.23.70	Electrical apparatus for protecting electrical circuits for a voltage <= 1 kV and for a current > 125 A (excluding fuses, automatic circuit breakers)	0	p/st	2 296 314	2 280 161	3 968		
27.12.3	Boards							
27.12.31	Boards and other bases, equip	ped with ele	ctrical switch	ing or protecting	apparatus, for a	voltage <= 1 000 V		
27.12.31.30	Numerical control panels with built-in automatic data- processing machine for a voltage <= 1 kV	0	p/st	2 769	2 769	5 323		
27.12.31.70	Other bases for electric control, distribution of electricity, voltage <= 1 000 V	0	p/st	1 663	1 703	494		
27.12.32	Boards and other bases, equip	ped with ele	ectrical switc	hing or protecti	ng apparatus, for	a voltage > 1 000 V		
27.12.32.03	Boards, cabinets and similar combinations of apparatus for electric control or the distribution of electricity, for a voltage > 1.000 V but <= 72,5 kV	0	p/st	15	15	31		

Code	Product and activity	Type of	Measuring	Production	Sold/delivered	Production value			
27 42 40		production	unit	quantity	quantity	sold / fee paid			
27.12.40	Parts of electricity distribution	n or control a	apparatus						
27.12.40.30	Boards, panels, consoles, desks, cabinets and other bases for apparatus for electric control or the distribution of electricity (excluding those equipped with their apparatus)	0	p/st	236 308	225 709	66 956			
27.12.40.90	Other parts of apparatus of HS 8535, 8536, 8537	0	kg	290 117	290 669	20 581			
27.2	Batteries and accumulators	Batteries and accumulators							
27.20	Batteries and accumulators								
27.20.1	Primary cells and primary bat	teries and pa	arts thereof						
27.20.12	Parts of primary cells and prim	nary batterie	25						
27.20.12.00	Parts of primary cells and primary batteries (excluding battery carbons, for rechargeable batteries)	0	kg	20 491	20 791	1 250			
27.20.2	Electric accumulators and part	ts thereof							
27.20.21	Lead-acid accumulators for sta	arting pistor	n engines						
27.20.21.10	Lead-acid accumulators of a kind used for starting piston engines (starter batteries), working with liquid electrolyte (excl. spent)	0	p/st	1 278	1 109	362			
27.3	Wiring and wiring devices								
27.32	Other electronic and electric w	vires and cal	oles						
27.32.1	Other electronic and electric w	vires and cal	oles						
27.32.11	Insulated winding wire								
27.32.11.00	Winding wire for electrical purposes	0	kg	121 907	121 907	1 016			
27.32.12	Coaxial cable and other coaxia	al electric co	nductors						
27.32.12.00	Insulated coaxial cables and other coaxial electric conductors for data and control purposes whether or not fitted with connectors	0	kg	211 527	211 527	14 588			
27.32.13	Other electric conductors, for	a voltage <=	= 1 000 V						
27.32.13.80	Other electric conductors, for a voltage <= 1 000 V, not fitted with connectors	0	kg	23 135 523	23 135 523	132 326			
27.32.14	Other electric conductors, for	a voltage > '	1 000 V						
27.32.14.00	Insulated electric conductors for voltage >1 000 V (excluding winding wire, coaxial cable and other coaxial electric conductors, ignition and other wiring sets used in vehicles, aircraft, ships)	0	kg	7 665 614	7 665 614	36 774			

 $^{\rm D}$  Volume sold for regular production | Volume delivered for production under contract  $^{\rm 2}$  Sold value for regular production | Value of provision paid for production under contract

#### INDUSTRIAL PRODUCTION IN BOSNIA AND HERZEGOVINA PRODCOM results, 2020

continued in 000 KM **Production value** Production Sold/delivered Type of Measuring Code **Product and activity** production sold / fee paid unit quantity quantity 27.33 Wiring devices 27.33.1 Wiring devices 27.33.14 **Electrical insulating fittings of plastics** Trunking, ducting and cable 27.33.14.10 trays for electrical circuits, of 590 895 4 999 0 kg 593 747 plastics **Electric lighting equipment** 27.4 27.40 **Electric lighting equipment** 27.40.2 Lamps and lighting fittings 27.40.22 Electric table, desk, bedside or floor-standing lamps Electric table, desk, bedside or 27.40.22.00 0 p/st 594 594 12 floor-standing lamps 27.40.24 Illuminated signs, illuminated name-plates and the like Illuminated signs, illuminated 27.40.24.00 name-plates and the like 0 807 869 2 546 p/st (including road signs) 27.40.25 Chandeliers and other electric ceiling or wall lighting fittings Chandeliers and other electric ceiling or wall lighting fittings 27.40.25.00 (excluding those used for 0 p/st 497 456 497 480 4 473 lighting public open spaces or thoroughfares) 27.40.3 Other lamps and lighting fittings 27.40.30 Other lamps and lighting fittings Searchlights and spotlights 27.40.30.10 (including for stage sets, 0 4910 4833 904 p/st photographic or film studios) Electrical lighting or visual signalling equipment for motor vehicles (excluding electric 27.40.30.30 filament or discharge lamps, 0 1818 1853 88 ka sealed beam lamp units, ultraviolet, infrared and arc lamps) Electric lamps and lighting fittings, of plastic and other materials, of a kind used for 27.40.30.90 filament lamps and tubular 0 1 4 5 4 1 4 5 4 37 p/st lamps, including lighting sets for Christmas trees and LED lamps 27.5 Domestic appliances 27.51 **Electric domestic appliances** 27.51.2 Other electrical domestic appliances n.e.c. 27.51.21 Electro-mechanical domestic appliances, with self-contained electric motor Other electromechanical 27.51.21.90 454 0 kg 454 21 appliances

Type of production: 0 - Regular production | 1 - Production under contract

Code	Product and activity	Type of	Measuring	Production	Sold/delivered	<b>Production value</b>
		production	unit	quantity	quantity	sold / fee paid
27.51.23	Electro-thermic hair-dressing	or hand-dry	ing apparatu	ıs; electric smoo	thing irons	
27.51.23.70	Electric smoothing irons	0	p/st	4 641	4 641	988
27.51.24	Other electro-thermic applian	ces			1	
27.51.24.30	Domestic electric coffee or tea makers (including percolators)	0	p/st	42	1 378	132
27.51.24.90	Electro-thermic appliances, for domestic use (excluding hairdressing appliances and hand dryers, space-heating and soil-heating apparatus, water heaters, immersion heaters, smoothing irons, microwave ovens, ovens, cookers, cooking plates, boiling rings, grillers, roasters, coffee makers, tea makers and toasters)	0	p/st	3 857	3 857	1 563
27.51.25	Electrical instantaneous or sto	orage water l	neaters and i	mmersion heate	ers	
27.51.25.30	Electric instantaneous water heaters	0	p/st	902	902	397
27.51.25.60	Electric water heaters and immersion heaters (excluding instantaneous water heaters)	0	p/st	132	120	41
27.51.3	Parts of electric domestic app	liances				
27.51.30	Parts of electric domestic app	liances				
27.51.30.30	Parts for electro-mechanical domestic appliances with a self-contained electric motor (excluding parts for vacuum cleaners)	1	kg	933 724	933 724	3 696
27.51.30.50	Parts for shavers and hair clippers with a self-contained electric motor	1	kg	475 583	475 583	3 162
27.52	Non-electric domestic applian	ces				
27.52.1	Domestic cooking and heating	g equipment	, non-electri	c		
27.52.12	Other domestic appliances, fo	r gas fuel or	for both gas	and other fuels,	for liquid fuel or	for solid fuel
27.52.12.34	Iron or steel gas domestic appliances, including heaters, grates, fires and braziers, for both gas and other fuels radiators (excluding cooking appliances and plate warmers )	0	p/st	1 798	1 798	3 282
27.52.12.70	Iron or steel solid fuel domestic appliances, including heaters, grates, fires and braziers (excluding cooking appliances and plate warmers)	0	p/st	2 336	2 395	1 993
27.52.2	Parts of stoves, cookers, plate	warmers an	d similar nor	n-electric domes	tic appliances	
27.52.20	Parts of stoves, cookers, plate	warmers an	d similar nor	n-electric domes	tic appliances	
27.52.20.00	Iron or steel parts of stoves, cookers, plate warmers and similar non-electric domestic appliances	0	kg	50 000	50 000	455

 $^{\rm 0}$  Volume sold for regular production | Volume delivered for production under contract  $^{\rm 2}$  Sold value for regular production | Value of provision paid for production under contract

#### INDUSTRIAL PRODUCTION IN BOSNIA AND HERZEGOVINA PRODCOM results, 2020

in 000 KM continued **Production value** Production Sold/delivered Type of Measuring Code **Product and activity** production sold / fee paid unit quantity quantity 27.9 Other electrical equipment 27.90 Other electrical equipment 27.90.1 Other electrical equipment and parts thereof 27.90.12 Electrical insulators; insulating fittings for electrical machines or equipment; electrical conduit tubing Electrical insulators (excluding 27.90.12.30 0 28 933 33 030 186 kg of glass or ceramics) Indicator panels with liquid crystal devices or light emitting diodes; electric sound or visual signalling 27.90.2 apparatus Indicator panels with liquid crystal devices or light emitting diodes; electric sound or visual signalling 27.90.20 apparatus Electrical apparatus for sound 0 9 803 9 803 27.90.20.80 kg 938 or visual signalling, n.e.c. Electrical soldering, brazing and welding tools, surface tempering and hot spraying machines and 27.90.3 apparatus 27.90.33 Parts of other electrical equipment; electrical parts of machinery or apparatus n.e.c. Electrical parts of machinery or 756 645 13 008 27.90.33.90 0+1kg 756 645 apparatus, n.e.c. Electrical parts of machinery or 27.90.33.90 0 678 645 678 645 12 177 kg apparatus, n.e.c. Electrical parts of machinery or 27.90.33.90 1 kg 78 000 78 000 831 apparatus, n.e.c. 27.90.4 Other electrical equipment n.e.c. Inverters, rectifiers, converters 27.90.41 Rectifiers (excluding of a kind used with telecommunication 27.90.41.30 apparatus, automatic data-0 p/st 417 407 790 processing machines and units thereof) Inverters having a power 27.90.41.55 0 359 362 745 p/st handling capacity > 7,5 kVA 27.90.44 Appliance cords, extension cords, and other electrical cord sets with insulated wire and connectors Appliance cords, extension cords, and other electrical cord kg 27.90.44.00 0+1 15 870 075 15 887 766 113 391 sets, for a voltage <= 1 kV, with insulated wire and connectors Appliance cords, extension cords, and other electrical cord 27.90.44.00 0 14 611 373 14 629 064 110 004 kg sets, for a voltage  $\leq 1 \text{ kV}$ , with insulated wire and connectors Appliance cords, extension cords, and other electrical cord 27.90.44.00 1 kg 1 258 702 1 258 702 3 387 sets, for a voltage <= 1 kV, with insulated wire and connectors 28 Machinery and equipment n.e.c. 28.1 **General-purpose machinery** 28.11 Engines and turbines, except aircraft, vehicle and cycle engines 28.11.2 Turbines 28.11.22 Hydraulic turbines and water wheels

**PRODCOM results, 2020** 

Code	Product and activity	Type of	Measuring	Production	Sold/delivered	<b>Production value</b>				
Code		production	unit	quantity	quantity	sold / fee paid				
28.11.22.00	Hydraulic turbines and water wheels	0	kW	558	558	191				
28.11.24	Wind turbines		·,		·					
28.11.24.00	Generating sets, wind-powered	0	p/st	584	584	2 876				
28.11.4	Parts for engines									
28.11.42	Parts for other engines n.e.c.									
28.11.42.00	Parts suitable for use solely or principally with compression- ignition internal combustion piston engines	0	kg	21 954	21 954	153				
28.12	Fluid power equipment									
28.12.1	Fluid power equipment, excep	t parts								
28.12.11	Linear acting hydraulic and pr	ear acting hydraulic and pneumatic motors (cylinders)								
28.12.11.30	Hydraulic cylinders	0	p/st	202 721	202 721	12 041				
28.12.11.80	Pneumatic linear acting actuators (including cylinders)	0	p/st	81	81	17				
28.12.15	ydraulic assemblies									
28.12.15.30	Reciprocating positive displacement hydraulic units, with pumps	0	p/st	3	3	36				
28.12.16	Hydraulic systems									
28.12.16.30	Hydraulic systems, with cylinders as actuators	0	p/st	136	136	479				
28.12.2	Parts of fluid power equipmen	t								
28.12.20	Parts of fluid power equipmen	t								
28.12.20.00	Parts of fluid power equipment	0	kg	41 586	41 586	1 102				
28.13	Other pumps and compressor	s								
28.13.1	Pumps for liquids; liquid eleva	tors								
28.13.11	Pumps for fuel, lubricants, coo	ling-mediu	m and concre	ete						
28.13.11.65	Fuel, lubricating or cooling- medium pumps for internal combustion engines	0	p/st	592 717	342 626	19 560				
28.14	Other taps and valves									
28.14.1	Taps, cocks, valves and similar	appliances	for pipes, bo	iler shells, tanks	, vats or the like					
28.14.11	Pressure-reducing, control, ch	eck and safe	ety valves							
28.14.11.60	Check valves for pipes, boiler shells, tanks, vats and the like	0	kg	3	3	C				
28.14.13	Process control valves, gate va	lves, globe	valves and o	ther valves						
28.14.13.15	Process control valves for pipes, boiler shells, tanks etc. excluding valves for pressure- reducing or oleohydraulic/ pneumatic power transmissions, check, safety/ relief valves, temp. regulators	0	kg	2 418	2 418	48				

 $^{\rm D}$  Volume sold for regular production | Volume delivered for production under contract  $^{\rm 2}$  Sold value for regular production | Value of provision paid for production under contract

**PRODCOM results, 2020** 

Code	Product and activity	Type of production	Measuring unit	Production quantity	Sold/delivered quantity	Production value sold / fee paid			
28.14.2	Parts of taps and valves and si		I	quantity	quantity	sola / ree para			
28.14.20	Parts of taps and valves and s	imilar article	95						
28.14.20.00	Parts for taps, cocks, valves and similar appliances for pipes, boiler shells, tanks, vats and the like (including for pressure reducing-valves and thermostatically controlled valves)	0	kg	625	625	10			
28.15	Bearings, gears, gearing and driving elements								
28.15.2	Other bearings, gears, gearing	Other bearings, gears, gearing and driving elements							
28.15.22	Transmission shafts (including	g cam and cr	ank shafts) a	nd cranks					
28.15.22.70	Other shafts	0	kg	3 451	3 451	35			
28.15.23	Bearing housings and plain sh	aft bearings	5						
28.15.23.50	Bearing housings not incorporating ball or roller bearings, plain shaft bearings	0	kg	12 675 865	12 679 736	33 438			
28.15.24	Gears and gearing; ball or roll	Gears and gearing; ball or roller screws; gear boxes and other speed changers							
28.15.24.33	Gear boxes, bevel and bevel/ spur and helical gear boxes	0	kg	0	0	0			
28.15.24.75	Other transmission elements (excluding gears and gearing, ball or roller screws, gearboxes and other speed changers)	0	kg	16 617	15 078	122			
28.15.26	Clutches and shaft couplings i	ncluding un	iversal joints	;					
28.15.26.00	Clutches and shaft couplings (including universal joints)	0	kg	669 790	686 220	4 121			
28.15.3	Parts of bearings, gearings an	d driving ele	ements						
28.15.31	Balls, needles and rollers; part	ts of ball or r	oller bearing	IS					
28.15.31.30	Balls, needles and rollers for ball or roller bearings	0	kg	1 673 000	1 909 000	12 807			
28.15.39	Parts of bearing and driving e	lements n.e.	с.						
28.15.39.50	Parts of transmission, cam and crankshafts, cranks, plain shaft bearings, gears, ball/ roller screws, gearboxes, torque converters, flywheels, pulleys, clutches, shaft couplings, universal joints	0	kg	103 748	103 748	8 029			
28.2	Other general-purpose machi	nery							
28.21	Ovens, furnaces and furnace b	ourners							
28.21.1	Ovens and furnace burners an	d parts ther	eof						
28.21.11	Furnace burners; mechanical	stokers and	grates; mech	anical ash discha	argers and the like	2			
28.21.11.70	Mechanical stokers (including their mechanical grates, mechanical ash dischargers and similar appliances)	0	p/st	4 202	3 532	9 525			

 $^{\rm 1)}$  Volume sold for regular production | Volume delivered for production under contract  $^{\rm 2)}$  Sold value for regular production | Value of provision paid for production under contract

**PRODCOM results, 2020** 

Code	Product and activity	Type of production	Measuring unit	Production quantity	Sold/delivered quantity	Production value sold / fee paid			
28.21.14	Parts of furnace burners, furn		1	quantity	quantity	sold / lee paid			
28.21.14.30	Parts for furnace burners for liquid fuel, for pulverised solid fuel or for gas, for mechanical stokers, mechanical grates, mechanical ash discharges and similar appliances	0	kg	700	700	25			
28.21.14.50	Parts for non-electric industrial or laboratory furnaces and ovens	1	kg	307 605	307 605	1 942			
28.22	Lifting and handling equipment								
28.22.1	Lifting and handling equipme	Lifting and handling equipment and parts thereof							
28.22.14	Derricks; cranes; mobile lifting	g frames, str	addle carrier	s and works truc	ks fitted with a cr	ane			
28.22.14.20	Overhead travelling cranes on fixed support	0	p/st	104	104	4 538			
28.22.16	ifts, skip hoists, escalators and moving walkways								
28.22.16.30	Electrically operated lifts and skip hoists	0	p/st	283	283	14 171			
28.22.16.50	Lifts and skip hoists (excluding electrically operated)	0	p/st	170	170	5 941			
28.22.16.70	Escalators and moving walkways	0	p/st	2	2	50			
28.22.17	Pneumatic and other continue	ous action el	evators and	conveyors, for g	oods or materials				
28.22.17.95	Continuous-action elevators or conveyors for goods or materials (excluding pneumatic elevators or conveyors, those designed for use underground, bucket type, belt type, roller conveyors)	0	p/st	0	0	0			
28.22.18	Other lifting, handling, loadin	g or unloadi	ing machiner	у					
28.22.18.40	Lifting, handling, loading or unloading machinery, n.e.s.	0	p/st	24 325	23 073	8 169			
28.22.19	Parts of lifting and handling e	quipment							
28.22.19.30	Parts of machinery of HS 8425, 8427 and 8428 (excluding lift, skip hoists or escalators)	0	kg	2 472 940	2 474 543	19 332			
28.22.19.50	Parts of lifts, skip hoists or escalators	0	kg	169	169	130			
28.22.19.70	Parts of self-propelled works trucks, not fitted with lifting or handling equipment, of the type used in factories, warehouses, dock areas or airports for short distance transport of goods, incl. tractors for railways station platforms, n.e.s.	0	kg	71 280	71 280	1 497			
28.22.2	Buckets, shovels, grabs and g	rips for crane	es, excavator	s and the like					
28.22.20	Buckets, shovels, grabs and grips for cranes, excavators and the like								

 $^{\rm 0}$  Volume sold for regular production | Volume delivered for production under contract  $^{\rm 2}$  Sold value for regular production | Value of provision paid for production under contract

**PRODCOM results, 2020** 

Code	Product and activity	Type of	Measuring	Production	Sold/delivered	Production value				
		production	unit	quantity	quantity	sold / fee paid				
28.22.20.00	Buckets, shovels, grabs and grips for cranes, excavators and the like	0	kg	425 407	425 407	3 713				
28.23	Office machinery and equipme	ent (except o	computers ar	nd peripheral eq	uipment)					
28.23.1	Accounting machines and sim	ilar machine	s incorporat	ing a calculating	) device					
28.23.10	Accounting machines and sim	ilar machine	s incorporat	ing a calculating	) device					
	Accounting machines and		_							
28.23.10.00	similar machines incorporating a calculating device	0	p/st	733	308	139				
28.25	Non-domestic cooling and ver	on-domestic cooling and ventilation equipment								
28.25.1	Heat exchange units; non-don	nestic air coi	nditioning m	achines, refrige	ration and freezin	g equipment				
28.25.11	Heat exchange units and mach	ninery for lic	uefying air c	or other gases						
28.25.11.30	Heat exchange units	0	p/st	496	496	190				
28.25.13	Refrigeration and freezing equ	upment and	-	. except househ	old type equipme	ent				
	Refrigerated show-cases and			, <b>.</b>						
28.25.13.35	counters incorporating a refrigerating unit or evaporator (excluding for frozen food storage)	0	p/st	77	77	480				
28.25.13.90	Other refrigerating or freezing equipment	0	p/st	901	901	1 409				
28.25.14	Machinery and apparatus for t	Machinery and apparatus for filtering or purifying gases n.e.c.								
28.25.14.10	Machinery and apparatus for filtering or purifying air (excluding intake filters for internal combustion engines)	0	p/st	29 591	29 591	9 278				
28.25.3	Parts of refrigeration and free	zing equipm	nent and hea	t pumps	1	1				
28.25.30	Parts of refrigeration and free	zina eauipm	nent and heat	t pumps						
	Parts for non-domestic	9 - 4p		• P P P P P P P P P P P P P P P P P P P P P P						
28.25.30.50	refrigerating equipment (including evaporators and condensers)	0	p/st	307 798	307 798	3 951				
28.25.30.70	Parts of refrigerating or freezing equipment and heat pumps, n.e.s.	0	kg	2 504 227	2 504 227	12 947				
28.25.30.80	Parts of machinery, plant and laboratory equipment, whether or not electrically heated, for the treatment of materials by a process involving a change of temperature, and of non- electric instantaneous and storage water heaters, n.e.c.	0+1	kg	238 865	238 865	1 769				
28.25.30.80	Parts of machinery, plant and laboratory equipment, whether or not electrically heated, for the treatment of materials by a process involving a change of temperature, and of non- electric instantaneous and storage water heaters, n.e.c.	0	kg	15 144	15 144	37				

Code	Product and activity	Type of	Measuring	Production	Sold/delivered	<b>Production value</b>			
Code		production	unit	quantity	quantity	sold / fee paid			
28.25.30.80	Parts of machinery, plant and laboratory equipment, whether or not electrically heated, for the treatment of materials by a process involving a change of temperature, and of non- electric instantaneous and storage water heaters, n.e.c.	1	kg	223 721	223 721	1 397			
28.29	Other general-purpose machinery n.e.c.								
28.29.1	Gas generators, distilling and	filtering app	aratus						
28.29.13	Oil filters, petrol filters and int	ake air filter	s for interna	l combustion en	gines				
28.29.13.30	Oil or petrol-filters for internal combustion engines	0	p/st	13 342 576	13 129 752	37 077			
28.29.13.50	Intake air filters for internal combustion engines	0	p/st	4 753 548	4 776 287	22 118			
28.29.2	Machinery for cleaning, filling guns, steam or sand blasting r			ottles or other co	ntainers; fire exti	nguishers, spray			
28.29.21	Machinery for cleaning, filling, packing or wrapping bottles or other containers								
28.29.21.80	Machinery for packing or wrapping (excluding for filling, closing, sealing, capsuling or labelling bottles, cans, boxes, bags or other containers)	0	p/st	6	6	157			
28.29.22	Fire extinguishers, spray guns for use in agriculture	, steam or sa	nd blasting	machines and si	milar mechanical	appliances, except			
28.29.22.10	Fire extinguishers	0	p/st	50 800	50 800	268			
28.29.22.40	Other mechanical appliances for projecting, dispersing or spraying	0	p/st	8	7	431			
28.29.3	Industrial, household and oth	er weighing	and measur	ing machinery					
28.29.39	Other weighing and measurin	g machinery	,						
28.29.39.40	Other weighing machinery	0	p/st	248	248	198			
28.29.8	Parts of other general-purpos	e machinery	n.e.c.						
28.29.82	Parts of centrifuges; parts of f	iltering or pu	urifying mac	hinery and appa	ratus for liquids o	or gases			
28.29.82.50	Parts for filtering and purifying machinery and apparatus, for liquids or gases (excluding for centrifuges and centrifugal dryers)	0	kg	1 109 143	1 134 511	21 209			
28.29.85	Parts of dish washing machine	es and machi	ines for clea	ning, filling, pack	ing or wrapping				
28.29.85.10	Parts of dish-washing machines	1	kg	59 577	59 577	288			
28.3	Agricultural and forestry mac	ninery							
28.30	Agricultural and forestry mac	ninery							
28.30.1	Pedestrian-controlled tractors	5							
28.30.10	Pedestrian-controlled tractors								

**PRODCOM results, 2020** 

Code	Product and activity	Type of production	Measuring unit	Production quantity	Sold/delivered quantity	Production value sold / fee paid			
28.30.10.00	Pedestrian-controlled tractors	0	p/st	479	479	2 710			
28.30.3	Soil machinery								
28.30.31	Ploughs								
28.30.31.40	Ploughs	0	p/st	439	445	453			
28.30.32	Harrows, scarifiers, cultivators	, weeders ar	nd hoes						
28.30.32.20	Disc harrows	0	p/st	53	54	295			
28.30.32.70	Weeders and hoes	0	p/st	0	0	0			
28.30.6	Machinery for projecting, disp	chinery for projecting, dispersing or spraying liquids or powders for agriculture or horticulture							
28.30.60	Machinery for projecting, disp	ersing or sp	raying liquid	s or powders fo	r agriculture or ho	orticulture			
28.30.60.10	Agricultural or horticultural watering appliances	0	p/st	0	1	17			
28.30.60.30	Portable mechanical appliances with or without a motor, for projecting, dispersing or spraying liquids or powders, for agricultural or horticultural use (excluding watering appliances)	0	p/st	2	2	20			
28.30.60.90	Other appliances, agricultural or horticultural	0	p/st	53	65	173			
28.30.8	Other agricultural machinery								
28.30.86	Agricultural, horticultural, for	estry, poultr	y- or bee-kee	eping machinery	n.e.c.				
28.30.86.30	Forestry machinery	0	p/st	1 007	1 007	4 198			
28.30.9	Parts of agricultural machiner agricultural and forestry mach		ment; sub-co	ntracted operat	ions as part of ma	anufacturing of			
28.30.91	Parts of harvester and threshers n.e.c.								
28.30.91.00	Parts of machinery and apparatus of HS 8433	0	kg	145 120	145 120	466			
28.30.92	Parts of soil machinery								
28.30.92.00	Parts of agricultural, horticultural or forestry machinery for soil preparation or cultivation	0	kg	753 688	758 438	2 458			
28.4	Metal forming machinery and	machine too	ols						
28.41	Metal forming machinery								
28.41.2	Lathes, boring and milling ma	chine tools f	or working n	netal					
28.41.24	Machine tools for planing, sav	/ing, cutting	-off or other	wise cutting met	tal				
28.41.24.70	Sawing or cutting-off machines for working metals, metal carbides or cermets	0	p/st	4	4	16			
28.41.3	Other machine tools for worki	ng metal							
	Machines for punching and no		_						

Type of production: 0 - Regular production | 1 - Production under contract

Code	Product and activity	Type of	Measuring	Production	Sold/delivered	Production value
		production	unit	quantity	quantity	sold / fee paid
28.41.32.40	Numerically controlled punching or notching machines for working metal (including presses, combined punching and shearing machines)	0	p/st	2	2	78
28.41.33	Forging or die-stamping mach	nines and ha	mmers; hydr	aulic presses an	d presses for worl	king metal n.e.c.
28.41.33.50	Hydraulic presses for working metal n.e.c.	0	p/st	3	3	162
28.41.4	Parts and accessories for meta	alworking ma	achine tools			
28.41.40	Parts and accessories for meta	alworking ma	achine tools			
28.41.40.50	Parts and accessories for metal forming machine-tools (excluding tool holders and self-opening dieheads, work holders, dividing heads and other special attachments for machine-tools)	0	kg	727 845	727 845	7 200
28.49	Other machine tools	1			l	
28.49.1	Machine tools for working sto	ne, wood an	d similar har	d materials		
28.49.12	Machine tools for working wo electroplating machinery	od, cork, boı	ne, hard rubb	er, hard plastics	s or similar hard n	naterials;
28.49.12.20	Multi-purpose machines where the workpiece is automatically transferred between operations for working wood, cork, bone,	0	p/st	43	44	978
	hard rubber, hard plastics or similar hard materials					
28.49.12.87	Presses for the manufacture of particle board or fibre building board of wood or other ligneous materials, and other machines with individual functions for treating wood or cork	0	p/st	3	3	17
28.49.12.90	Machine tools for working wood, cork, bone, hard rubber, hard plastics or similar hard materials, n.e.c	0	p/st	99	104	292
28.49.2	Tool holders					
28.49.22	Work holders for machine too	ls				
28.49.22.70	Work holders for machine-tools and hand tools (excluding jigs and fixtures for specific applications, and sets of standard jig and fixture components, those for lathes)	0	kg	63 209	63 209	197
	Parts and accorsorios of mach	ine tools for	working woo	od, cork, stone, ł	hard rubber and s	imilar hard
28.49.24						
<b>28.49.24</b> 28.49.24.30	materials Parts and accessories for machines of HS 8464	0	kg	116 784	116 784	817

 $^{\rm 0}$  Volume sold for regular production | Volume delivered for production under contract  $^{\rm 2}$  Sold value for regular production | Value of provision paid for production under contract

#### INDUSTRIAL PRODUCTION IN BOSNIA AND HERZEGOVINA PRODCOM results, 2020

continued in 000 KM **Production value** Production Sold/delivered Type of Measuring Code **Product and activity** production quantity sold / fee paid unit quantity 28.9 Other special-purpose machinery 28.92 Machinery for mining, quarrying and construction Machinery for sorting, grinding, mixing and similar treatment of earth, stone, ores and other mineral 28.92.4 substances Machinery for sorting, grinding, mixing and similar treatment of earth, stone, ores and other mineral 28.92.40 substances Sorting, screening, separating, washing machines; crushing, grinding, mixing, kneading 28.92.40.30 machines excluding concrete/ 0 1 83 p/st 1 mortar mixers, machines for mixing mineral substances with bitumen 28.92.6 Parts of machinery for mining, quarrying and construction 28.92.61 Parts for boring or sinking or excavating machinery; parts of cranes Parts for earthmoving equipment, ships' derricks, cranes, mobile lifting frames 28.92.61.50 excluding buckets, shovels, 0 kg 263 535 262 745 9367 grabs, grips, blades (all types of construction equipment), for boring/sinking machinery 28.92.62 Parts of machinery for sorting, grinding or other treatment of earth, stone and the like 28.92.62.00 33 704 33 704 210 Parts of machinery of HS 8474 0 kq 28.93 Machinery for food, beverage and tobacco processing 28.93.1 Machinery for food, beverage and tobacco processing, except parts thereof 28 93 15 Non-electric bakery ovens; non-domestic equipment for cooking or heating Non-domestic equipment for cooking or heating food 1 008 28.93.15.80 (excluding non-electric tunnel 1 p/st 1 008 240 ovens, non-electric bakery ovens, non-electric percolators) 28.93.17 Machinery for the industrial preparation or manufacture of food or drink, including fats or oils Bakery machinery (excl. ovens 28.93.17.13 0+1 46 1 792 p/st 46 and dough rollers) Bakery machinery (excl. ovens 28.93.17.13 0 32 32 967 p/st and dough rollers) Bakery machinery (excl. ovens 28.93.17.13 14 14 825 1 p/st and dough rollers) 28.93.3 Parts of machinery for food, beverage and tobacco processing 28.93.32 Parts of machinery for food processing 131 794 131 794 28.93.32.00 Parts of machinery of HS 8438 0+1 kg 5 409 28.93.32.00 Parts of machinery of HS 8438 0 kg 126 124 126 124 5 2 3 7 28.93.32.00 Parts of machinery of HS 8438 1 kg 5 670 5 6 7 0 172 28.93.34 Parts of machines for cleaning, sorting or grading seed, grain or dried leguminous vegetables

**Type of production: 0** - Regular production | **1** - Production under contract

continued		Type of	Measuring	Production	Sold/delivered	in 000 KN Production value				
Code	Product and activity	production	unit	quantity	quantity	sold / fee paid				
28.93.34.00	Parts of machinery of HS 8437	0	kg	15 950	15 950	695				
28.94	Machinery for textile, appare	and leather	production							
28.94.1	Machinery for preparing, spin	ning, weavi	ng and knitti	ng textiles						
28.94.11	Machines for extruding, draw textile fibres	ing, texturin	g or cutting	man-made textil	e materials; mach	nines for preparing				
28.94.11.00	Machines for extruding, drawing, texturing or cutting man-made textile materials; machines for preparing textile fibres	0	p/st	0	0	0				
28.94.5		Parts and accessories of machines for weaving and spinning and for machinery for other production of extiles and apparel and for the working of leather								
28.94.52	Parts of machinery for other p	oroduction o	f textiles and	l apparel and for	the working of le	eather				
28.94.52.10	Parts for household or laundry- type washing machines (including for those that both wash and dry)	0	kg	621 441	607 078	1 602				
28.95	Machinery for paper and pape	achinery for paper and paperboard production								
28.95.1	Machinery for paper and paperboard production and parts thereof									
28.95.11	Machinery for paper and pape	erboard pro	duction, exce	pt parts thereof						
28.95.11.15	Machinery for making paper or paperboard	0	p/st	0	0	0				
28.95.11.17	Machinery for finishing paper or paperboard	0	p/st	8	8	4 736				
28.95.12	Parts of machinery for paper a	and paperbo	ard product	ion						
28.95.12.70	Parts for cutting machines, machines for making bags, sacks/ envelopes, making cartons, boxes, cases, tubes, drums/similar containers, for moulding articles in paper, -pulp, -board	0	kg	118 545	118 545	217				
28.99	Other special-purpose maching	nery n.e.c.								
28.99.1	Printing and bookbinding ma	chinery								
28.99.12	Machinery, apparatus and eq	uipment, for	type-setting	, for preparing o	or making printing	g blocks, plates				
28.99.12.00	Machinery, apparatus and equipment, for type-setting, for preparing or making printing blocks, plates	0	p/st	1 703	1 703	608				
28.99.3	Special-purpose machinery n									
28.99.39	Aircraft launching gear; deck- machinery n.e.c.	arrestors or	similar gear;	tyre balancing e	equipment; specia	al-purpose				
28.99.39.56	Other machines and mechanical appliances of HS 84, n.e.c.	0	p/st	30	30	1 314				
28.99.5	Parts of machines and appara boules or wafers, semiconduc special-purpose machinery									

 $^{\rm 0}$  Volume sold for regular production | Volume delivered for production under contract  $^{\rm 2}$  Sold value for regular production | Value of provision paid for production under contract

#### INDUSTRIAL PRODUCTION IN BOSNIA AND HERZEGOVINA **PRODCOM results, 2020**

Code	Product and activity	Type of production	Measuring unit	Production quantity	Sold/delivered quantity	Production value sold / fee paid		
28.99.52	Parts of other special-purpose		unic	quantity	quantity	solu / lee palu		
28.99.52.30	Parts for machines for assembling electric/electronic lamps, tubes/valves/flashbulbs, in glass envelopes, for manufacturing/ hot working glass/glassware excluding moulds for glass making	0	kg	225 000	225 000	2 250		
28.99.52.80	Parts of machines of HS 8479	0	kg	156 107	157 107	1 969		
29	Motor vehicles, trailers and semi-trailers							
29.2	Bodies (coachwork) for motor	vehicles; tra	ilers and sen	ni-trailers				
29.20	Bodies (coachwork) for motor vehicles; trailers and semi-trailers							
29.20.1	Bodies for motor vehicles							
29.20.10	Bodies for motor vehicles							
29.20.10.50	Bodies for lorries, vans, buses, coaches, tractors, dumpers and special purpose motor vehicles including completely equipped and incomplete bodies, vehicles for the transport of >= 10 persons	0	p/st	4 366	4 357	11 900		
29.20.2	Trailers and semi-trailers; cont	tainers						
29.20.23	Other trailers and semi-trailers							
29.20.23.00	Other trailers and semi-trailers n.e.c.	0+1	p/st	196	190	6 644		
29.20.23.00	Other trailers and semi-trailers n.e.c.	0	p/st	178	172	5 737		
29.20.23.00	Other trailers and semi-trailers n.e.c.	1	p/st	18	18	907		
29.20.3	Parts of trailers, semi-trailers	and other ve	hicles, not m	echanically pro	pelled			
29.20.30	Parts of trailers, semi-trailers	and other ve	hicles, not m	echanically proj	pelled			
29.20.30.30	Chassis for trailers, semi-trailers and other vehicles which are not mechanically propelled	0+1	p/st	1 037	1 037	7 438		
29.20.30.30	Chassis for trailers, semi-trailers and other vehicles which are not mechanically propelled	0	p/st	1 037	1 037	7 438		
29.20.30.30	Chassis for trailers, semi-trailers and other vehicles which are not mechanically propelled	1	p/st	0	0	0		
29.20.30.90	Parts for trailers, semi-trailers and other vehicles which are not mechanically propelled (excluding chassis, bodies, axles)	0+1	kg	1 559 092	1 559 092	6 823		
29.20.30.90	Parts for trailers, semi-trailers and other vehicles which are not mechanically propelled (excluding chassis, bodies, axles)	0	kg	1 559 092	1 559 092	6 823		

Code	Product and activity	Type of	Measuring	Production	Sold/delivered	<b>Production value</b>		
Code		production	unit	quantity	quantity	sold / fee paid		
29.20.30.90	Parts for trailers, semi-trailers and other vehicles which are not mechanically propelled (excluding chassis, bodies, axles)	1	kg	0	0	C		
29.3	Parts and accessories for mote	or vehicles						
29.31	Electrical and electronic equipment for motor vehicles							
29.31.1	Ignition wiring sets and other wiring sets of a kind used in vehicles, aircraft or ships							
29.31.10	Ignition wiring sets and other	wiring sets o	of a kind use	d in vehicles, air	craft or ships			
29.31.10.00	Insulated ignition wiring sets and other wiring sets of a kind used in vehicles, aircraft or ships	1	kg	345 338	345 338	4 129		
29.31.2	Other electrical equipment for motor vehicles and parts thereof							
29.31.21	Sparking plugs; ignition mag	netos; magno	eto-dynamo	s; magnetic flyw	heels; distributor	s; ignition coils		
29.31.21.30	Sparking plugs	0	p/st	1 118 619	1 366 583	1 534		
29.31.21.70	Distributors and ignition coils	0	kg	683	683	281		
29.31.22	Starter motors and dual purpose starter-generators; other generators and other equipment							
29.31.22.30	Starter motors and dual- purpose starter-generators	0	kg	2 770 791	2 770 791	18 883		
29.31.22.70	Equipment, n.e.c., for internal combustion engines	0	kg	1 921 784	1 921 784	2 883		
29.31.23	Electrical signalling equipment, windscreen wipers, defrosters and demisters for motor vehicles and motorcycles							
29.31.23.30	Sound signalling burglar alarms, electrical, of a kind used for motor vehicles	0	p/st	12	12	21		
29.31.3	Parts of other electrical equip	ment for mo	tor vehicles	and motorcycles				
29.31.30	Parts of other electrical equip	ment for mo	tor vehicles	and motorcycles				
29.31.30.30	Parts of electrical ignition or starting equipment, generators and cut-outs for internal combustion engines	0	kg	119 513	119 489	5 267		
29.32	Other parts and accessories fo	or motor veh	icles					
29.32.1	Seats for motor vehicles							
29.32.10	Seats for motor vehicles							
29.32.10.00	Seats for motor vehicles	0	p/st	206 960	206 960	4 036		
29.32.2	Safety seat belts, airbags and parts and accessories of bodies							
29.32.20	Safety seat belts, airbags and	parts and ac	cessories of	bodies				
29.32.20.90	Parts and accessories of bodies (including cabs), n.e.c.	0	kg	4 933 533	4 933 533	29 728		
29.32.3	Parts and accessories n.e.c., for motor vehicles							
29.32.30	Parts and accessories n.e.c., for motor vehicles							

 $^{\rm 0}$  Volume sold for regular production | Volume delivered for production under contract  $^{\rm 2}$  Sold value for regular production | Value of provision paid for production under contract

**PRODCOM results, 2020** 

Code	Product and activity	Type of production	Measuring unit	Production quantity	Sold/delivered quantity	Production value sold / fee paid		
	Brakes and servo-brakes	production	umt	quantity	quantity	solu / lee palu		
29.32.30.20	and their parts (excluding unmounted linings or pads)	0	kg	91 180	75 399	452		
29.32.30.63	Silencers and exhaust pipes; parts thereof	0	kg	2 113 303	2 111 737	31 143		
29.32.30.67	Steering wheels, steering columns and steering boxes; parts thereof	0	kg	3 000	3 000	39		
29.32.30.90	Other parts and accessories, n.e.c., for vehicles of HS 8701 to 8705	0+1	kg	6 829 325	6 775 096	166 708		
29.32.30.90	Other parts and accessories, n.e.c., for vehicles of HS 8701 to 8705	0	kg	6 694 044	6 643 577	163 220		
29.32.30.90	Other parts and accessories, n.e.c., for vehicles of HS 8701 to 8705	1	kg	135 281	131 519	3 488		
30	Other transport equipment							
30.1	Ships and boats							
30.12	Pleasure and sporting boats							
30.12.1	Pleasure and sporting boats							
30.12.19	Other vessels for pleasure or sports; rowing boats and canoes							
30.12.19.70	Other vessels for pleasure or sports n.e.c.; rowing boats and canoes	0	p/st	48	48	441		
30.2	Railway locomotives and rolli	ng stock	· ·					
30.20	Railway locomotives and rolli	ng stock						
30.20.9	Reconditioning and fitting ou stock; sub-contracted operati							
30.20.91	Reconditioning and fitting ou stock	t services ("c	ompleting")	of railway and t	ramway locomoti	ves and rolling-		
30.20.91.00	Reconditioning of railway and tramway locomotives and rolling-stock	0	ef. hrs	77 346	77 346	1 160		
30.3	Air and spacecraft and related	l machinery						
30.30	Air and spacecraft and related	d machinery						
30.30.6	Overhaul and conversion serv	vices of aircra	oft and aircra	ft engines				
30.30.60	Overhaul and conversion serv	vices of aircra	oft and aircra	ft engines				
30.30.60.30	Reconditioning of civil aircraft engines	0	ef. hrs	37 302	37 302	8 083		
30.9	Transport equipment n.e.c.							
30.91	Motorcycles							
30.91.1	Motorcycles and side-cars							
30.91.11	Motorcycles and cycles with a cm <sup>3</sup>	n auxiliary n	notor with re	ciprocating inte	rnal combustion p	biston engine <= 50		
	1							

Type of production: 0 - Regular production | 1 - Production under contract

Code	Product and activity	Type of	Measuring	Production	Sold/delivered	Production value			
		production	unit	quantity	quantity	sold / fee paid			
30.91.11.00	Motorcycles and cycles with an auxiliary motor with reciprocating internal combustion piston engine <= 50 cm3	0	p/st	40	70	160			
30.92	Bicycles and invalid carriages								
30.92.1	Bicycles and other cycles, not motorised								
30.92.10	Bicycles and other cycles, not motorised								
30.92.10.00	Bicycles and other cycles (including delivery tricycles), non-motorised	0	p/st	175	2 238	444			
30.92.3	Parts and accessories of bicyc	les and othe	r cycles, not i	notorised, and o	of invalid carriage	S			
30.92.30	Parts and accessories of bicyc	les and othe	r cycles, not ı	notorised, and o	of invalid carriage	S			
30.92.30.10	Frames and forks, for bicycles	0	p/st	3 774	3 774	799			
30.92.30.60	Parts and accessories of bicycles and other cycles, not motorised (excl. frames, front forks, lighting or visual signalling equipment of a kind used on bicycles)	0	p/st	1 463	1 491	28			
30.99	Other transport equipment n.e.c.								
30.99.1	Other transport equipment n.e.c.								
30.99.10	Other transport equipment n.	.e.c.							
30.99.10.00	Vehicles not mechanically propelled including industry trolleys, barrows, luggage trucks, hopper-trucks, hand pulled golf trolleys, shopping trolleys	0	p/st	0	0	0			
31	Furniture								
31.0	Furniture								
31.00	Seats and parts thereof; parts	of furniture							
31.00.1	Seats and parts thereof								
31.00.11	Seats, primarily with metal fra	ames							
31.00.11.70	Upholstered seats with metal frames (excluding swivel seats, medical, surgical, dental or veterinary seats, barbers' or similar chairs, for motor vehicles, for aircraft)	0	p/st	183 647	183 647	30 859			
31.00.11.90	Non-upholstered seats with metal frames (excluding medical, surgical, dental or veterinary seats, barbers' or similar chairs, swivel seats)	0	p/st	63 294	70 149	5 528			
31.00.12	Seats, primarily with wooden frames								

 $^{\rm 0}$  Volume sold for regular production | Volume delivered for production under contract  $^{\rm 2}$  Sold value for regular production | Value of provision paid for production under contract

**PRODCOM results, 2020** 

Code	Product and activity	Type of	Measuring	Production	Sold/delivered	Production value		
Coue		production	unit	quantity	quantity	sold / fee paid		
31.00.12.10	Seats convertible into beds (excluding garden seats or camping equipment)	0	p/st	115 221	116 618	47 444		
31.00.12.50	Upholstered seats with wooden frames (including three piece suites) (excluding swivel seats)	0	p/st	2 048 879	2 047 907	165 066		
31.00.12.90	Non-upholstered seats with wooden frames (excluding swivel seats)	0	p/st	218 869	223 428	9 739		
31.00.13	Other seats							
31.00.13.00	Other seats, of HS 9401, n.e.c.	0	p/st	1 419	1 432	314		
31.00.14	Parts of seats							
31.00.14.00	Parts of seats	0	p/st	1 713 598	1 823 747	36 453		
31.00.2	Parts of furniture (except seat	s)						
31.00.20	Parts of furniture (except seat	s)						
31.00.20.30	Parts of furniture, of metal, n.e.s. (excl. of seats and medical, surgical, dental or veterinary furniture)	0+1	kg	3 015 390	3 038 038	13 633		
31.00.20.30	Parts of furniture, of metal, n.e.s. (excl. of seats and medical, surgical, dental or veterinary furniture)	0	kg	1 077 111	1 099 759	12 508		
31.00.20.30	Parts of furniture, of metal, n.e.s. (excl. of seats and medical, surgical, dental or veterinary furniture)	1	kg	1 938 279	1 938 279	1 124		
31.00.20.50	Parts of furniture, of wood, n.e.s. (excl. seats)	0	m³	7 044	6 961	9 280		
31.00.20.90	Parts of furniture, n.e.s. (excl. of metal or wood, and of seats and medical, surgical, dental or veterinary furniture)	0	kg	372	372	39		
31.01	Office and shop furniture							
31.01.1	Office and shop furniture							
31.01.11	Metal furniture of a kind used	in offices						
31.01.11.00	Metal furniture for offices	0	p/st	1 215	1 215	703		
31.01.12	Wooden furniture of a kind us	ed in offices	11					
31.01.12.00	Wooden furniture of a kind used in offices	0	p/st	41 420	41 250	8 341		
31.01.13	Wooden furniture for shops							
31.01.13.00	Wooden furniture for shops	0	p/st	478	478	364		
31.02	Kitchen furniture							
31.02.1	Kitchen furniture							
31.02.10	Kitchen furniture							

Code	Product and activity	Type of	Measuring	Production	Sold/delivered	Production value		
	Kitchen furniture	production 0+1	unit	quantity	quantity	sold / fee paid		
31.02.10.00			p/st	174 190	170 107	52 396		
31.02.10.00	Kitchen furniture	0	p/st	174 190	170 107	52 396		
31.02.10.00	Kitchen furniture	1	p/st	0	0	0		
31.03	Mattresses							
31.03.1	Mattresses							
31.03.11	Mattress supports							
31.03.11.00	Mattress supports (including wooden or metal frames fitted with springs or steel wire mesh, upholstered mattress bases, with wooden slats, divans)	0	p/st	578 635	578 957	73 416		
31.03.12	Mattresses, excluding mattres	s supports						
31.03.12.30	Mattresses of cellular rubber (including with a metal frame) (excluding water-mattresses, pneumatic mattresses)	0	p/st	4 688	3 919	349		
31.03.12.50	Mattresses of cellular plastics (including with a metal frame) (excluding water-mattresses, pneumatic mattresses)	0	p/st	43 850	44 350	8 100		
31.03.12.70	Mattresses with spring interiors (excluding of cellular rubber or plastics)	0	p/st	40 341	40 145	7 996		
31.03.12.90	Mattresses (excluding with spring interiors, of cellular rubber or plastics)	0	p/st	18 447	18 447	2 285		
31.09	Other furniture							
31.09.1	Other furniture							
31.09.11	Metal furniture n.e.c.							
31.09.11.00	Metal furniture (excluding office, medical, surgical, dental or veterinary furniture; barbers' chairs - cases and cabinets specially designed for hi-fi systems, videos or televisions)	0	kg	1 856 943	1 886 774	15 382		
31.09.12	Wooden furniture of a kind us	ed in the be	droom, in the	e dining room an	nd in the living roo	om		
31.09.12.30	Wooden bedroom furniture (excluding builders' fittings for cupboards to be built into walls, mattress supports, lamps and lighting fittings, floor standing mirrors, seats)	0+1	p/st	369 139	366 760	80 299		
31.09.12.30	Wooden bedroom furniture (excluding builders' fittings for cupboards to be built into walls, mattress supports, lamps and lighting fittings, floor standing mirrors, seats)	0	p/st	369 137	366 758	80 298		

 $^{\rm D}$  Volume sold for regular production | Volume delivered for production under contract  $^{\rm 2}$  Sold value for regular production | Value of provision paid for production under contract

**PRODCOM results, 2020** 

Code	Product and activity	Type of production	Measuring unit	Production	Sold/delivered	Production value sold / fee paid
31.09.12.30	Wooden bedroom furniture (excluding builders' fittings for cupboards to be built into walls, mattress supports, lamps	1	p/st	quantity 2	quantity 2	sold / lee paid
	and lighting fittings, floor standing mirrors, seats) Wooden furniture for the dining-room and living-room					
31.09.12.50	(excluding floor standing mirrors, seats) Wooden furniture for the	0+1	p/st	870 423	847 934	91 804
31.09.12.50	dining-room and living-room (excluding floor standing mirrors, seats)	0	p/st	870 423	847 934	91 804
31.09.12.50	Wooden furniture for the dining-room and living-room (excluding floor standing mirrors, seats)	1	p/st	0	0	C
31.09.13	Wooden furniture n.e.c.		II			
31.09.13.00	Other wooden furniture (excluding bedroom, dining-, living-room, kitchen, office, shop, medical, surgical, dental/ veterinary furniture, cases and cabinets designed for hi-fi, videos and televisions)	0+1	p/st	510 660	507 305	37 290
31.09.13.00	Other wooden furniture (excluding bedroom, dining-, living-room, kitchen, office, shop, medical, surgical, dental/ veterinary furniture, cases and cabinets designed for hi-fi, videos and televisions)	0	p/st	510 642	507 287	37 286
31.09.13.00	Other wooden furniture (excluding bedroom, dining-, living-room, kitchen, office, shop, medical, surgical, dental/ veterinary furniture, cases and cabinets designed for hi-fi, videos and televisions)	1	p/st	18	18	4
31.09.14	Furniture of plastics or other r	naterials (e.	g., cane, osie	r or bamboo)		
31.09.14.30	Furniture of plastics (excluding medical, surgical, dental or veterinary furniture - cases and cabinets specially designed for hi-fi systems, videos and televisions)	0	p/st	3 727	4 992	1 020
31.09.14.50	Furniture of materials other than metal, wood or plastic (excluding seats, cases and cabinets specially designed for hi-fi systems, videos and televisions)	0	p/st	0	0	C
32	Other manufactured goods					
32.1	Jewellery, bijouterie and relat	ad articlas				

 $^{\rm 1)}$  Volume sold for regular production | Volume delivered for production under contract  $^{\rm 2)}$  Sold value for regular production | Value of provision paid for production under contract

		Tupo of	Moscuring	Production	Sold/delivered	in 000 KM		
Code	Product and activity	Type of production	Measuring unit	quantity	quantity	sold / fee paid		
32.12	Jewellery and related articles							
32.12.1	Jewellery and related articles							
32.12.13	Articles of jewellery and parts	thereof; art	icles of golds	miths' or silvers	miths' wares and	parts thereof		
32.12.13.53	Articles of goldsmiths' or silversmiths' wares of precious metals, n.e.c.	0	kg	2	6	2 011		
32.13	Imitation jewellery and related articles							
32.13.1	Imitation jewellery and relate	d articles	II					
32.13.10	Imitation jewellery and relate	d articles						
32.13.10.00	Imitation jewellery and related articles	0+1	kg	2 320	2 320	992		
32.13.10.00	Imitation jewellery and related articles	0	kg	1 513	1 513	595		
32.13.10.00	Imitation jewellery and related articles	1	kg	807	807	397		
32.3	Sports goods							
32.30	Sports goods							
32.30.1	Sports goods							
32.30.12	Snow-ski footwear							
32.30.12.00	Snow-ski footwear	1	ра	68 152	68 152	273		
32.30.15	Other articles and equipment	for sports o	r outdoor gar	mes; swimming	pools and paddlir	ng pools		
32.30.15.90	Other articles and equipment for sport and open-air games, n.e.c.	0+1	p/st	915 957	912 547	20 884		
32.30.15.90	Other articles and equipment for sport and open-air games, n.e.c.	0	p/st	25 085	25 085	20 359		
32.30.15.90	Other articles and equipment for sport and open-air games, n.e.c.	1	p/st	890 872	887 462	525		
32.4	Games and toys		'		·			
32.40	Games and toys							
32.40.1	Dolls representing only huma	n beings; toy	ys representi	ng animals or no	on-human creatur	es; parts thereof		
32.40.11	Dolls representing only huma	n beings						
32.40.11.00	Dolls representing only human beings	1	p/st	816 380	816 380	834		
	Toys representing animals or	non-human (	creatures					
32.40.12		1						
<b>32.40.12</b> 32.40.12.00	Toys representing animals or non-human creatures	0+1	p/st	41 122 715	41 122 715	21 583		
		0+1	p/st p/st	41 122 715 40 355 988	41 122 715 40 355 988	21 583 20 800		

 $^{\rm 1)}$  Volume sold for regular production |Volume delivered for production under contract  $^{\rm 2)}$  Sold value for regular production |Value of provision paid for production under contract

**PRODCOM results, 2020** 

32.40.2       Toy trains and their accessories; other reduced-size models or construction sets and constructional toys         32.40.20       Toy trains and their accessories; other reduced-size models or construction sets and constructional toys         32.40.20.00       Toy trains and their accessories; other reduced-size models or construction sets and constructional toys         32.40.20.00       Toy trains and their accessories; other reduced-size models or constructional toys       869 975       869 975       888         32.40.32       Other toys, including toy musical instruments       972 293       972 293       972 293       10 466         32.40.32       Puzzles       0       p/st       972 293       972 293       10 466         32.40.42       Other games       0       p/st       971 315       1 324       6 665         32.40.42.30       Games operated by coins, banknote, discs or other similar articles (excluding bowling alley equipment)       0       p/st       1 315       1 324       6 665         32.50.1       Medical and dental instruments and appliances       1       p/st       49 863 650       46 472 860       9 628         32.50.13.17       Syringes, needles, catheters, cannulae and the like; ophthalmic and other instruments and appliances nucceas excluding to bulk medial, and needles for surgical, dental or veterinary surgical, dental or veterinary surgical, dental or veterinary surgical, dental or veterinar	Code	Product and activity	Type of production	Measuring unit	Production quantity	Sold/delivered quantity	Production value sold / fee paid
<b>1 ty trains and their accessories; other reduced-size models or construction sets and constructional toys</b> 32.40.2000 or for reduced-size models or construction at toys1 $p/st$ $869 975$ $869 975$ $869 975$ $888$ 32.40.2000 or constructional toys <b>32.40.32Other toys, including toy musical instruments32.40.42Articles for fulfiards, articles for funfair, table or parlour games; other games, coin- or disc-operated32.40.42Articles for fulfiards, articles for funfair, table or parlour games; other games, coin- or disc-operated32.40.42Articles for funfair, table or parlour games; other games, coin- or disc-operated32.40.42Articles for funfair, table or parlour games; other games, coin- or disc-operated32.40.42Articles for billiards, articles for funfair, table or parlour games; other games, coin- or disc-operated32.40.42Medical and dental instruments and supplies32.50.11Medical and dental instruments and suppliances32.50.11Medical, surgical and dental instruments and appliances32.50.11Medical, surgical dental or vetrinary</b> sciences (excluding tubular and the like used in medical, surgical, dental or vetrinary sciences (excluding tubular math needles, catheters, cannulae and the like; ophthalmic and other instruments and appliances <b>32.50.13Medical surginent</b>							

Code	Product and activity	Type of	Measuring	Production	Sold/delivered	Production value
Coue		production	unit	quantity	quantity	sold / fee paid
	Medical, surgical or veterinary					
32.50.30.50	furniture, and parts thereof (excluding tables and seats	0	p/st	1 886	1 886	539
	specialised for X-ray purposes)					
32.9	Manufactured goods n.e.c.					
32.99	Other manufactured goods n.	e.c.				
32.99.1	Safety headgear; pens and pe pads	ncils, boards	, date, sealir	ng or numbering	stamps; typewrit	er ribbons, ink-
32.99.11	Safety headgear and other sat	ety product	S			
	Protective gloves, mittens and					
32.99.11.30	mitts for all trades, of leather or	0	ра	403 406	444 818	1 146
	composition leather					
	Filtering facepieces (FFP)					
	according to EN149 and					
32.99.11.70	other masks conforming to a	0	p/st	0	0	0
	similar standard for masks as	_	<b>1</b>			
	respiratory protective devices					
	to protect against particles					
	Protective face masks (excl. filtering facepieces FFP					
	according to EN149, and					
32.99.11.79	other masks conforming to a	0+1	p/st	17 744 956	17 701 553	14 662
020000000	similar standard for masks as		6,50			
	respiratory protective devices					
	to protect against particles)					
	Protective face masks (excl.					
	filtering facepieces FFP					
	according to EN149, and					
32.99.11.79	other masks conforming to a	0	p/st	14 118 833	14 075 430	10 439
	similar standard for masks as					
	respiratory protective devices to protect against particles)					
	Protective face masks (excl. filtering facepieces FFP					
	according to EN149, and					
32.99.11.79	other masks conforming to a	1	p/st	3 626 123	3 626 123	4 224
	similar standard for masks as					
	respiratory protective devices					
	to protect against particles)					
32.99.16	Slates and boards; date, sealir	ig or numbe	ring stamps	and the like; typ	ewriter or similar	ribbons; ink-pads
32.99.16.30	Hand-operated date, sealing or numbering stamps, and the like	0	p/st	3 719	3 718	110
32.99.2	Umbrellas; walking-sticks; but		n-moulds: fa:	steners: parts th	ereof	
32.99.21	Umbrellas and sun umbrellas;					
JZ.77.2		waiking-stic	.הז, זכמו-זנוכ	ns and the like		
	Umbrellas, sun umbrellas,					
32.99.21.30	walking-stick umbrellas, garden umbrellas and similar umbrellas		p/st	66 573	66 573	25 517
	(excluding umbrella cases)		-			
22.00.22		<b>.</b>		4h <b>f</b> - h 44		
32.99.23	Press-fasteners, snap-fastener	s, press-stud	is and parts	mereor; buttons	s, silve fasteners	
22.00.22.00	Press-fasteners, snap-fasteners,	_	ι.	22.015	20.020	004
32.99.23.00	press-studs and parts thereof; buttons; slide fasteners	0	kg	33 815	30 820	801
	DUITORS' SUGA TASTANAIS	1				

 $^{\rm D}$  Volume sold for regular production | Volume delivered for production under contract  $^{\rm 2}$  Sold value for regular production | Value of provision paid for production under contract

**PRODCOM results, 2020** 

Code	Product and activity	Type of	Measuring	Production	Sold/delivered	Production value			
32.99.5	Other articles n.e.c.	production	unit	quantity	quantity	sold / fee paid			
<b>32.99.54</b> 32.99.54.00	Candles, tapers and the like Candles, tapers and the like (including night lights fitted with a float) (excluding anti-asthmatic candles, wax matches or vestas, sulphur- treated bands, wicks and candles)	0	kg	155 141	163 984	629			
32.99.59	Other miscellaneous articles n.e.c.								
32.99.59.90	Wooden coffins	0	p/st	8 950	9 385	3 752			
33	Repair and installation service	es of machin	ery and equi	pment					
33.1	Repair services of fabricated r	netal produc	cts, machinei	ry and equipmer	nt				
33.11	Repair services of fabricated r	netal produc	cts						
33.11.1	Repair and maintenance servi	ces of fabric	ated metal p	roducts					
33.11.13	Repair and maintenance servi	ices of steam	generators,	except central h	eating hot water	boilers			
33.11.13.00	Repair and maintenance services of steam generators (excluding central heating hot water boilers) and of systems of metal pipes in industrial plants	0+1	ef. hrs	788 758	788 758	15 609			
33.11.13.00	Repair and maintenance services of steam generators (excluding central heating hot water boilers) and of systems of metal pipes in industrial plants	0	ef. hrs	147 436	147 436	1 430			
33.11.13.00	Repair and maintenance services of steam generators (excluding central heating hot water boilers) and of systems of metal pipes in industrial plants	1	ef. hrs	641 322	641 322	14 17:			
33.11.19	Repair and maintenance servi	ces of other	fabricated m	etal products					
33.11.19.00	Repair and maintenance of non-domestic central heating boilers	0+1	ef. hrs	50 786	50 786	371			
33.11.19.00	Repair and maintenance of non-domestic central heating boilers	0	ef. hrs	2 922	2 922	73			
33.11.19.00	Repair and maintenance of non-domestic central heating boilers	1	ef. hrs	47 864	47 864	298			
33.12	Repair services of machinery								
33.12.1	Repair and maintenance servi	ces of gener	al-purpose n	nachinery					
33.12.11	Repair and maintenance servi	ces of engin	es and turbir	nes, except aircra	aft, vehicle and cy	cle engines			
33.12.11.00	Repair and maintenance of engines and turbines (excluding aircraft, vehicle and cycle engines)	0	ef. hrs	81 485	81 485	3 104			

	Product and activity	Type of production	Measuring unit	Production quantity	Sold/delivered quantity	Production value sold / fee paid
33.12.12	Repair and maintenance servi	-				
33.12.12.10	Repair and maintenance of pumps and compressors	0+1	ef. hrs	45 016	45 016	2 105
33.12.12.10	Repair and maintenance of pumps and compressors	0	ef. hrs	13 489	13 489	155
33.12.12.10	Repair and maintenance of pumps and compressors	1	ef. hrs	31 527	31 527	1 950
33.12.12.20	Repair and maintenance of taps and valves	0	ef. hrs	7 285	7 285	190
33.12.14	Repair and maintenance servi	ces of ovens,	furnaces an	d furnace burne	rs	
33.12.14.00	Repair and maintenance of furnaces and furnace burners	1	ef. hrs	120 696	120 696	1 602
33.12.15	Repair and maintenance servi	ces of lifting	and handlin	g equipment		
33.12.15.00	Repair and maintenance of lifting and handling equipment	0+1	ef. hrs	84 131	76 701	2 236
33.12.15.00	Repair and maintenance of lifting and handling equipment	0	ef. hrs	37 909	30 479	797
33.12.15.00	Repair and maintenance of lifting and handling equipment	1	ef. hrs	46 222	46 222	1 439
33.12.18	Repair and maintenance servi	ces of non-de	omestic cool	ing and ventilati	ion equipment	
33.12.18.00	Repair and maintenance of non-domestic cooling and ventilation equipment	0	ef. hrs	44 750	44 750	1 135
33.12.19	Repair and maintenance servi	ces of other g	general-purp	oose machinery i	n.e.c.	
33.12.19.90	Repair and maintenance of other general purpose machinery n.e.c.	0	ef. hrs	46 458	46 458	1 384
33.12.2	Repair and maintenance servi	ces of specia	l-purpose m	achinery		
33.12.22	Repair and maintenance servi	ces of metal	forming mad	hinery and macl	hine tools	
33.12.22.00	Repair and maintenance services of metalworking machine tools	0	ef. hrs	8 670	8 670	479
33.12.23	Repair and maintenance servi	ces of machi	nery for met	allurgy		
33.12.23.00	Repair and maintenance of machinery for metallurgy	0+1	ef. hrs	8 921	8 921	204
33.12.23.00	Repair and maintenance of machinery for metallurgy	0	ef. hrs	3 853	3 853	173
33.12.23.00	Repair and maintenance of machinery for metallurgy	1	ef. hrs	5 068	5 068	31
33.12.24	Repair and maintenance servi	ces of machi	nery for min	ing, quarrying a	nd construction	
33.12.24.00	Repair and maintenance of machinery for mining, quarrying and construction	0+1	ef. hrs	519 715	519 715	6 171
33.12.24.00	Repair and maintenance of machinery for mining, quarrying and construction	0	ef. hrs	517 766	517 766	6 138
33.12.24.00	Repair and maintenance of machinery for mining,	1	ef. hrs	1 949	1 949	33

Repair and maintenance services of machinery for food, beverage and tobacco processing 33.12.25

 $^{\rm 0}$  Volume sold for regular production | Volume delivered for production under contract  $^{\rm 2}$  Sold value for regular production | Value of provision paid for production under contract

**PRODCOM results, 2020** 

Code	Product and activity	Type of production	Measuring unit	Production quantity	Sold/delivered quantity	Production value sold / fee paid
33.12.25.00	Repair and maintenance of machinery for food, beverage and tobacco processing	0	ef. hrs	85 483	85 483	2 048
33.12.29	Repair and maintenance servi	ces of other	special-purp	ose machinery		
	Repair and maintenance service					
33.12.29.10	of machine tools for working wood, cork, stone, hard rubber and similar hard materials	0	ef. hrs	217	217	5
33.12.29.90	Repair and maintenance of other special-purpose machinery n.e.c.	0+1	ef. hrs	8 241	8 241	342
33.12.29.90	Repair and maintenance of other special-purpose machinery n.e.c.	0	ef. hrs	1 426	1 426	136
33.12.29.90	Repair and maintenance of other special-purpose machinery n.e.c.	1	ef. hrs	6 815	6 815	206
33.13	Repair services of electronic a	nd optical e	quipment			
33.13.1	Repair and maintenance servi	ces of electr	onic and opti	cal equipment		
33.13.11	Repair and maintenance servi	ces of instru	ments and a	opliances for me	asuring, testing a	and navigation
33.13.11.10	Repair and maintenance of instruments and apparatus for measuring, checking, testing, navigating and other purposes (excluding industrial process control equipment)	0	ef. hrs	17 668	17 668	353
33.13.19	Repair and maintenance servi	ces of other	professional	electronic equi	oment	
33.13.19.00	Repair and maintenance services of other professional electronic equipment	0	ef. hrs	31 248	31 248	1 340
33.14	Repair services of electrical eq	uipment				
33.14.1	Repair and maintenance servi	ces of electr	ical equipme	nt		
33.14.11	Repair and maintenance of ele control apparatus	ectric motors	s, generators	, transformers a	nd electricity dist	ribution and
33.14.11.20	Repair and maintenance of electric motors, generators and transformers	0	ef. hrs	284 717	284 717	7 138
33.14.11.50	Repair and maintenance of electricity distribution and control apparatus	0	ef. hrs	63 918	63 918	981
33.14.19	Repair and maintenance servi	ces of other	professional	electrical equip	ment	
33.14.19.00	Repair and maintenance of electrical equipment (excluding electricity distribution and control apparatus, motors, generators and transformers, television and radio transmitters)	0	ef. hrs	42 021	42 021	1 150
33.16	Repair and maintenance servi	cos of aircra	ft and snaced	raft		

**PRODCOM results, 2020** 

Code	Product and activity	Type of production	Measuring unit	Production quantity	Sold/delivered quantity	Production value sold / fee paid
33.16.10	Repair and maintenance servi	•			quantity	solu / lee palu
33.16.10.00	Repair and maintenance of civil aircraft and aircraft engines	0	ef. hrs	19 064	19 064	2 751
33.17	Repair and maintenance servi	ces of other t	transport eq	uipment		
33.17.1	Repair and maintenance servi					
33.17.11	Repair and maintenance servi			-	ock	
33.17.11.00	Repair and maintenance of railway and tramway locomotives and rolling-stock and of mechanical (and electro- mechanical) signalling, safety or traffic control equipment	0	ef. hrs	356 998	356 998	5 371
33.2	Installation services of industr	ial machineı	y and equip	ment		
33.20	Installation services of indust	rial machinei	y and equip	ment		
33.20.1	Installation services of fabrica	ted metal pr	oducts, exce	pt machinery an	d equipment	
33.20.11	Installation services of steam services for metal pipe system			al heating hot wa	ter boilers, inclue	ding installation
33.20.11.00	Installation services of steam generators (excluding central heating hot water boilers), including installation services for metal pipe systems in industrial plants Installation services of steam	0+1	ef. hrs	150 933	150 933	2 826
33.20.11.00	generators (excluding central heating hot water boilers), including installation services for metal pipe systems in industrial plants	0	ef. hrs	108 202	108 202	2 560
33.20.11.00	Installation services of steam generators (excluding central heating hot water boilers), including installation services for metal pipe systems in industrial plants	1	ef. hrs	42 731	42 731	266
33.20.2	Installation services of genera	l-purpose m	achinery			
33.20.29	Installation services of other g	eneral-purp	ose machine	ry n.e.c.		
33.20.29.30	Installation of furnaces and furnace burners	0	ef. hrs	14 880	14 880	670
33.20.3	Installation services of special	-purpose ma	chinery			
33.20.31	Installation services of industr	rial machine	y and equip	ment for agricult	ture	
33.20.31.00	Installation of agricultural and forestry machinery	0	ef. hrs	8 808	8 808	44
33.20.33	Installation services of industr	ial machinei	ry and equip	ment for metallu	irgy	
33.20.33.00	Installation of machinery for metallurgy	0	ef. hrs	318 802	318 802	9 549
33.20.35	Installation services of industr	ial machine	v and equip	ment for food, b	everages and tob	acco processing

Type of production: 0 - Regular production | 1 - Production under contract

**PRODCOM results, 2020** 

Code	Due due tour locativit	Type of	Measuring	Production	Sold/delivered	<b>Production value</b>			
Code	Product and activity	production		quantity	quantity	sold / fee paid			
33.20.35.00	Installation of machinery for food, beverage and tobacco processing	0	ef. hrs	2 160	2 160	43			
33.20.39	Installation services of other s	pecial-purp	ose machine	ry		-			
33.20.39.00	Installation of other special- purpose machinery n.e.c.	0	ef. hrs	53 083	22 256	596			
33.20.4	Installation services of electro	Installation services of electronic and optical equipment							
33.20.42	Installation services of professional electronic equipment								
33.20.42.00	Installation services of professional electronic equipment	0	ef. hrs	143 512	143 512	24 122			
33.20.5	Installation services of electric	al equipme	nt						
33.20.50	Installation services of electric	al equipme	nt						
33.20.50.50	Installation of electricity distribution and control apparatus	0	ef. hrs	37 441	37 441	1 126			
33.20.50.90	Installation of other electrical equipment, excluding electrical signalling equipment for motorways, roads	0+1	ef. hrs	201 063	201 063	2 696			
33.20.50.90	Installation of other electrical equipment, excluding electrical signalling equipment for motorways, roads	0	ef. hrs	44 279	44 279	1 311			
33.20.50.90	Installation of other electrical equipment, excluding electrical signalling equipment for motorways, roads	1	ef. hrs	156 784	156 784	1 385			
33.20.6	Installation services of indust	rial process o	control equip	oment					
33.20.60	Installation services of indust	rial process o	control equip	ment					
33.20.60.00	Design and assembly of industrial process control equipment and automated production plants	0	ef. hrs	71 448	71 448	13 775			
D	ELECTRICITY, GAS, STEAM ANI	D AIR CONDI	TIONING						
35	Electricity, gas, steam and air	conditioning	3						
35.1	Electricity, transmission and d	istribution s	ervices						
35.11	Electricity								
35.11.1	Electricity								
	-								
35.11.10	Electricity								
35.11.10.20	Electricity, from thermoelectric plants	0	MWh	206 010	15 378	1 920			
35.11.10.30	Electricity, from thermal power plants Electricity, from hydroelectric	0	MWh	11 471 778	10 482 729	932 852			
35.11.10.72	power plants	0	MWh	4 584 334	4 573 541	224 054			
35.11.10.75	Electricity from solar sources (produced by photovoltaic cells, connected to grid)	0	MWh	9 641	9 633	1 509			

 $^{\rm 1)}$  Volume sold for regular production | Volume delivered for production under contract  $^{\rm 2)}$  Sold value for regular production | Value of provision paid for production under contract

**PRODCOM results, 2020** 

ontinued						in 000 KN			
Code	Product and activity	Type of production	Measuring unit	Production quantity	Sold/delivered quantity	Production value sold / fee paid			
35.12	Transmission services of elect	ricity							
35.12.1	Transmission services of elect	ricity							
35.12.10	Transmission services of elect	ricity							
35.12.10.00	Transmission services of electricity	0	MWh	10 382 423	10 382 423	60 010			
35.13	Distribution services of electr	icity							
35.13.1	Distribution services of electr	icity							
35.13.10	Distribution services of electricity								
35.13.10.00	Distribution services of electricity	0+1	MWh	7 942 122	7 942 122	1 150 116			
35.13.10.00	Distribution services of electricity	0	MWh	7 669 390	7 669 390	1 113 594			
35.13.10.00	Distribution services of electricity	1	MWh	272 732	272 732	36 522			
35.14	ade services of electricity								
35.14.1	Trade services of electricity	rade services of electricity							
35.14.10	Trade services of electricity								
35.14.10.00	Trade services of electricity	0	MWh	3 520 252	3 520 252	352 943			
35.2	Manufactured gas; distributio	on services of	gaseous fue	els through main	S				
35.22	Distribution services of gaseo	ous fuels thro	ugh mains						
35.22.1	Distribution services of gaseo	ous fuels thro	ugh mains						
35.22.10	Distribution services of gaseo	us fuels thro	ugh mains						
35.22.10.10	Distribution services of gaseous fuels through the distribution network	0	1000 m <sup>3</sup>	147 661	147 661	101 436			
35.23	Trade services of gas through	mains							
35.23.1	Trade services of gas through	mains							
35.23.10	Trade services of gas through	mains							
35.23.10.10	Trade services of gaseous fuels through the distribution network	0	1000 m <sup>3</sup>	857	857	824			
35.3	Steam and air conditioning su	ipply service	S						
35.30	Steam and air conditioning su	pply service	s						
35.30.1	Steam and hot water; steam a	nd hot water	supply serv	ices					
35.30.11	Steam and hot water								
35.30.11.10	Steam production	0	LT	32 291	1 503	14 076			
35.30.11.20	Warm and hot water production	0+1	LΤ	3 285	3 285	10 085			
35.30.11.20	Warm and hot water production	0	LΤ	1 357	1 357	10 033			

 $^{\rm 0}$  Volume sold for regular production | Volume delivered for production under contract  $^{\rm 2}$  Sold value for regular production | Value of provision paid for production under contract

**PRODCOM results, 2020** 

Code	Product and activity	Type of production	Measuring unit	Production	Sold/delivered	Production value
35.30.11.20	Warm and hot water production	1	TJ	quantity 1 928	quantity 1 928	sold / fee paid 52
35.30.12	Steam and hot water supply s	ervices throu	ugh mains			
35.30.12.90	Distribution services of steam and warm and hot water through the distribution network	0	LΤ	1 796	1 796	39 231
E	WATER SUPPLY; SEWERAGE, W	ASTE MANA	GEMENT AN	D REMEDIATION	SERVICES	
36	Natural water; water treatme	nt and supply	y services			
36.0	Natural water; water treatme	nt and supply	y services			
36.00	Natural water; water treatme	nt and supply	y services			
36.00.2	Treatment and distribution se	ervices of wa	ter through n	nains		
36.00.20	Treatment and distribution se	rvices of wa	ter through n	nains		
36.00.20.00	Purification and distribution services for water distribution network	0+1	1000 m <sup>3</sup>	232 804	169 494	186 550
36.00.20.00	Purification and distribution services for water distribution network	0	1000 m <sup>3</sup>	230 461	167 151	182 731
36.00.20.00	Purification and distribution services for water distribution network	1	1000 m <sup>3</sup>	2 343	2 343	3 819
38	Waste collection, treatment a	nd disposal s	ervices; mat	erials recovery s	ervices	
38.3	Materials recovery services; se	econdary rav	v materials			
38.31	Dismantling services of wreck	s				
38.31.1	Dismantling services of wreck	S				
38.31.12	Dismantling services of used a	automobiles	, computers,	televisions and	other equipment	
38.31.12.01	Services of collecting, sorting and dismantling of scrap metal from iron and non-alloy steel	0+1	kg	122 936 910	122 132 754	55 638
38.31.12.01	Services of collecting, sorting and dismantling of scrap metal from iron and non-alloy steel	0	kg	121 819 910	121 087 754	54 786
38.31.12.01	Services of collecting, sorting and dismantling of scrap metal from iron and non-alloy steel	1	kg	1 117 000	1 045 000	852
38.31.12.02	Services of collecting, sorting and dismantling of scrap metal from the alloy steel	0+1	kg	887 230	908 306	2 111
38.31.12.02	Services of collecting, sorting and dismantling of scrap metal from the alloy steel	0	kg	810 230	835 306	1 754
38.31.12.02	Services of collecting, sorting and dismantling of scrap metal from the alloy steel	1	kg	77 000	73 000	357
38.31.12.03	Services of collecting, sorting and dismantling of scrap metal	0+1	kg	2 502 590	2 576 845	23 099

continued						in 000 KM
Code	Product and activity	Type of production	Measuring unit	Production quantity	Sold/delivered quantity	Production value sold / fee paid
38.31.12.03	Services of collecting, sorting and dismantling of scrap metal from copper and copper alloys	0	kg	2 002 170	2 091 385	18 664
38.31.12.03	Services of collecting, sorting and dismantling of scrap metal from copper and copper alloys	1	kg	500 420	485 460	4 435
38.31.12.04	Services of collecting, sorting and dismantling of scrap metal from aluminum and aluminum alloys	0+1	kg	3 469 335	3 747 956	6 531
38.31.12.04	Services of collecting, sorting and dismantling of scrap metal from aluminum and aluminum alloys	0	kg	2 724 126	2 934 747	5 140
38.31.12.04	Services of collecting, sorting and dismantling of scrap metal from aluminum and aluminum alloys	1	kg	745 209	813 209	1 391
38.31.12.05	Services of collecting, sorting and dismantling of scrap metal from lead and lead alloys	0+1	kg	1 778 905	1 880 800	2 869
38.31.12.05	Services of collecting, sorting and dismantling of scrap metal from lead and lead alloys	0	kg	1 683 905	1 791 800	2 644
38.31.12.05	Services of collecting, sorting and dismantling of scrap metal from lead and lead alloys	1	kg	95 000	89 000	225
38.31.12.06	Services of collecting, sorting and dismantling of scrap metal from zinc and zinc alloys	0+1	kg	378 293	387 354	889
38.31.12.06	Services of collecting, sorting and dismantling of scrap metal from zinc and zinc alloys	0	kg	127 882	137 962	350
38.31.12.06	Services of collecting, sorting and dismantling of scrap metal from zinc and zinc alloys	1	kg	250 411	249 392	539
38.31.12.07	Services of collecting, sorting and dismantling of scrap metal from silver, gold, platinum and their alloys	0	kg	565	558	847
38.31.12.08	Services of collecting, sorting and dismantling of scrap metal from other metal waste and scrap	0+1	kg	1 208 808	1 297 837	4 860
38.31.12.08	Services of collecting, sorting and dismantling of scrap metal from other metal waste and scrap	0	kg	1 174 670	1 263 485	4 838
38.31.12.08	Services of collecting, sorting and dismantling of scrap metal from other metal waste and scrap	1	kg	34 138	34 352	22
38.31.12.09	Services of collection and sorting of waste paper	0+1	kg	10 041 521	10 055 721	1 943
38.31.12.09	Services of collection and sorting of waste paper	0	kg	7 081 521	7 095 721	1 162

 $^{\rm D}$  Volume sold for regular production | Volume delivered for production under contract  $^{\rm 2}$  Sold value for regular production | Value of provision paid for production under contract

#### INDUSTRIAL PRODUCTION IN BOSNIA AND HERZEGOVINA **PRODCOM results, 2020**

continued

continued		<b>-</b>	RA	Due la st		Due du sti		
Code	Product and activity	Type of production	Measuring unit	Production quantity	Sold/delivered quantity	Production value sold / fee paid		
38.31.12.09	Services of collection and sorting of waste paper	1	kg	2 960 000	2 960 000	781		
38.31.12.10	Services of collecting, sorting and dismantling of textile scrap	0	kg	0	0	0		
38.31.12.11	Services of collecting, sorting and dismantling of rubber scrap	0	kg	820	820	1		
38.31.12.12	Services of collecting, sorting and dismantling of plastic scrap	0+1	kg	2 106 247	2 116 790	661		
38.31.12.12	Services of collecting, sorting and dismantling of plastic scrap	0	kg	1 454 237	1 464 780	496		
38.31.12.12	Services of collecting, sorting and dismantling of plastic scrap	1	kg	652 010	652 010	165		
38.31.12.13	Services of collecting and sorting waste - oil and lubricants	0+1	kg	33 000	33 000	6		
38.31.12.13	Services of collecting and sorting waste - oil and lubricants	0	kg	24 000	24 000	3		
38.31.12.13	Services of collecting and sorting waste - oil and lubricants	1	kg	9 000	9 000	3		
38.31.12.15	Services of collecting, sorting and dismantling of other non- metall waste of glass	1	kg	90 000	90 000	5		
38.31.12.18	Services of collecting, sorting and dismantling of other non- metall waste and scrap, excl. city waste	0+1	kg	12 049 000	12 049 000	1 726		
38.31.12.18	Services of collecting, sorting and dismantling of other non- metall waste and scrap, excl. city waste	0	kg	6 344 000	6 344 000	659		
38.31.12.18	Services of collecting, sorting and dismantling of other non- metall waste and scrap, excl. city waste	1	kg	5 705 000	5 705 000	1 067		
38.32	Sorted materials recovery services; secondary raw materials							
38.32.1	Sorted materials recovery serv	vices						
38.32.11	Sorted metal materials recove	ry services						
38.32.11.01	Services of recycling and recovery of sorted waste of iron or non-alloy steel	0+1	kg	37 543 654	35 812 417	12 717		
38.32.11.01	Services of recycling and recovery of sorted waste of iron or non-alloy steel	0	kg	22 808 807	21 448 030	7 842		
38.32.11.01	Services of recycling and recovery of sorted waste of iron or non-alloy steel	1	kg	14 734 847	14 364 387	4 875		
38.32.11.02	Services of recycling and recovery of sorted waste of alloy steel	0+1	kg	26 089 396	26 902 048	9 835		
38.32.11.02	Services of recycling and recovery of sorted waste of alloy steel	0	kg	11 341 396	11 393 048	5 444		

 $^{\rm 1)}$  Volume sold for regular production | Volume delivered for production under contract  $^{\rm 2)}$  Sold value for regular production | Value of provision paid for production under contract

Type of production: 0 - Regular production | 1 - Production under contract

156 Agency for Statistics of Bosnia and Herzegovina

Code	Product and activity	Type of	Measuring	Production	Sold/delivered	Production value
	Services of recycling and	production		quantity	quantity	sold / fee paid
38.32.11.02	recovery of sorted waste of alloy steel	1	kg	14 748 000	15 509 000	4 391
38.32.11.03	Services of recycling and recovery of sorted waste of copper and copper alloys	0+1	kg	762 178	738 500	5 745
38.32.11.03	Services of recycling and recovery of sorted waste of copper and copper alloys	0	kg	680 765	621 878	5 229
38.32.11.03	Services of recycling and recovery of sorted waste of copper and copper alloys	1	kg	81 413	116 622	516
38.32.11.04	Services of recycling and recovery of sorted waste of aluminum and aluminum alloys	0+1	kg	1 911 976	1 650 035	3 003
38.32.11.04	Services of recycling and recovery of sorted waste of aluminum and aluminum alloys	0	kg	1 701 472	1 437 325	2 759
38.32.11.04	Services of recycling and recovery of sorted waste of aluminum and aluminum alloys	1	kg	210 504	212 710	244
38.32.11.05	Services of recycling and recovery of sorted waste of lead and lead alloys	0+1	kg	1 169 553	1 516 230	2 638
38.32.11.05	Services of recycling and recovery of sorted waste of lead and lead alloys	0	kg	1 117 830	1 470 539	2 585
38.32.11.05	Services of recycling and recovery of sorted waste of lead and lead alloys	1	kg	51 723	45 691	53
38.32.11.06	Services of recycling and recovery of sorted waste of zinc and zinc alloys	0	kg	11 555	3 500	9
38.32.11.07	Services of recycling and recovery of sorted waste of silver, gold, platinum and their alloys	0	kg	6	6	673
38.32.11.08	Services of recycling and recovery of sorted waste of metal from other metal waste and scrap	0	kg	4 835 317	5 102 410	6 621
38.32.12	Sorted non-metal materials re	covery servi	ices			
38.32.12.01	Services of recycling and recovery of sorted non-metal waste of paper	0	kg	22 763 573	22 820 775	4 435
38.32.12.03	Services of recycling and recovery of sorted non-metal waste of rubber scrap	0	kg	465 023	465 023	4 548
38.32.12.04	Services of recycling and recovery of sorted non-metal waste of plastic scrap	0	kg	3 807 231	3 677 841	1 503
38.32.12.06	Services of recycling and recovery of sorted non-metal waste, of chemical origin	0	kg	33 780	33 780	61

 $^{\rm 0}$  Volume sold for regular production | Volume delivered for production under contract  $^{\rm 2}$  Sold value for regular production | Value of provision paid for production under contract

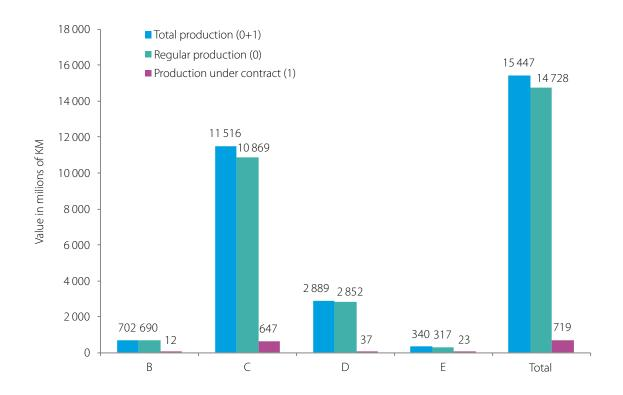
Code	Product and activity	Type of production	Measuring unit	Production quantity	Sold/delivered quantity	Production value sold / fee paid
38.32.12.07	Services of recycling and recovery of sorted non-metal waste, of glass	0	kg	649 000	720 000	48
38.32.12.10	Services of collecting, sorting and dismantling of other non- metall secondary raw materials, of other waste and scrap, excl. of chemical origin	0	kg	3 688 100	3 688 100	921

Dreduction true	Region		<b>T</b> ( )			
Production type		В	с	D	E	Total
	BIH	689 983	10 868 971	2 852 482	316 752	14 728 188
Regular production (0)	FBIH	498 771	7 091 955	1 566 563	207 530	9 364 819
Value of sale	RS	191 172	3 379 105	1 285 919	109 222	4 965 418
	BDBIH	40	397 911	0	0	397 951
	BIH	12 270	646 655	36 574	23 740	719 239
Production under	FBIH	5 390	416 205	52	23 740	445 387
contract (1) Value of provision	RS	6 880	217 042	0	0	223 922
	BDBIH	0	13 408	36 522	0	49 930
	BIH	702 253	11 515 626	2 889 056	340 492	15 447 427
Total production (0+1) Value of sale and value	FBIH	504 161	7 508 160	1 566 615	231 270	9 810 206
of provision	RS	198 052	3 596 147	1 285 919	109 222	5 189 340
	BDBIH	40	411 319	36 522	0	447 881

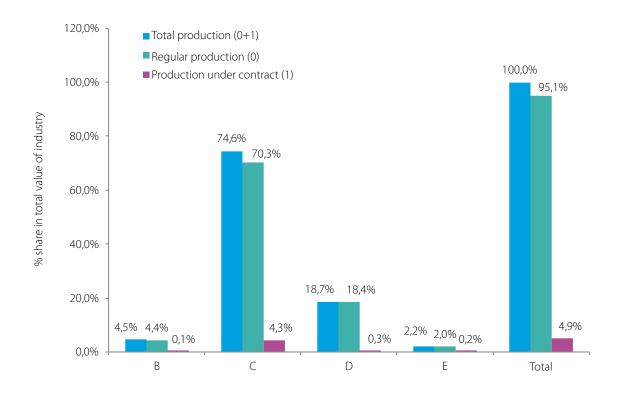
# Table 2. Value of sold / deliveries of industrial products in 2020 by type of production, sections of activities and entities (in '000 KM)

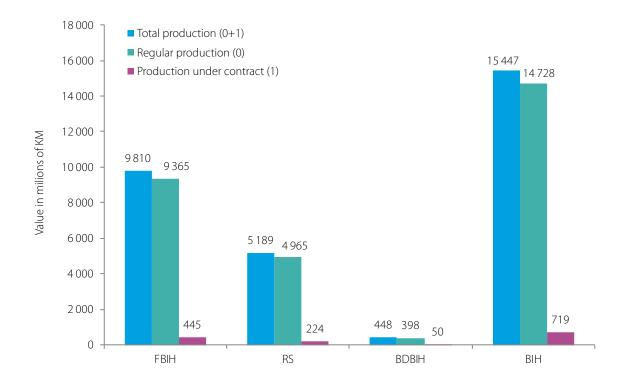


Graph 1. Value of industrial products sold/delivered in 2020, by production type and sections of activities



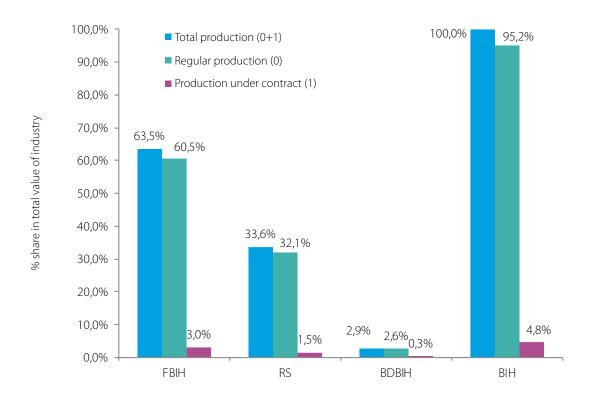
# Graph 2. Structure of value of industrial products sold/delivered in 2020, by production type and sections of activities





#### Graph 3. Value of industrial products sold/delivered in 2020, by production type and entity

#### Graph 4. Structure of value of industrial products sold/delivered in 2020, by production type and entity



www.bhas.gov.ba